Fees and charges – revenue policy 2022/23

Council will charge a range of fees in 2022/23, as detailed within the Schedule of Fees and Charges section of this plan.

The legislative basis for these fees may be found in Section 608 of the *Local Government Act* 1993, which provides that council may charge and recover an approved fee for any service it provides, including the following:

- supplying a service, product or commodity
- giving information
- providing a service in connection with the exercise of Council's regulatory functions, including receiving an application for approval, granting an approval, making an inspection and issuing a certificate; and
- allowing admission to any building or enclosure.

Under the principle of "user pays", fees are introduced to offset the cost of service provision, or in the case of commercial activities, to realise a reasonable rate of return on assets employed by Council, in order to support the provision of services and to alleviate the burden that would otherwise be unfairly placed upon ratepayers.

Council has given due consideration to the following factors in determining the appropriate price for each fee:

- the cost of providing the service
- whether the goods or service are supplied under a commercial basis
- the importance of the service to the community
- the capacity of the user to pay
- the impact of the activity on public amenity
- competitive market prices; and
- prices dictated by legislation.

Council discloses its pricing policy by showing a pricing code against each individual fee within the Schedule of Fees and Charges, as:

Market – council provides a good or service in a competitive environment

Full cost – council intends to fully recover the direct and indirect cost of provision, plus any community cost

Partial cost – council intends to partially recover the costs of provision

Legislative – prices are dictated by legislation

Zero – council absorbs the full cost of delivery

Security deposit – refundable deposit against possible damage to council property.

All fees are quoted in "GST Inclusive" terms, as this is the relevant price to the customer. However it should be recognised that, within the Schedule of Fees and Charges, there are many fees that do not attract GST. These fees have either been specifically exempted by the GST legislation or

have been included within the Division 81 determination as the Australian government has deemed that the customer does not actually receive a taxable supply in consideration for the fee. The latter excludes many fees for regulatory services that are not provided within a competitive environment, and other forms of information that are provided on a non-commercial basis.

In accordance with the Office of Local Government's guidelines on competitive neutrality, council has identified its Category 1 business (those with a turnover exceeding \$2 million) as parking stations. This business sets prices in line with market conditions and its results are disclosed, including tax equivalent payments and return on capital, in council's Annual Report.

Waiving, discounting or reducing fees

Section 610E of the *Local Government Act 1993* allows council to waive payment of or reduce a fee in a particular case, if it is satisfied that the case falls within a category of hardship or any other category that council has determined it may consider in waiving payment, or reducing a fee.

Council has determined the following categories:

Hardship – where there is evidence that the payment of the fee or charge will impose unreasonable financial hardship on the applicant(s), given their particular circumstances

Charity – where the applicant is a registered charity and the fee is for a service that will enable the provision of charitable services to the City of Sydney community

Not for profit – where the following conditions all apply:

- the applicant is an organisation that holds "not for profit" status; and
- the fee is for a service that will enable the achievement of the applicant's objectives and betterment for the City of Sydney community; and
- the payment of standard fees or charges would cause financial hardship for the applicant.

Commercial – where Council, or its contractor, operates a service and reduction of the fee is required to compete in the market

Non-provision of service – where Council is unable to provide a service or venue that has been previously agreed upon and an appropriate discount, fee waiver, refund or substitution is required as compensation

Filming related activities – when a production is completed within the local government area, if undertaken by an educational institution for a non-commercial purpose, or by a registered charity or not-for-profit organisation and where the primary purpose is for improvement/benefit to the City of Sydney community, or where the production's primary purpose is to highlight the City as a tourist destination

Aquatic, leisure and recreation centre special events – where Council, or its contractor, operates an aquatic, leisure or recreation centre and a reduction of fees is offered for community events, open days or other special or promotional events

Covid-19 recovery – in response to the Covid-19 pandemic as it evolves, where it is considered appropriate to facilitate recovery or revitalisation activities related to the Covid-19 pandemic.

Venue hire, and insurance fees will be waived upon application under this category for community hire of community spaces, where a group resides in or provides services largely to communities in the City of Sydney. This includes incorporated associations and unincorporated associations whose membership base and purpose is within the City of Sydney Local Government Area. Government agencies, political parties, and groups who do not reflect the Inclusion and Equity principles in the City of Sydney's Community Strategic Plan and other City of Sydney plans such as our Reconciliation Action Plan and Inclusion (Disability) Plan are ineligible for this fee waiver.

World Pride 2023 associated events – where an event or function is officially associated with World Pride 2023 and upon demonstration of community benefit

Grants and sponsorships – where fee waiver or reduction form part of the financial assistance under an approved grant or sponsorship made under the Grants and Sponsorship Policy and in accordance with the terms of any agreement executed in accordance with that policy.

The following principles will be considered when applying any reduction or waiver of a fee or charge:

- compliance with statutory requirements
- fairness and consistency
- integrity
- equity and transparency
- commercial imperatives.

Some fees or services are prescribed by legislation or are regulatory in nature and a fee waiver or reduction is not available in connection with those fees

Council will directly, or through delegated authority, assess and make determinations on requests for reduction or waiver of fees in accordance with these principles.

Council resolved to waive the rental fee for footways for 2022/23, which are shown as a zero fee in the schedule of fees and charges attached to the Revenue Policy. The City anticipates reintroducing these fees in future years. Had these fees not been waived, the fees that would have applied are summarised in the tables below.

Rental and other fees for use of footway areas (outdoor dining)

Description	Pricing code	Unit of measure	\$ fee	GST
Zone 1 – Circular Quay, City Centre	market	per m2/annum	700.00	0%
Zone 1A – Darlinghurst; Woolloomooloo; South Sydney (East)	market	per m2/annum	340.00	0%
Zone 2 – Pyrmont; Ultimo; Chippendale; King Street, Newtown; and Glebe Point Road	Market	per m2/annum	250.00	0%
Zone 3 – South Sydney (South)	market	per m2/annum	200.00	0%
Zone 4 – Glebe; Forest Lodge	market	per m2/annum	150.00	0%
Zone 5 – Regent Street and Redfern Street, Redfern	market	per m2/annum	180.00	0%
Zone 6 – Darlinghurst Road and William Street	market	per m2/annum	260.00	0%
Zone 6A – Oxford Street	market	per m2/annum	255.00	0%
Zone 7 – Various CBD laneways	market	per m2/annum	150.00	0%

Fees and charges – revenue policy 2022/23

Description	Pricing code	Unit of measure	\$ fee	GST
Administration fee	partial cost	per application	335.00	0%
Security deposit – \$500 or 3 months licence fee, whichever is the greater	security deposit	Per licence	fee	0%
Extension of an existing approved footway usage area, for a trial period (up to 12 months) by resolution of Council – Planning assessment, notification, footway usage rental (for extended area only) and administration fees	Zero	per application	0.00	0%

Planning Assessments – application and other fees for footway usage (outdoor dining)

Description	Pricing code	Unit of measure	\$ fee	GST
Assessment for footway usage – fee	partial cost	per application	265.00	0%
Notification for footway usage – fee	partial cost	per application	100.00	0%
Extension of an existing approved Footway usage area, for a trial period (up to 12 months) by resolution of Council – Planning assessment, notification, footway usage rental (for extended area only) and administration fees	Zero	per application	0.00	0%

Description	Page
ADDITIONAL CHARGES AT COMMUNITY FACILITIES	
ADDITIONAL CHARGES	70
AFTER SCHOOL CARE / VACATION CARE	
AFTER SCHOOL / VACATION CARE LATE FEES	103
KING GEORGE V (The Rocks) CHILDREN'S PROGRAM	103
PYRMONT CHILDREN'S PROGRAM	103
ULTIMO CHILDREN'S PROGRAM	103
WOOLLOOMOOLOO CHILDREN'S PROGRAM	103
BANNER POLES	
BANNER POLE ADVERTISING	107
BUILDING	
ACTIVITIES REQUIRING APPROVAL OF COUNCIL - under section 68 of the LGA Act 1993	17
ADVERTISING/NOTIFICATION FEES FOR COMPLYING DEVELOPMENT APPLICATIONS	15
AMENDMENT TO CONSTRUCTION CERTIFICATE OR COMPLYING DEVELOPMENT CERTIFICATE - under the	15
EP&A Act 1979	
AMENDMENTS TO APPROVALS ISSUED - under section 68 of the LGA Act 1993	18
BUILDING CERTIFICATES - EP&A ACT 1979	13
COMPLIANCE COSTS - MONITORING OF ORDER AND COMPLIANCE	19
CONSTRUCTION CERTIFICATE OR COMPLYING DEVELOPMENT CERTIFICATE UNDER EP&A ACT 1979	14
FEES FOR COUNCIL ACTING AS PRINCIPAL CERTIFIER - EP&A ACT 1979	16
OTHER CERTIFICATES	19
RECORD SEARCH AND INFORMATION REQUESTS	19
REGISTRATION OF PRIVATELY CERTIFIED CONSTRUCTION / COMPLYING DEVELOPMENT / OCCUPATION	17
/ SUBDIVISION CERTIFICATES	
CAR SHARING PROGRAM	
CAR SHARE PARKING	46
CHILD CARE CENTRES / KINDERGARTENS	
ALEXANDRIA CHILD CARE CENTRE	102
BROUGHTON STREET KINDERGARTEN	102
CHILD CARE / CHILDREN'S PROGRAM MISCELLANEOUS SERVICES	102
CHILD CARE / KINDERGARTEN LATE FEES	102
HILDA BOOLER KINDERGARTEN	102
REDFERN OCCASIONAL CARE CENTRE	102
CITY LEISURE FACILITIES	
ALEXANDRIA PARK TENNIS COURTS	77
BEACONSFIELD PARK TENNIS COURTS	78
CYCLING	78
INDOOR AQUATIC FACILITIES	71
Cook & Phillip Park Pool, Ian Thorpe Aquatic Centre and Gunyama Park Aquatic & Recreation Centre	
OUTDOOR AQUATIC FACILITIES	75
Andrew (Boy) Charlton, Prince Alfred Park and Victoria Park Pools	
PERRY PARK RECREATION CENTRE	79
PRINCE ALFRED PARK TENNIS COURTS	77
RUSHCUTTERS BAY PARK TENNIS COURTS & KIOSK	77
ST JAMES PARK TENNIS COURTS & RIOSK	78
TURRUWUL PARK TENNIS COURTS	78
TORROWOL FARR TERRING COURTS	10

COMMUNITY CENTRES SURRY HILLS LIBRARY & COMMUNITY CENTRE COMMUNITY CENTRES SURRY HILLS LIBRARY & COMMUNITY CENTRE COMMUNITY CENTRES SURRY HILLS LIBRARY & COMMUNITY CENTRE COMMUNITY CENTRES SURRY HILLS LIBRARY & COMMUNITY CENTRE SURRY HILLS LIBRARY & COMMUNITY CENTRE SURRY HILLS LIBRARY & COMMUNITY SPACE BROOLER CENTRE SURRY HILLS LIBRARY STORM SURFACE SURRY HILLS LIBRARY STORM SURFACE SURRY HILLS LIBRARY STORM SURFACE SURRY HILLS LIBRARY & COMMUNITY SPACE BROOLER CENTRE SURRY HILLS LIBRARY STORM SURFACE SURRY HILLS LIBRARY STORM SURFACE SURRY HILLS LIBRARY & COMMUNITY CENTRE SURRY HILLS LIBRARY & COMMUNITY SURFACE SURRY	Description	Page
CITY FARM 92 CIVIC SPACES (INCLUDES FOOTPATH / PEDESTRIANISED STREET SECTIONS) - HIRE CHARGES 81 ICONIC PARKS - HIRE CHARGES 83 LEVEL & SPORTING FIELDS 85 NEIGHBOURHOOD PARKS - HIRE CHARGES 84 POCKET PARKS - HIRE CHARGES 84 POCKET PARKS - HIRE CHARGES 84 SPORTING FIELDS - ADDITIONAL CHARGES (All user categories and event types) 89 SYNTHETIC SPORTING FIELDS 86 CLEANSING & WASTE CHARGES 53 COMMUNITY CENTRE STRUCE CHARGE 53 COMMUNITY CENTRES SURRY HILLS LIBRARY & COMMUNITY CENTRE 64 COMMUNITY HALL HIRE ADDITIONAL CHARGES 60 DISCOUNTED HIRE RATES 58 STANDARD HIRE RATES 58 STANDARD HIRE RATES 59 ABRAHAM MOTT HALL 58 ALEXANDRIA TOWN HALL 58 BEDOLER CENTRE 59 <th></th> <th></th>		
CITY FARM 92 CIVIC SPACES (INCLUDES FOOTPATH / PEDESTRIANISED STREET SECTIONS) - HIRE CHARGES 81 ICONIC PARKS - HIRE CHARGES 83 LEVEL & SPORTING FIELDS 85 NEIGHBOURHOOD PARKS - HIRE CHARGES 84 POCKET PARKS - HIRE CHARGES 84 POCKET PARKS - HIRE CHARGES 84 SPORTING FIELDS - ADDITIONAL CHARGES (All user categories and event types) 89 SYNTHETIC SPORTING FIELDS 86 CLEANSING & WASTE CHARGES 53 COMMUNITY CENTRE STRUCE CHARGE 53 COMMUNITY CENTRES SURRY HILLS LIBRARY & COMMUNITY CENTRE 64 COMMUNITY HALL HIRE ADDITIONAL CHARGES 60 DISCOUNTED HIRE RATES 58 STANDARD HIRE RATES 58 STANDARD HIRE RATES 59 ABRAHAM MOTT HALL 58 ALEXANDRIA TOWN HALL 58 BEDOLER CENTRE 59 <td>ADDITIONAL CHARGES - ALL LOCATIONS, EVENTS, USER CATEGORIES</td> <td>90</td>	ADDITIONAL CHARGES - ALL LOCATIONS, EVENTS, USER CATEGORIES	90
ICONIC PARKS - HIRE CHARGES 83 LEVEL A SPORTING FIELDS 85 NEIGHBOURHOOD PARKS - HIRE CHARGES 84 POCKET PARKS - HIRE CHARGES 84 SPORTING FIELDS - ADDITIONAL CHARGES (All user categories and event types) 87 SYNTHETIC SPORTING FIELDS 86 SYNTHETIC SPORTING FIELDS 86 CLEANSING & WASTE CLEANSING & WASTE - PLANT AND LABOUR CLEANSING & WASTE - PLANT AND LABOUR CLEANSING & WASTE - CHARGES DOMESTIC WASTE CHARGES 53 RESOURCE RECOVERY - DOMESTIC WASTE SERVICE 54 STORMWATER MANAGEMENT SERVICE CHARGE 53 COMMUNITY CENTRES SURRY HILLS LIBRARY & COMMUNITY CENTRE 64 COMMUNITY HALL HIRE ADDITIONAL CHARGES 58 STANDARD HIRE RATES 58 STANDARD HIRE RATES 58 STANDARD HIRE RATES 58 BERNEH COMMUNITY ROM 59 BOOLER CENTRE 59 BROWN ST, INEWTOWN HALL 58 BENLEDI COMMUNITY ROM 59 BOOLER CENTRE 59 BROWN ST, INEWTOWN 59 BROWN ST, INEWTOWN 59 BOOLER CENTRE 59 DARLINGHURST COMMUNITY SPACE 60 CAST SYNDRY COMMUNITY ARTS CENTRE 59 BARNHAM MOTH CENTRE 59 BARGHAM MOTH CENTRE 59 BROWN ST, INEWTOWN 59 BOOLER CENTRE 59 BROWN ST, INEWTOWN 59 BOOLER CENTRE 59 BARGHAM MORE CENTRE 59 BARGHAM STRANSHED COMMUNITY SPACE 60 BARGHAM STRANSHED COMMUNITY SPACE 60 BARGHAM STRANSHED COMMUNITY SPACE 60 BARGE FORN YHE RADITIONIUM 63 BEDIEFER TOWN HALL 68 BARGE FORN YHE AUDITIONIUM 69 BETER FORSYTHE AUDITIONIUM 69		92
ICONIC PARKS - HIRE CHARGES LEVEL A SPORTING FIELDS LEVEL B SPORTING FIELDS REIGHBOURHOOD PARKS - HIRE CHARGES 84 POCKET PARKS - HIRE CHARGES 84 SPORTING FIELDS - ADDITIONAL CHARGES (All user categories and event types) 85 SYNTHETIC SPORTING FIELDS 86 CLEANSING & WASTE CLEANSING & WASTE - PLANT AND LABOUR CLEANSING & WASTE - VIANT AND LABOUR 52 DOMESTIC WASTE CHARGES 53 RESOURCE RECOVERY - DOMESTIC WASTE SERVICE 54 STORMWATER MANAGEMENT SERVICE CHARGE 55 COMMUNITY CENTRES URRY HILLS LIBRARY & COMMUNITY CENTRE 64 COMMUNITY HALL HIRE ADDITIONAL CHARGES 58 STANDARD HIRE RATES 58 STANDARD HIRE RATES 58 STANDARD HIRE RATES 58 STANDARD HIRE RATES 58 BERNEID COMMUNITY HOUTH BE ALEXANDRIA TOWN HALL 58 BENLEID COMMUNITY ROM 59 BOOLER CENTRE 59 BROWN ST, NEWTOWN 59 BOOLER CENTRE 59 BROWN ST, NEWTOWN 59 BOLLER COMMUNITY SPACE 60 CAST SYNDRY COMMUNITY ARTS CENTRE 62 BAST HAROLD PARK TRAMSHED COMMUNITY SPACE 60 CAST SYNDRY COMMUNITY ROM 69 BOLLER TOWN HALL 68 GLEBE TOWN HALL 69 MARY JENSEN CENTRE 69 SYDNEY PARK CYCLING CENTRE 69 SYDNEY PARK CYCLING CENTRE 59 SYD	CIVIC SPACES (INCLUDES FOOTPATH / PEDESTRIANISED STREET SECTIONS) - HIRE CHARGES	81
LEVEL B SPORTING FIELDS NEIGHBOURHOOD PARKS - HIRE CHARGES 94 POCKET PARKS - HIRE CHARGES 84 SPORTING FIELDS - ADDITIONAL CHARGES (All user categories and event types) 85 SYNTHETIC SPORTING FIELDS 66 CLEANSING & WASTE CLEANSING & WASTE CLEANSING & WASTE CLEANSING & WASTE - PLANT AND LABOUR 52 DOMESTIC WASTE CHARGES 53 RESOURCE RECOVERY - DOMESTIC WASTE SERVICE 54 STORMWATER MANAGEMENT SERVICE CHARGE 53 COMMUNITY CENTRES SURRY HILLS LIBRARY & COMMUNITY CENTRE 64 COMMUNITY HALL HIRE ADDITIONAL CHARGES 58 STANDARD HIRE RATES 58 STANDARD HIRE RATES 58 STANDARD HIRE RATES 58 ABRAHAM MOTT CENTRE 59 BOOLER COMMUNITY ROOM 59 BOOLER CENTRE 59 BROWN ST, NEWTOWN CLIFF NOBLE CENTRE 59 DARLINGHURST COMMUNITY SPACE 60 EAST SYDNEY COMMUNITY ARTS CENTRE 59 BARNEY JENSEN CENTRE 59 DARLINGHURST COMMUNITY ARTS CENTRE 60 EAST SYDNEY COMMUNITY ARTS CENTRE 59 DARLINGHURST COMMUNITY ARTS CENTRE 59 DARLINGHURST COMMUNITY ARTS CENTRE 59 MARY JENSEN CENTRE 59 MARY JENSEN CENTRE 59 MARY JENSEN CENTRE 59 MARY MCDONALD CENTRE 59 MRY MCDONALD CENT		83
NEIGHBOURHOOD PARKS - HIRE CHARGES 84 POCKET PARKS - HIRE CHARGES 84 POCKET PARKS - HIRE CHARGES 84 POCKET PARKS - HIRE CHARGES 85 SPORTING FIELDS - ADDITIONAL CHARGES (All user categories and event types) 89 SYNTHETIC SPORTING FIELDS 86 CLEANSING & WASTE CLEANSING & WASTE - PLANT AND LABOUR 52 COMESTIC WASTE CHARGES 55 RESOURCE RECOVERY - DOMESTIC WASTE SERVICE 54 STORMWATER MANAGEMENT SERVICE CHARGE 55 SUBRRY HILLS LIBRARY & COMMUNITY CENTRE 64 COMMUNITY CENTRES SUBRRY HILLS LIBRARY & COMMUNITY CENTRE 64 COMMUNITY HALL HIRE ADDITIONAL CHARGES 60 DISCOUNTED HIRE RATES 55 ABRAHAM MOTT CENTRE 55 ABRAHAM MOTT CENTRE 55 ABRAHAM MOTT HALL 55 ABRAHAM MOTT HALL 55 BENLEDI COMMUNITY ROOM 55 BOILEDI COMMUNITY ROOM 55 BOILEDI COMMUNITY ROOM 55 BOILER CENTRE 55 BROWN ST. NEWTOWN 55 CLIFF NOBLE CENTRE 55 BROWN ST. NEWTOWN 55 CLIFF NOBLE CENTRE 55 CAST SYDNEY COMMUNITY SPACE 60 EAST SYDNEY COMMUNITY ARTS CENTRE 55 MARY MCDONALULE TOWN HALL 58 HAROLD PARK TRAMSHED COMMUNITY SPACE 60 EAST SYDNEY COMMUNITY ROOM 55 CLIEF ROST HEALD COMMUNITY SPACE 60 EAST SYDNEY COMMUNITY ARTS CENTRE 55 MARY MCDONALD CEN	LEVEL A SPORTING FIELDS	85
POCKET PARKS - HIRE CHARGES SPORTING FIELDS - ADDITIONAL CHARGES (All user categories and event types) 88 SPORTING FIELDS - ADDITIONAL CHARGES (All user categories and event types) 88 SYNTHETIC SPORTING FIELDS 88 CLEANSING & WASTE CLEANSING & WASTE - PLANT AND LABOUR 52 DOMESTIC WASTE CHARGES 53 RESOURCE RECOVERY - DOMESTIC WASTE SERVICE 54 STORMWATER MANAGEMENT SERVICE CHARGE COMMUNITY CENTRES SURRY HILLS LIBRARY & COMMUNITY CENTRE 64 COMMUNITY HALL HIRE ADDITIONAL CHARGES 60 SISCOUNTED HIRE RATES 60 SISCOUNTED HIRE RATES 55 SABRAHAM MOTT CENTRE 55 ABRAHAM MOTT CENTRE 55 ABRAHAM MOTT HALL 65 ABRAHAM MOTT HALL 65 BENLEDI COMMUNITY ROOM 55 BROWN ST, NEWTOWN HALL 56 BROWN ST, NEWTOWN 65 BROWN HALL 65 BRAILDE COMMUNITY SPACE 60 EAST SYDNEY COMMUNITY SPACE 60 EAST SYDNEY COMMUNITY SPACE 60 EAST SYDNEY COMMUNITY SPACE 60 HARRY JENSEN CENTRE 59 JOSEPH SARGEANT CENTRE 65 MARY MCDONALD CENTRE 59 JOSEPH SARGEANT CENTRE 65 MARY MCDONALD CENTRE 59 SORPH RANGES COMMUNITY SPACE 60 REDEREN TOWN HALL 68 119 REDFERN ST REDFERN 60 REDFERN TOWN HALL 68 119 REDFERN ST REDFERN 60 ROBYN KEMMIS RESERVE COMMUNITY SPACE 60 ROBYN KEMMIS RESERVE COMMUNITY SPACE 60 ROBYN KEMMIS RESERVE COMMUNITY SPACE 60 ROBYN PARK PARKHED COMMUNITY SPACE 60 ROBYN PARK PAYLLION (ALAN DAVIDSON FACILITY) 69 SYDNEY PARK CYCLING CENTRE 69 SYDNEY PARK CYCLING CENTRE 69 SYDNEY PARK CYCLING CENTRE 69 TOTE BULLDING COMMUNITY SPACE 69 TOTE BULLDING COMMUNITY SPACE 69	LEVEL B SPORTING FIELDS	85
SPORTING FIELDS - ADDITIONAL CHARGES (All user categories and event types) 89 SYNTHETIC SPORTING FIELDS 66 CLEANSING & WASTE CLEANSING & WASTE - PLANT AND LABOUR 52 DOMESTIC WASTE CHARGES 53 RESOURCE RECOVERY - DOMESTIC WASTE SERVICE 54 STORMWATER MANAGEMENT SERVICE CHARGE 53 COMMUNITY CENTRES 65 SURRY HILLS LIBRARY & COMMUNITY CENTRE 66 COMMUNITY HALL HIRE 65 ADDITIONAL CHARGES 60 DISCOUNTED HIRE RATES 58 ARRAHAM MOTI CENTRE 58 ARRAHAM MOTI CENTRE 58 ARRAHAM MOTI CENTRE 58 BENIEDI COMMUNITY ROOM 59 BROWN ST. NEWTOWN 59 BROWN ST. NEWTOWN 59 BROWN ST. NEWTOWN 59 CLIFF NOBLE CENTRE 59 BROWN ST. NEWTOWN 59 CLIFF NOBLE CENTRE 60 EAST SYDNEY COMMUNITY SPACE 60 EAST SYDNEY COMMUNITY ARTS CENTRE 60 EAST SYDNEY COMMUNITY ARTS CENTRE 60 HARRY JENSEN CENTRE 60 HARRY JENSEN CENTRE 60 HARRY JENSEN CENTRE 60 HARRY JENSEN CENTRE 60 REPETER FORSTHE	NEIGHBOURHOOD PARKS - HIRE CHARGES	84
SYNTHETIC SPORTING FIELDS CLEANSING & WASTE CLEANSING & WASTE - PLANT AND LABOUR CLEANSING & WASTE - PLANT AND LABOUR DOMESTIC WASTE CHARGES RESOURCE RECOVERY - DOMESTIC WASTE SERVICE STORMWATER MANAGEMENT SERVICE CHARGE COMMUNITY CENTRES SURRY HILLS LIBRARY & COMMUNITY CENTRE COMMUNITY HALL HIRE ADDITIONAL CHARGES DISCOUNTED HIRE RATES SABNAHAM MOTT CENTRE STANDARD HIRE RATES SABNAHAM MOTT CENTRE SENLEDI COMMUNITY ROWN HALL SENLEDI COMMUNITY ROWN SENLEDI COMMUNITY ROWN SOLIE CENTRE BROWN ST. NEWTOWN HALL SABNAHAM MOTT CHARD BROULE CENTRE SOLIEF NOBLE CENTRE SOLIEF NO	POCKET PARKS - HIRE CHARGES	84
SYNTHETIC SPORTING FIELDS CLEANSING & WASTE CLEANSING & WASTE - PLANT AND LABOUR CLEANSING & WASTE - PLANT AND LABOUR DOMESTIC WASTE CHARGES RESOURCE RECOVERY - DOMESTIC WASTE SERVICE STORMWATER MANAGEMENT SERVICE CHARGE COMMUNITY CENTRES SURRY HILLS LIBRARY & COMMUNITY CENTRE COMMUNITY HALL HIRE ADDITIONAL CHARGES DISCOUNTED HIRE RATES SABNAHAM MOTT CENTRE STANDARD HIRE RATES SABNAHAM MOTT CENTRE SENLEDI COMMUNITY ROWN HALL SENLEDI COMMUNITY ROWN SENLEDI COMMUNITY ROWN SOLIE CENTRE BROWN ST. NEWTOWN HALL SABNAHAM MOTT CHARD BROULE CENTRE SOLIEF NOBLE CENTRE SOLIEF NO	SPORTING FIELDS - ADDITIONAL CHARGES (All user categories and event types)	89
CLEANSING & WASTE CLEANSING & WASTE - PLANT AND LABOUR CLEANSING & WASTE - CHARGES RESOURCE RECOVERY - DOMESTIC WASTE SERVICE STORMWATER MANAGEMENT SERVICE CHARGE 53 COMMUNITY CENTRES SURRY HILLS LIBRARY & COMMUNITY CENTRE 64 COMMUNITY HALL HIRE ADDITIONAL CHARGES DISCOUNTED HIRE RATES 58 ABRAHAM MOTT CENTRE 59 ABRAHAM MOTT CENTRE 59 ABRAHAM MOTT HALL 58 ALEXANDRIA TOWN HALL 58 BENLEDI COMMUNITY ROOM 59 BOOLER CENTRE 59 DARLINGHURST COMMUNITY SPACE EAST SYDNEY COMMUNITY SPACE 60 HARRY JENSEN CENTRE 59 HAROLD PARK TRAMSHED COMMUNITY SPACE 60 HARRY JENSEN CENTRE 59 PETER FORSYTHE AUDITORIUM 59 REDEFRN TOWN HALL 58 HAROLD PARK TRAMSHED COMMUNITY SPACE 60 HARPY JENSEN CENTRE 59 PETER FORSYTHE AUDITORIUM 59 FERENRO COMMUNITY ROOM 59 PETER FORSYTHE AUDITORIUM 59 FERENRO COMMUNITY ROOM 59 PETER FORSYTHE AUDITORIUM 59 FERENRO COMMUNITY ROOM 59 FERENRO COMMUNITY SPACE 60 ROOM WILLIAMS CENTRE 59 SYDNEY PARK PAVILLON (ALAN DAVIDSON FACILITY) 59 THE REX CENTRE 59 TOTE BULLDING COMMUNITY SPACE 59 TOTE BULLDING COMMUNITY SPACE	- i i i	86
CLEANSING & WASTE - PLANT AND LABOUR 52 DOMESTIC WASTE CHARGES 53 RESOURCE RECOVERY - DOMESTIC WASTE SERVICE 54 STORMWATER MANAGEMENT SERVICE CHARGE 53 COMMUNITY CENTRE COMMUNITY CENTRE COMMUNITY HALL HIRE ADDITIONAL CHARGES 60 DISCOUNTED HIRE RATES 58 DISCOUNTED HIRE RATES 58 ABRAHAM MOTT CENTRE 59 ABRAHAM MOTT CENTRE 59 ABRAHAM MOTT HALL 58 ALEXANDRIA TOWN HALL 58 BENOWN ST, NEWTOWN 59 BOOLER CENTRE 59 DARLINGHURST COMMUNITY SPACE 60 EAST SYDNEY COMMUNITY SPACE 60 EAST SYDNEY COMMUNITY ARTS CENTRE 60 ERSKINEVILLE TOWN HALL 58 HARRY JENSEN CENTRE 59 JOSEPH SARGEANT CENTRE 59 MARY MCDONALD CENTRE 59 JOSEPH SARGEANT CENTRE 59		
DOMESTIC WASTE CHARGES RESOURCE RECOVERY - DOMESTIC WASTE SERVICE 54 STORMWATER MANAGEMENT SERVICE CHARGE 53 COMMUNITY CENTRES SURRY HILLS LIBRARY & COMMUNITY CENTRE 64 COMMUNITY HALL HIRE ADDITIONAL CHARGES 65 DISCOUNTED HIRE RATES 58 STANDARD HIRE RATES 58 ABRAHAM MOTT CENTRE 59 ABRAHAM MOTT CENTRE 59 BOOLER CENTRE 59 BOOLER CENTRE 59 BOOLER CENTRE 59 BROWN ST, NEWTOWN 59 DOLER CENTRE 59 DARLINGHURST COMMUNITY SPACE 60 EAST SYDNEY COMMUNITY ATTS CENTRE 60 ERSKINEVILLE TOWN HALL 58 HAROLD PARK TRAMSHED COMMUNITY SPACE 60 HARRY JENSEN CENTRE 59 EARRY MEDIONAL CENTRE 59 ETHER FORSYTHE AUDITORIUM 59 MAPY MCDONALD CENTRE 59 ETHER FORSYTHE AUDITORIUM 59 EDETER TOWN HALL 58 HAROLD PARK TRAMSHED COMMUNITY SPACE 60 EAST SYDNEY COMMUNITY SPACE 60 EAST SYDNEY COMMUNITY SPACE 60 ERSKINEVILLE TOWN HALL 58 HAROLD PARK TRAMSHED COMMUNITY SPACE 60 ERSKINEVILLE TOWN HALL 58 HAROLD PARK TRAMSHED COMMUNITY SPACE 60 ERSKINEVILLE TOWN HALL 58 HAROLD PARK TRAMSHED COMMUNITY SPACE 60 ERSKINEVILLE TOWN HALL 58 HAROLD PARK TRAMSHED COMMUNITY SPACE 60 ERSKINEVILLE TOWN HALL 58 HAROLD PARK TRAMSHED COMMUNITY SPACE 60 ERSKINEVILLE TOWN HALL 58 HAROLD PARK TRAMSHED COMMUNITY SPACE 60 ERSKINEVILLE TOWN HALL 58 HAROLD PARK TRAMSHED COMMUNITY SPACE 60 ERSKINEVILLE TOWN HALL 58 HAROLD PARK TRAMSHED COMMUNITY SPACE 60 ERSKINEVILLE TOWN HALL 58 HAROLD PARK TRAMSHED COMMUNITY SPACE 60 ERSKINEVILLE TOWN HALL 68 ENDER TOWN HALL 68 ENDER TOWN HALL 69 ENDER TOWN HALL 60	CLEANSING & WASTE	
RESOURCE RECOVERY - DOMESTIC WASTE SERVICE \$ STORMWATER MANAGEMENT SERVICE CHARGE \$ COMMUNITY CENTRES SURRY HILLS LIBRARY & COMMUNITY CENTRE \$ COMMUNITY HALL HIRE ADDITIONAL CHARGES \$ 60 DISCOUNTED HIRE RATES \$ 58 STANDARD HIRE RATES \$ 58 ABRAHAM MOTT CENTRE \$ 59 ABRAHAM MOTT CENTRE \$ 59 BROWN ST, NEWTOWN \$ 59 BOOLER CENTRE \$ 59 BROWN ST, NEWTOWN \$ 59 DARLINGHURST COMMUNITY SPACE \$ 60 EAST SYDNEY COMMUNITY ARTS CENTRE \$ 60 EAST SYDNEY COMMUNITY SPACE \$ 60 HARRY JENSEN CENTRE \$ 59 MARY MCDONALD CENTRE \$ 59 PETER FORSYTHE AUDITORIUM \$ 59 REDFERN TOWN HALL \$ 58 REDFERN TOWN HALL \$ 58 REDFERN TOWN HALL \$ 58 REDFERN TOWN HALL \$ 59 PETER FORSYTHE AUDITORIUM \$ 59 REDFERN TOWN HALL \$ 68 REDFERN TOWN HALL \$ 68 REDFERN TOWN HALL \$ 69 REDF	CLEANSING & WASTE - PLANT AND LABOUR	52
STORMWATER MANAGEMENT SERVICE CHARGE COMMUNITY CENTRES SURRY HILLS LIBRARY & COMMUNITY CENTRE 64 COMMUNITY HALL HIRE ADDITIONAL CHARGES 60 DISCOUNTED HIRE RATES 58 STANDARD HIRE RATES 58 ABRAHAM MOTT CENTRE 59 ABRAHAM MOTT HALL 58 ALEXANDRIA TOWN HALL 58 BENLEDI COMMUNITY ROOM 59 BOOLER CENTRE 59 BROWN ST, NEWTOWN 59 DARLINGHURST COMMUNITY SPACE 60 EAST SYDNEY COMMUNITY ARTS CENTRE 59 CERSKINEVILLE TOWN HALL 58 GLEBE TOWN HALL 58 GLEBE TOWN HALL 58 HAROLD PARK TRAMSHED COMMUNITY SPACE 60 HARRY JENSEN CENTRE 59 JOSEPH SARGEANT CENTRE 59 PETER FORSYTHE AUDITORIUM 59 REDFERN OVAL COMMUNITY ROOM 59 REDFERN TOWN HALL 58 HARDLO PARK TRAMSHED COMMUNITY SPACE 60 HARRY JENSEN CENTRE 59 PETER FORSYTHE AUDITORIUM 59 REDFERN TOWN HALL 58 TIP REDFERN TOWN HALL 58 TIP REDFERN TREDFERN 59 REDFERN TOWN HALL 58 TIP REDFERN TREDFERN 59 ROBYN KEMMIS RESERVE COMMUNITY SPACE 60 RON WILLIAMS CENTRE 59 SYDNEY PARK CYCLING CENTRE 59 THE RENS CENTRE 59 THE RENS CENTRE 59 THE RENS CENTRE 59 THE BUILDING COMMUNITY SPACE 59 TOTE BUILDING COMMUNITY SPACE 59	DOMESTIC WASTE CHARGES	53
COMMUNITY CENTRES SURRY HILLS LIBRARY & COMMUNITY CENTRE ### ADDITIONAL CHARGES DISCOUNTED HIRE RATES ### SEAS STANDARD HIRE RATES ### SEAS STANDARD HIRE RATES ### SEAS STANDARD HIRE RATES ### SEAS ABRAHAM MOTT CENTRE ### SEAS ABRAHAM MOTT CENTRE ### SEAS ABRAHAM MOTT HALL ### SEAS SEAS ABRAHAM MOTT HALL ### SEAS BENCEDI COMMUNITY ROOM ### SEAS SEAS ABRAHAM SEAS ABRAHAM SEAS ABRAHAM MOTT HALL ### SEAS SEAS ABRAHAM SANDAH SANDA	RESOURCE RECOVERY - DOMESTIC WASTE SERVICE	54
SURRY HILLS LIBRARY & COMMUNITY CENTRE COMMUNITY HALL HIRE ADDITIONAL CHARGES 60 DISCOUNTED HIRE RATES 58 STANDARD HIRE RATES 58 ABRAHAM MOTT CENTRE 59 ABRAHAM MOTT CENTRE 58 BENLEDI COMMUNITY ROOM 59 BOOLER CENTRE 59 BROWN ST, NEWTOWN 59 BOOLER CENTRE 59 DARLINGHURST COMMUNITY SPACE 60 EAST SYDNEY COMMUNITY ARTS CENTRE 60 ERSKINEVILLE TOWN HALL 58 HAROLD PARK TRAMSHED COMMUNITY SPACE 60 HARRY JENSEN CENTRE 59 MARY MCDONALD CENTRE 59 PETER FORSYTHE AUDITORIUM 59 REDFERN OVAL COMMUNITY OF SPACE 60 FARD STANDARD SPACE 60 FARD STANDARD SPACE 60 FARD SPACE 60	STORMWATER MANAGEMENT SERVICE CHARGE	53
SURRY HILLS LIBRARY & COMMUNITY CENTRE COMMUNITY HALL HIRE ADDITIONAL CHARGES 60 DISCOUNTED HIRE RATES 58 STANDARD HIRE RATES 58 ABRAHAM MOTT CENTRE 59 ABRAHAM MOTT CENTRE 58 BENLEDI COMMUNITY ROOM 59 BOOLER CENTRE 59 BROWN ST, NEWTOWN 59 BOOLER CENTRE 59 DARLINGHURST COMMUNITY SPACE 60 EAST SYDNEY COMMUNITY ARTS CENTRE 60 ERSKINEVILLE TOWN HALL 58 HAROLD PARK TRAMSHED COMMUNITY SPACE 60 HARRY JENSEN CENTRE 59 MARY MCDONALD CENTRE 59 PETER FORSYTHE AUDITORIUM 59 REDFERN OVAL COMMUNITY OF SPACE 60 FARD STANDARD SPACE 60 FARD STANDARD SPACE 60 FARD SPACE 60		
COMMUNITY HALL HIRE 60 ADDITIONAL CHARGES 60 DISCOUNTED HIRE RATES 58 STANDARD HIRE RATES 58 ABRAHAM MOTT CENTRE 59 ABRAHAM MOTT HALL 58 ALEXANDRIA TOWN HALL 58 BENLEDI COMMUNITY ROOM 59 BOOLER CENTRE 59 BROWN ST, NEWTOWN 59 CLIFF NOBLE CENTRE 59 DARLINGHURST COMMUNITY SPACE 60 EAST SYDNEY COMMUNITY ARTS CENTRE 60 ERSKINEVILLE TOWN HALL 58 GLEBE TOWN HALL 58 HAROLD PARK TRAMSHED COMMUNITY SPACE 60 HARRY JENSEN CENTRE 59 JOSEPH SARGEANT CENTRE 59 MARY MCDONALD CENTRE 59 MARY MCDONALD CENTRE 59 PETER FORSYTHE AUDITORIUM 59 REDFERN TOWN HALL 58 119 REDFERN ST REDFERN 60 REG MURPHY CENTRE 59 SYDNEY PARK CYCLING CENTRE 59 SYDNEY PARK CYCLING CENTRE 59	COMMUNITY CENTRES	
ADDITIONAL CHARGES DISCOUNTED HIRE RATES \$58 STANDARD HIRE RATES \$58 ABRAHAM MOTT CENTRE \$59 ABRAHAM MOTT CENTRE \$59 ABRAHAM MOTT HALL \$58 ALEXANDRIA TOWN HALL \$58 BENLEDI COMMUNITY ROOM \$59 BROWN ST, NEWTOWN \$59 CLIFF NOBLE CENTRE \$59 DARLINGHURST COMMUNITY SPACE EAST SYDNEY COMMUNITY STS CENTRE \$60 EAST SYDNEY COMMUNITY ARTS CENTRE \$61 BROWN ST, NEWTOWN \$62 CHART SYDNEY COMMUNITY SPACE EAST SYDNEY COMMUNITY SPACE EAST SYDNEY COMMUNITY SPACE EAST SYDNEY COMMUNITY SPACE BROWN ST, NEWTOWN \$63 DARLINGHURST COMMUNITY SPACE EAST SYDNEY SERVE COMMUNITY SPACE EAST SYDNEY PARK CYCLING CENTRE EAST SYDNEY PARK PAVILION (ALAN DAVIDSON FACILITY) THE REX CENTRE EAST STATES TOTE BUILDING COMMUNITY SPACE EAST SYDNEY PARK PAVILION (ALAN DAVIDSON FACILITY) TOTE BUILDING COMMUNITY SPACE	SURRY HILLS LIBRARY & COMMUNITY CENTRE	64
ADDITIONAL CHARGES DISCOUNTED HIRE RATES \$58 STANDARD HIRE RATES \$58 ABRAHAM MOTT CENTRE \$59 ABRAHAM MOTT CENTRE \$59 ABRAHAM MOTT HALL \$58 ALEXANDRIA TOWN HALL \$58 BENLEDI COMMUNITY ROOM \$59 BROWN ST, NEWTOWN \$59 CLIFF NOBLE CENTRE \$59 DARLINGHURST COMMUNITY SPACE EAST SYDNEY COMMUNITY STS CENTRE \$60 EAST SYDNEY COMMUNITY ARTS CENTRE \$61 BROWN ST, NEWTOWN \$62 CHART SYDNEY COMMUNITY SPACE EAST SYDNEY COMMUNITY SPACE EAST SYDNEY COMMUNITY SPACE EAST SYDNEY COMMUNITY SPACE BROWN ST, NEWTOWN \$63 DARLINGHURST COMMUNITY SPACE EAST SYDNEY SERVE COMMUNITY SPACE EAST SYDNEY PARK CYCLING CENTRE EAST SYDNEY PARK PAVILION (ALAN DAVIDSON FACILITY) THE REX CENTRE EAST STATES TOTE BUILDING COMMUNITY SPACE EAST SYDNEY PARK PAVILION (ALAN DAVIDSON FACILITY) TOTE BUILDING COMMUNITY SPACE		
DISCOUNTED HIRE RATES 58 STANDARD HIRE RATES 58 ABRAHAM MOTT CENTRE 59 ABRAHAM MOTT HALL 58 ALEXANDRIA TOWN HALL 58 BENLEDI COMMUNITY ROOM 59 BOOLER CENTRE 59 BROWN ST, NEWTOWN 59 CLIFF NOBLE CENTRE 59 DARLINGHURST COMMUNITY SPACE 60 EAST SYDNEY COMMUNITY ARTS CENTRE 60 ERSKINEVILLE TOWN HALL 58 GLEBE TOWN HALL 58 HAROLD PARK TRAMSHED COMMUNITY SPACE 60 HARRY JENSEN CENTRE 59 JOSEPH SARGEANT CENTRE 59 MARY MCDONALD CENTRE 59 MARY MCDONALD CENTRE 59 PETER FORSYTHE AUDITORIUM 59 REDFERN OVAL COMMUNITY ROOM 59 REDFERN ST REDFERN 60 ROBYN KEMMIS RESERVE COMMUNITY SPACE 60 RON WILLIAMS CENTRE 59 ST HELENS CENTRE 59 SYDNEY PARK CYCLING CENTRE 59 SYDNEY PARK PAVILION (ALAN DAVIDSON FACILITY)	COMMUNITY HALL HIRE	
STANDARD HIRE RATES 58 ABRAHAM MOTT CENTRE 59 ABRAHAM MOTT HALL 58 ALEXANDRIA TOWN HALL 58 BENLEDI COMMUNITY ROOM 59 BOOLER CENTRE 59 BROWN ST, NEWTOWN 59 CLIFF NOBLE CENTRE 59 DARLINGHURST COMMUNITY SPACE 60 EAST SYDNEY COMMUNITY ARTS CENTRE 60 ERSKINEVILLE TOWN HALL 58 GLEBE TOWN HALL 58 HAROLD PARK TRAMSHED COMMUNITY SPACE 60 HARRY JENSEN CENTRE 59 JOSEPH SARGEANT CENTRE 59 MARY MCDONALD CENTRE 59 MARY MCDONALD CENTRE 59 PETER FORSYTHE AUDITORIUM 59 REDFERN TOWN HALL 58 119 REDFERN ST REDFERN 60 REG MURPHY CENTRE 59 ROBYN KEMMIS RESERVE COMMUNITY SPACE 60 RON WILLIAMS CENTRE 59 SYDNEY PARK CYCLING CENTRE 59 SYDNEY PARK PAVILION (ALAN DAVIDSON FACILITY) 59 THE REX CENTRE <td< td=""><td>ADDITIONAL CHARGES</td><td></td></td<>	ADDITIONAL CHARGES	
ABRAHAM MOTT CENTRE ABRAHAM MOTT HALL 58 ALEXANDRIA TOWN HALL 58 BENLEDI COMMUNITY ROOM 59 BOOLER CENTRE 59 BROWN ST, NEWTOWN 59 CLIFF NOBLE CENTRE 59 DARLINCHURST COMMUNITY SPACE EAST SYDNEY COMMUNITY SPACE 60 ERSKINEVILLE TOWN HALL 58 GLEBE TOWN HALL 58 HAROLD PARK TRAMSHED COMMUNITY SPACE 60 HARRY JENSEN CENTRE 59 MARY MCDONALD CENTRE 59 PETER FORSYTHE AUDITORIUM 59 REDFERN OVAL COMMUNITY ROOM 59 REDFERN TOWN HALL 58 119 REDFERN ST REDFERN 60 ROBYN KEMMIS RESERVE COMMUNITY SPACE 60 RON WILLIAMS CENTRE 59 SYDNEY PARK CYCLING CENTRE 59 SYDNEY PARK PAVILION (ALAN DAVIDSON FACILITY) THE REX CENTRE 59 TOTE BUILDING COMMUNITY SPACE 59 TOTE BUILDING COMMUNITY SPACE 59 TOTE BUILDING COMMUNITY SPACE	DISCOUNTED HIRE RATES	58
ABRAHAM MOTT HALL ALEXANDRIA TOWN HALL BENLEDI COMMUNITY ROOM 59 BOOLER CENTRE 59 BROWN ST, NEWTOWN 59 CLIFF NOBLE CENTRE 59 DARLINGHURST COMMUNITY SPACE EAST SYDNEY COMMUNITY ARTS CENTRE 60 EAST SYDNEY COMMUNITY ARTS CENTRE 61 ERSKINEVILLE TOWN HALL 58 HAROLD PARK TRAMSHED COMMUNITY SPACE 60 HARRY JENSEN CENTRE 59 JOSEPH SARGEANT CENTRE 59 MARY MCDONALD CENTRE 59 PETER FORSYTHE AUDITORIUM 59 REDFERN OVAL COMMUNITY ROOM 59 REDFERN TOWN HALL 58 119 REDFERN TREDFERN 60 ROBYN KEMMIS RESERVE COMMUNITY SPACE 60 RON WILLIAMS CENTRE 59 SYDNEY PARK PAVILION (ALAN DAVIDSON FACILITY) THE REX CENTRE 59 TOTE BUILDING COMMUNITY SPACE 59 TOTE BUILDING COMMUNITY SPACE	STANDARD HIRE RATES	58
ALEXANDRIA TOWN HALL BENLEDI COMMUNITY ROOM BOOLER CENTRE BROWN ST, NEWTOWN CLIFF NOBLE CENTRE DARLINGHURST COMMUNITY SPACE EAST SYDNEY COMMUNITY ARTS CENTRE ERSKINEVILLE TOWN HALL GLEBE TOWN HALL HAROLD PARK TRAMSHED COMMUNITY SPACE HARRY JENSEN CENTRE JOSEPH SARGEANT CENTRE MARY MCDONALD CENTRE PETER FORSYTHE AUDITORIUM SPECER NOVAL COMMUNITY ROOM REDFERN OVAL COMMUNITY ROOM REG MURPHY CENTRE S9 ROBYN KEMMIS RESERVE COMMUNITY SPACE 60 RON WILLIAMS CENTRE 59 SYDNEY PARK CYCLING CENTRE 59 THE REX CENTRE 59 TOTE BUILDING COMMUNITY SPACE	ABRAHAM MOTT CENTRE	59
BENLEDI COMMUNITY ROOM 59 BOOLER CENTRE 59 BROWN ST, NEWTOWN 59 CLIFF NOBLE CENTRE 59 DARLINGHURST COMMUNITY SPACE 60 EAST SYDNEY COMMUNITY ARTS CENTRE 60 ERSKINEVILLE TOWN HALL 58 GLEBE TOWN HALL 58 HAROLD PARK TRAMSHED COMMUNITY SPACE 60 HARRY JENSEN CENTRE 59 JOSEPH SARGEANT CENTRE 59 MARY MCDONALD CENTRE 59 MED FER FORSYTHE AUDITORIUM 59 REDFERN OVAL COMMUNITY ROOM 59 REDFERN TOWN HALL 58 119 REDFERN ST REDFERN 60 REG MURPHY CENTRE 59 ROBYN KEMMIS RESERVE COMMUNITY SPACE 60 RON WILLIAMS CENTRE 59 SYDNEY PARK CYCLING CENTRE 59 SYDNEY PARK CYCLING CENTRE 59 SYDNEY PARK PAVILION (ALAN DAVIDSON FACILITY) 59 THE REX CENTRE 59 TOTE BUILDING COMMUNITY SPACE 59	ABRAHAM MOTT HALL	58
BOOLER CENTRE 59 BROWN ST, NEWTOWN 59 CLIFF NOBLE CENTRE 59 DARLINGHURST COMMUNITY SPACE 60 EAST SYDNEY COMMUNITY ARTS CENTRE 60 ERSKINEVILLE TOWN HALL 58 GLEBE TOWN HALL 58 HAROLD PARK TRAMSHED COMMUNITY SPACE 60 HARRY JENSEN CENTRE 59 JOSEPH SARGEANT CENTRE 59 MARY MCDONALD CENTRE 59 PETER FORSYTHE AUDITORIUM 59 REDFERN OVAL COMMUNITY ROOM 59 REDFERN TOWN HALL 58 119 REDFERN ST REDFERN 60 REG MURPHY CENTRE 59 ROBYN KEMMIS RESERVE COMMUNITY SPACE 60 RON WILLIAMS CENTRE 59 ST HELENS CENTRE 59 SYDNEY PARK CYCLING CENTRE 59 SYDNEY PARK CYCLING CENTRE 59 SYDNEY PARK PAVILION (ALAN DAVIDSON FACILITY) 59 THE REX CENTRE 59 TOTE BUILDING COMMUNITY SPACE 59	ALEXANDRIA TOWN HALL	58
BROWN ST, NEWTOWN 59 CLIFF NOBLE CENTRE 59 DARLINGHURST COMMUNITY SPACE 60 EAST SYDNEY COMMUNITY ARTS CENTRE 60 ERSKINEVILLE TOWN HALL 58 GLEBE TOWN HALL 58 HAROLD PARK TRAMSHED COMMUNITY SPACE 60 HARRY JENSEN CENTRE 59 JOSEPH SARGEANT CENTRE 59 MARY MCDONALD CENTRE 59 PETER FORSYTHE AUDITORIUM 59 REDFERN OVAL COMMUNITY ROOM 59 REDFERN TOWN HALL 58 119 REDFERN ST REDFERN 60 REG MURPHY CENTRE 59 RON WILLIAMS CENTRE 59 ST HELENS CENTRE 59 SYDNEY PARK CYCLING CENTRE 59 SYDNEY PARK CYCLING CENTRE 59 SYDNEY PARK PAVILION (ALAN DAVIDSON FACILITY) 59 THE REX CENTRE 59 TOTE BUILDING COMMUNITY SPACE 59	BENLEDI COMMUNITY ROOM	59
CLIFF NOBLE CENTRE DARLINGHURST COMMUNITY SPACE EAST SYDNEY COMMUNITY ARTS CENTRE ERSKINEVILLE TOWN HALL S8 GLEBE TOWN HALL HAROLD PARK TRAMSHED COMMUNITY SPACE HARRY JENSEN CENTRE JOSEPH SARGEANT CENTRE MARY MCDONALD CENTRE PETER FORSYTHE AUDITORIUM S9 REDFERN OVAL COMMUNITY ROOM REDFERN TOWN HALL 119 REDFERN ST REDFERN 60 REG MURPHY CENTRE 59 ROBYN KEMMIS RESERVE COMMUNITY SPACE 60 RON WILLIAMS CENTRE 59 ST HELENS CENTRE 59 SYDNEY PARK CYCLING CENTRE 59 THE REX CENTRE 59 TOTE BUILDING COMMUNITY SPACE 59 TOTE BUILDING COMMUNITY SPACE	BOOLER CENTRE	59
DARLINGHURST COMMUNITY SPACE EAST SYDNEY COMMUNITY ARTS CENTRE ERSKINEVILLE TOWN HALL 58 GLEBE TOWN HALL HAROLD PARK TRAMSHED COMMUNITY SPACE HARRY JENSEN CENTRE 59 JOSEPH SARGEANT CENTRE 59 MARY MCDONALD CENTRE 59 PETER FORSYTHE AUDITORIUM 59 REDFERN OVAL COMMUNITY ROOM 59 REDFERN TOWN HALL 19 REDFERN ST REDFERN 60 ROWN KEMMIS RESERVE COMMUNITY SPACE 60 RON WILLIAMS CENTRE 59 ST HELENS CENTRE 59 SYDNEY PARK CYCLING CENTRE 59 TOTE BUILDING COMMUNITY SPACE 59 TOTE BUILDING COMMUNITY SPACE	BROWN ST, NEWTOWN	59
EAST SYDNEY COMMUNITY ARTS CENTRE ERSKINEVILLE TOWN HALL GLEBE TOWN HALL 58 HAROLD PARK TRAMSHED COMMUNITY SPACE HARRY JENSEN CENTRE JOSEPH SARGEANT CENTRE 59 MARY MCDONALD CENTRE 59 PETER FORSYTHE AUDITORIUM 59 REDFERN OVAL COMMUNITY ROOM 59 REDFERN TOWN HALL 58 119 REDFERN ST REDFERN 60 ROM WILLIAMS CENTRE 59 ST HELENS CENTRE 59 SYDNEY PARK CYCLING CENTRE 59 TOTE BUILDING COMMUNITY SPACE 59 TOTE BUILDING COMMUNITY SPACE	CLIFF NOBLE CENTRE	59
ERSKINEVILLE TOWN HALL 58 GLEBE TOWN HALL 58 HAROLD PARK TRAMSHED COMMUNITY SPACE 60 HARRY JENSEN CENTRE 59 JOSEPH SARGEANT CENTRE 59 MARY MCDONALD CENTRE 59 PETER FORSYTHE AUDITORIUM 59 REDFERN OVAL COMMUNITY ROOM 59 REDFERN TOWN HALL 58 119 REDFERN ST REDFERN 60 REG MURPHY CENTRE 59 ROBYN KEMMIS RESERVE COMMUNITY SPACE 60 RON WILLIAMS CENTRE 59 ST HELENS CENTRE 59 SYDNEY PARK CYCLING CENTRE 60 SYDNEY PARK PAVILION (ALAN DAVIDSON FACILITY) 59 THE REX CENTRE 59 TOTE BUILDING COMMUNITY SPACE 59	DARLINGHURST COMMUNITY SPACE	60
GLEBE TOWN HALL HAROLD PARK TRAMSHED COMMUNITY SPACE HARRY JENSEN CENTRE JOSEPH SARGEANT CENTRE MARY MCDONALD CENTRE PETER FORSYTHE AUDITORIUM S9 REDFERN OVAL COMMUNITY ROOM S9 REDFERN TOWN HALL S8 119 REDFERN ST REDFERN 60 REG MURPHY CENTRE FORSYN KEMMIS RESERVE COMMUNITY SPACE RON WILLIAMS CENTRE S7 ST HELENS CENTRE SYDNEY PARK CYCLING CENTRE SYDNEY PARK PAVILION (ALAN DAVIDSON FACILITY) THE REX CENTRE TOTE BUILDING COMMUNITY SPACE	EAST SYDNEY COMMUNITY ARTS CENTRE	60
HAROLD PARK TRAMSHED COMMUNITY SPACE HARRY JENSEN CENTRE JOSEPH SARGEANT CENTRE MARY MCDONALD CENTRE PETER FORSYTHE AUDITORIUM S9 REDFERN OVAL COMMUNITY ROOM REDFERN TOWN HALL 119 REDFERN ST REDFERN REG MURPHY CENTRE ROBYN KEMMIS RESERVE COMMUNITY SPACE RON WILLIAMS CENTRE S7 ST HELENS CENTRE SYDNEY PARK CYCLING CENTRE SYDNEY PARK PAVILION (ALAN DAVIDSON FACILITY) THE REX CENTRE 59 TOTE BUILDING COMMUNITY SPACE	ERSKINEVILLE TOWN HALL	58
HARRY JENSEN CENTRE 59 JOSEPH SARGEANT CENTRE 59 MARY MCDONALD CENTRE 59 PETER FORSYTHE AUDITORIUM 59 REDFERN OVAL COMMUNITY ROOM 59 REDFERN TOWN HALL 58 119 REDFERN ST REDFERN 60 REG MURPHY CENTRE 59 ROBYN KEMMIS RESERVE COMMUNITY SPACE 60 RON WILLIAMS CENTRE 59 ST HELENS CENTRE 59 SYDNEY PARK CYCLING CENTRE 60 SYDNEY PARK PAVILION (ALAN DAVIDSON FACILITY) 59 THE REX CENTRE 59 TOTE BUILDING COMMUNITY SPACE 59	GLEBE TOWN HALL	58
JOSEPH SARGEANT CENTRE 59 MARY MCDONALD CENTRE 59 PETER FORSYTHE AUDITORIUM 59 REDFERN OVAL COMMUNITY ROOM 59 REDFERN TOWN HALL 58 119 REDFERN ST REDFERN 60 REG MURPHY CENTRE 59 ROBYN KEMMIS RESERVE COMMUNITY SPACE 60 RON WILLIAMS CENTRE 59 ST HELENS CENTRE 59 SYDNEY PARK CYCLING CENTRE 60 SYDNEY PARK PAVILION (ALAN DAVIDSON FACILITY) 59 THE REX CENTRE 59 TOTE BUILDING COMMUNITY SPACE 59	HAROLD PARK TRAMSHED COMMUNITY SPACE	60
MARY MCDONALD CENTRE 59 PETER FORSYTHE AUDITORIUM 59 REDFERN OVAL COMMUNITY ROOM 59 REDFERN TOWN HALL 58 119 REDFERN ST REDFERN 60 REG MURPHY CENTRE 59 ROBYN KEMMIS RESERVE COMMUNITY SPACE 60 RON WILLIAMS CENTRE 59 ST HELENS CENTRE 59 SYDNEY PARK CYCLING CENTRE 60 SYDNEY PARK PAVILION (ALAN DAVIDSON FACILITY) 59 THE REX CENTRE 59 TOTE BUILDING COMMUNITY SPACE 59	HARRY JENSEN CENTRE	59
PETER FORSYTHE AUDITORIUM 59 REDFERN OVAL COMMUNITY ROOM 59 REDFERN TOWN HALL 58 119 REDFERN ST REDFERN 60 REG MURPHY CENTRE 59 ROBYN KEMMIS RESERVE COMMUNITY SPACE 60 RON WILLIAMS CENTRE 59 ST HELENS CENTRE 59 SYDNEY PARK CYCLING CENTRE 60 SYDNEY PARK PAVILION (ALAN DAVIDSON FACILITY) 59 THE REX CENTRE 59 TOTE BUILDING COMMUNITY SPACE 59	JOSEPH SARGEANT CENTRE	59
REDFERN OVAL COMMUNITY ROOM 59 REDFERN TOWN HALL 58 119 REDFERN ST REDFERN 60 REG MURPHY CENTRE 59 ROBYN KEMMIS RESERVE COMMUNITY SPACE 60 RON WILLIAMS CENTRE 59 ST HELENS CENTRE 59 SYDNEY PARK CYCLING CENTRE 60 SYDNEY PARK PAVILION (ALAN DAVIDSON FACILITY) 59 THE REX CENTRE 59 TOTE BUILDING COMMUNITY SPACE 59	MARY MCDONALD CENTRE	59
REDFERN TOWN HALL 58 119 REDFERN ST REDFERN 60 REG MURPHY CENTRE 59 ROBYN KEMMIS RESERVE COMMUNITY SPACE 60 RON WILLIAMS CENTRE 59 ST HELENS CENTRE 59 SYDNEY PARK CYCLING CENTRE 60 SYDNEY PARK PAVILION (ALAN DAVIDSON FACILITY) 59 THE REX CENTRE 59 TOTE BUILDING COMMUNITY SPACE 59	PETER FORSYTHE AUDITORIUM	59
119 REDFERN ST REDFERN REG MURPHY CENTRE ROBYN KEMMIS RESERVE COMMUNITY SPACE RON WILLIAMS CENTRE ST HELENS CENTRE SYDNEY PARK CYCLING CENTRE SYDNEY PARK PAVILION (ALAN DAVIDSON FACILITY) THE REX CENTRE TOTE BUILDING COMMUNITY SPACE 60 59	REDFERN OVAL COMMUNITY ROOM	59
REG MURPHY CENTRE ROBYN KEMMIS RESERVE COMMUNITY SPACE RON WILLIAMS CENTRE ST HELENS CENTRE SYDNEY PARK CYCLING CENTRE SYDNEY PARK PAVILION (ALAN DAVIDSON FACILITY) THE REX CENTRE TOTE BUILDING COMMUNITY SPACE 59	REDFERN TOWN HALL	58
ROBYN KEMMIS RESERVE COMMUNITY SPACE RON WILLIAMS CENTRE ST HELENS CENTRE SYDNEY PARK CYCLING CENTRE SYDNEY PARK PAVILION (ALAN DAVIDSON FACILITY) THE REX CENTRE TOTE BUILDING COMMUNITY SPACE 60 59	119 REDFERN ST REDFERN	60
RON WILLIAMS CENTRE 59 ST HELENS CENTRE 59 SYDNEY PARK CYCLING CENTRE 60 SYDNEY PARK PAVILION (ALAN DAVIDSON FACILITY) 59 THE REX CENTRE 59 TOTE BUILDING COMMUNITY SPACE 59	REG MURPHY CENTRE	59
ST HELENS CENTRE 59 SYDNEY PARK CYCLING CENTRE 60 SYDNEY PARK PAVILION (ALAN DAVIDSON FACILITY) 59 THE REX CENTRE 59 TOTE BUILDING COMMUNITY SPACE 59	ROBYN KEMMIS RESERVE COMMUNITY SPACE	60
ST HELENS CENTRE 59 SYDNEY PARK CYCLING CENTRE 60 SYDNEY PARK PAVILION (ALAN DAVIDSON FACILITY) 59 THE REX CENTRE 59 TOTE BUILDING COMMUNITY SPACE 59		59
SYDNEY PARK CYCLING CENTRE 60 SYDNEY PARK PAVILION (ALAN DAVIDSON FACILITY) 59 THE REX CENTRE 59 TOTE BUILDING COMMUNITY SPACE 59	ST HELENS CENTRE	
SYDNEY PARK PAVILION (ALAN DAVIDSON FACILITY) THE REX CENTRE TOTE BUILDING COMMUNITY SPACE 59		
THE REX CENTRE 59 TOTE BUILDING COMMUNITY SPACE 59		
TOTE BUILDING COMMUNITY SPACE 59	·	

Description	Page
COMMUNITY PROGRAMS & SERVICES	
CITY SPACES PROGRAMS AND ACTIVITIES	106
COMMUNITY BUS SCHEME	105
COMMUNITY SERVICES	
ACTIVITY / COMMUNITY CENTRE MEALS	104
MEALS ON WHEELS SERVICE	104
CONSTRUCTION REGULATION	
BARRICADES	26
CRANE OPERATIONS	26
HOARDINGS AND HOISTING	25
HOISTING	25
OTHER PERFORMANCE BONDS	27
TEMPORARY FOOTPATH CROSSINGS	27
TEMPORARY WORKS	27
WASTE CONTAINERS ON THE PUBLIC WAY - section 68 of the LGA Act 1993	27
WORKS ZONES	28
CREATIVE PROGRAMS	
IDEAS LAB, DARLING SQUARE LIBRARY	97
PINE STREET CREATIVE ARTS CENTRE	95
DONATION OF TREES AND PARKS ASSETS	
DONATION OF TREES AND PARKS ASSETS	94
DRIVEWAY, ROADWAY, FOOTWAY AND KERB AND GUTTER CHARGES WHERE WORKS ARE	
PERFORMED BY THE APPLICANT OR THEIR CONTRACTOR	
DRIVEWAY FEES	38
ROADWAY, FOOTWAY, KERB & GUTTER FEES	38
EVENTS	
EVENT PARTICIPATION	109
EVENT TICKETING	109
HIRE OF EVENT ASSETS	109
SALE OF EVENT ITEMS (INCLUDING BANNERS)	109
<u> </u>	
FILMING	
FILMING AND STILL PHOTOGRAPHY ON COUNCIL STREETS, PARKS AND OPEN SPACES	55
THE WIND OTHER THOTOGRAM THE ON COUNTRIES OF EACH MODE	
FILMING AT COMMUNITY FACILITIES	
COMMERCIAL FILMING/PHOTOSHOOTS	70
COMMENCIAL FIEMING/FFICTOGFICOTO	
FINANCE	
FINANCE CHARGES	111
INTEREST ON OVERDUE DEBTS	111
RATES & VALUATION CERTIFICATES	111
SECURITIES SECURITIES	111
OLOGINILO	111
HISTORY DURI ICATIONS	
HISTORY PUBLICATIONS SALE OF PUBLICATIONS	101
SALE OF PUBLICATIONS	101

Description	Page
INFORMATION MANAGEMENT	
CITY RECORDS - FORMAL GIPAA APPLICATIONS	110
CITY RECORDS - INFORMAL GIPAA REQUESTS	110
SUBPOENA PROCESSING	110
LEGAL	
DOCUMENT PREPARATION	110
DOGOMENT TREFARATION	
LIBRARY HIRE	
HIRE OF LIBRARY AS A VENUE	61
HIRE OF LIBRARY MEETING/TRAINING/IT ROOMS	61
LIBRARY SERVICES	
LIBRARY MEMBERSHIP	98
LIBRARY PROGRAMS	100
LIBRARY SERVICES	99
MISCELLANEOUS SERVICES	101
MISCELLANEOUS INFRASTRUCTURE CHARGES	
MISCELLANEOUS INFRASTRUCTURE CHARGES	44
WIGGELLANE COO IN TACTIOC FORE CHARGES	
PARKING STATIONS	
GOULBURN ST PARKING STATION	49
KINGS CROSS PARKING STATION	50
PLANNING AGREEMENTS	
VOLUNTARY PLANNING AGREEMENTS	10
PLANNING ASSESSMENTS	
ADVERTISING/NOTIFICATION FEES FOR DEVELOPMENT APPLICATIONS & RE-NOTIFICATION OF	6
AMENDED DEVELOPMENT APPLICATIONS	O
AMENDED PLANS - MODIFICATION TO APPLICATION PRIOR TO DETERMINATION	6
APPLICATION FOR FOOTWAY USAGE (OUTDOOR DINING)	8
ASSESSMENT FEES FOR APPLICATIONS FOR WORKS UNDER SECTION 60 OF THE NSW HERITAGE ACT	9
1977	
CERTIFICATES UNDER SECTION 88G OF THE CONVEYANCING ACT 1919	7
DEVELOPMENT APPLICATION 3D CAD MODELLING FEES	8
DEVELOPMENT APPLICATION EXEMPTION	6
DEVELOPMENT APPLICATIONS DEVELOPMENT APPLICATIONS	7
DEVELOPMENT APPLICATIONS	1
DEVELOPMENT APPLICATIONS - EXCEPTIONS	2
DEVELOPMENT LEVIES	
DEVELOPMENT PLANS & STAGED DEVELOPMENT APPLICATIONS	
DEVELOPMENT-RELATED CONSULTATION EXTENSION OF EXPIRING CONSENTS, under the ERSA Act 1070 (continue 4.54)	8
EXTENSION OF EXPIRING CONSENTS - under the EP&A Act 1979 (section 4.54)	5 6
INTEGRATED DEVELOPMENT OR DEVELOPMENT REQUIRING CONCURRENCE UNDER THE EP&A ACT 1979	0
LAND SUBDIVISION CERTIFICATE (EP&A Act)	7
MODIFICATION OF DA - EP&A Act 1979 - section 4.55(1), section 4.55(1A), section 4.56(1)	4
MODIFICATION OF DA - EP&A Act 1979 - sections 4.55(2) & 4.56(1)	4
REQUEST FOR REVIEW OF DETERMINATION - under Division 8.2 of the EP&A Act 1979	3
STRATA TITLE SUBDIVISION (Strata Schemes Acts)	7

Description	Page
PLANNING SUPPORT	
CERTIFICATE FEES	10
DEVELOPMENT APPLICATIONS & CONSTRUCTION CERTIFICATES REGISTERS	10
PROPERTIES, ROADS AND FOOTWAYS	
COMMERCIAL FILMING IN OR ON COUNCIL BUILDINGS	31
DISTRIBUTION OR DISPLAY OF ADVERTISING MATTER, OTHER MATERIALS AND ASSOCIATED	31
STRUCTURES IN A PUBLIC PLACE	
FILLER BOX / FILLER LINES	31
FOOTWAY USAGE APPROVALS (including outdoor eateries)	29
LICENCE FOR AIRSPACE ABOVE FOOTPATHS - (Verandahs and Balconies)	29
OWNERS CONSENT FOR DEVELOPMENT APPLICATION (DA) - ON COUNCIL OWNED LAND	31
ROAD CLOSURE AND SALE	29
ROAD LEASING AND STRATUM LEASING FEES - under sections.153, 149 and 139 of the Roads Act 1993	30
SERVICE PIPELINES, CONDUITS AND CABLES LICENCE FEE (Use of Public Way)	31
STREET VENDING CONSENT - under section 139 of the Roads Act 1993	30
PUBLIC DOMAIN CHARGES	
DETERMINATION OF PUBLIC DOMAIN PLANS	36
DETERMINATION OF PUBLIC DOMAIN LEVELS AND GRADIENTS	36
DEVELOPMENT SITES / S138 ROADS ACT APPROVALS	34
SECTION 138/139 ROADS ACT 1993 - INSTALLATION OF TEMPORARY GROUND ANCHORS IN THE ROAD	37
RESERVE	0.
STORMWATER DRAINAGE CONNECTIONS	37
RECREATION / COMMUNITY CENTRES	
JUANITA NIELSEN CENTRE (WOOLLOOMOOLOO)	67
KING GEORGE V RECREATION CENTRE	68
PYRMONT COMMUNITY CENTRE	66
REDFERN COMMUNITY CENTRE	64
ULTIMO COMMUNITY CENTRE	65
REGULATORY	
BACKPACKER VEHICLES	24
BUSKING APPROVALS	22
CAT TRAP HIRE	24
COMPANION ANIMALS	23
ESSENTIAL SERVICES	22
HEALTH APPROVALS	21
HEALTH ENFORCEMENT	22
IMPOUNDED ANIMALS	24
IMPOUNDED ITEMS	24
IMPOUNDED VEHICLES	24
INSPECTION FEES	20
PREMISES NUMBERS	24
PUBLIC HEALTH ACT NOTIFICATIONS	
	21 22
REPLACEMENT PERMITS	
STREET TREE PLANTING FOR DEVELOPMENT	24
SUPPLY OF INFORMATION THE INCREATIONS	22
TREE INSPECTIONS	24

Description	Page
RESIDENT PARKING	
RESIDENT PARKING PERMITS	46
RESTORATION CHARGES FOR DRIVEWAYS, ROADWAYS, FOOTWAYS, KERB & GUTTERS WHERE	
WORKS ARE PERFORMED BY COUNCIL	
DECORATIVE PAVING	43
FOOTWAY	41
KERB & GUTTER	42
ROADWAY	39
ROAD OPENING PERMITS	
ROAD OPENING PERMITS	38
ROADS MANAGEMENT	
ACTIVITIES REQUIRING APPROVAL OF COUNCIL - under section 116(2) of the Roads Act 1993	33
MISCELLANEOUS	33
OVERSIZE AND OVER MASS VEHICLE ACCESS	33
TEMPORARY ROAD CLOSURE FOR STREET EVENTS	33
TEMPORARY ROAD CLOSURES FOR CONSTRUCTION WORKS AND MOBILE CRANES	32
USER PAYS SIGNPOSTING (excluding Works Zones)	32
STRATEGIC PLANNING	
HERITAGE FLOOR SPACE	11
PLANNING CONTROLS	11
POLICY DOCUMENTS	11
PUBLICATIONS AND INFORMATION	11
REQUEST TO PREPARE A PLANNING PROPOSAL	11
SUSTAINABILITY	
BUILDING UPGRADE FINANCE	112
GREEN VILLAGES	112
TICKET PARKING	
TICKET PARKING CHARGES	51
URBAN ANALYTICS	
ECONOMIC DEVELOPMENT	12
VENUE HIRE	
MARKETS	57
PUBLIC LIABILITY INSURANCE (ALL VENUES)	57

Description	Pricing			
DI ANNUNO ACCESCIMENTO	Code	Unit of Measure	\$ Fee	GST
PLANNING ASSESSMENTS Note: If two or more foca are poughle, the fee in a total of those fo	aa Itama mumah	ore refer to Cabadula	1 of the	
Note: If two or more fees are payable, the fee is a total of those fee Environmental Planning and Assessment Regulation 2021	es. nem numb	ers reier to scriedule	e 4 OI THE	
DEVELOPMENT APPLICATIONS				
Scale Fee - based on Estimated Cost of Work (Item 2.1)				
Up to \$5,000				
Fee	Legislative	per application	129.00	0%
\$5,001 - \$50,000				
Fee	Legislative	per application	198.00	0%
Additional Charge	Legislative	per \$1K	3.00	0%
\$50,001 - \$250,000				
Fee	Legislative	per application	380.00	0%
PlanFirst Fee	Legislative	per application	32.00	0%
Additional charge over \$50,000	Legislative	per \$1K	3.00	0%
Additional Charge over \$50,000 - PlanFirst	Legislative	per \$1K	0.64	0%
\$250,001 - \$500,000				
Fee	Legislative	per application	1196.00	0%
PlanFirst Fee	Legislative	per application	160.00	0%
Additional Charge over \$250,000	Legislative	per \$1K	1.70	0%
Additional Charge over \$250,000 - PlanFirst	Legislative	per \$1K	0.64	0%
\$500,001 - \$1,000,000				
Fee	Legislative	per application	1721.00	0%
PlanFirst Fee	Legislative	per application	320.00	0%
Additional Charge over \$500,000	Legislative	per \$1K	1.00	0%
Additional Charge over \$500,000 - PlanFirst	Legislative	per \$1K	0.64	0%
\$1,000,001 - \$10,000,000				
Fee	Legislative	per application	2418.00	0%
PlanFirst Fee	Legislative	per application	640.00	0%
Additional Charge over \$1M	Legislative	per \$1K	0.80	0%
Additional Charge over \$1M - PlanFirst	Legislative	per \$1K	0.64	0%
More than \$10,000,000				
Fee	Legislative	per application	12165.00	0%
PlanFirst Fee	Legislative	per application	6400.00	0%
Additional Charge over \$10M	Legislative	per \$1K	0.55	0%
Additional Charge over \$10M - PlanFirst	Legislative	per \$1K	0.64	0%

Description	Pricing Code	Unit of Measure	\$ Fee	GST
PLANNING ASSESSMENTS Note: If two or more fees are payable, the fee is a total of those fee Environmental Planning and Assessment Regulation 2021 DEVELOPMENT APPLICATIONS - EXCEPTIONS	es. Item numbe	ers refer to Schedule	4 of the	
(a) Application that involves works to a dwelling-house with an estimated cost of construction of \$100,000 or less (Item 2.3)	3)			
Note: Fee must not exceed DA Scale Fee Fee				
Fee	Legislative	per application	532.00	0%
Plan First Fee Applications Under \$50,000	Legislative	per \$1K	0.00	0%
Applications Over \$50,000 Applications Over \$50,000	Legislative	per \$1K	0.64	0%
(b) Application exclusively for sustainable installations less than \$2M (e.g.: rainwater tanks, solar panels, greywater treatment systems)				
Fee - currently waived by the City	Zero	per application	0.00	0%
Plan First Fee - based on cost of works, as per regular scale of DA fees above	Partial Cost	Fee	Fee	0%
(c) Development for the purpose of one or more advertisements (Item 2.2) Use the greater of the DA Scale Fee or the fee below:				
Fee	Legislative	per application	333.00	0%
Additional fee in excess of one advertisement	Legislative	per advertisement	93.00	0%
(d) Change of Use - no building work (Item 2.7) Fee	Legislative	per application	333.00	0%
(e) Designated Development (Item 3.3) (Same as DA scale fee above, plus additional fee)	La efeletica		4070.00	00/
Additional Fee	Legislative	per application	1076.00	0%
(f) Site Specific DCP's Base Application Fee	Partial Cost	per application	13040.00	0%
Review	Partial Cost	per hr or part	195.00	0%
(g) Subdivision of Land (Items 2.5 and 2.6) Note: if two or more fees are payable, the fee is a total of those				
fees Land Subdivision				
Base Fee	Legislative	per application	386.00	0%
Additional Charge	Legislative	per new lot	53.00	0%
Strata Subdivision Base Fee	Legislative	per application	386.00	0%
Additional Charge	Legislative	per application per new lot	65.00	0%
(h) State Significant Development (SSD) Applicable to the assessment of State Significant Development applications delegated from the Department of Planning, Industry and Environment.				
Fee Fees are calculated accordance with Part 15, Division 1AA of the Environmental Planning and Assessment Regulation 2000 - Fees for State significant development and State significant infrastructure.	Legislative	per application	Fee	0%

Description	Pricing			
DI ANNUNO ACCESCIMENTO	Code	Unit of Measure	\$ Fee	GST
PLANNING ASSESSMENTS Note: If two or more fees are payable, the fee is a total of those fee Environmental Planning and Assessment Regulation 2021	s. Item numb	ers refer to Schedule	4 of the	
REQUEST FOR REVIEW OF DETERMINATION -				
under Division 8.2 of the EP&A Act 1979				
(a) Application - Change of use (not involving the erection of a building, the carrying out of work or the demolition of a work or building) (Item 7.1)				
Fee	Legislative	per application	142.00	0%
(b) Application that involves works to a dwelling-house with an estimated cost of construction of \$100,000 or less (Item 7.2)			
Fee	Legislative	per application	222.00	0%
(c) Any other application (item 7.3) Estimated Cost:				
Up to \$5,000 Fee	Legislative	per application	64.00	0%
\$5,001 to \$250,000	J			
Fee	Legislative	per application	100.00	0%
Additional Fee by which the estimated cost exceeds \$5,000	Legislative	per \$1K or part	1.50	0%
\$250,001 to \$500,000				
Fee	Legislative	per application	585.00	0%
Additional Fee by which the estimated cost exceeds \$250,000 \$500,001 to \$1,000,000	Legislative	per \$1K or part	0.85	0%
Fee	Legislative	per application	833.00	0%
Additional Fee by which the estimated cost exceeds \$500,000	Legislative	per \$1K or part	0.50	0%
\$1,000,001 to \$10,000,000				
Fee	Legislative	per application	1154.00	0%
Additional Fee by which the estimated cost exceeds \$1M	Legislative	per \$1K or part	0.40	0%
More than \$10,000,000	Logialativa	nor application	FF 40, 00	00/
Fee Additional Fee by which the estimated cost exceeds \$10M	Legislative Legislative	per application per \$1K or part	5540.00 0.27	0% 0%
Request for review of decision to reject a development application under Division 8.2 of the EP&A Act 1979	Legisiative	per \$110 or part	0.27	076
(Section 8.2(1)(c) applications) (Item 7.4)				
(a) If the estimated cost of the development is less than \$100,000	Legislative	per application	64.00	0%
(b) If the estimated cost of the development is between \$100,000 and \$1M	Legislative	per application	175.00	0%
(c) If the estimated cost of the development is more than \$1M	Legislative	per application	292.00	0%
Request for review of modification application under Division 8.2 of the EP&A Act 1979 (Section 8.2(1)(b) applications) (Item 4.2) 50% of the fee that was payable in respect of the application	Legislative	per application	Fee	0%
that is the subject of review		L 2. 2660000	. 33	2,0
Additional fee where the application is required to be notified or advertised under an environmental planning instrument or a development control plan for all applications made under Division 8.2 of the EP&A Act 1979 (Item 7.7)				
(a) all applications required to be notified by letter	Legislative	per application	550.00	0%

COLLEGI	U E AE EEEA	
SCHEDI		and CHARGES 2022/23

Description	Pricing Code	Unit of Measure	\$ Fee	GST
PLANNING ASSESSMENTS				
Note: If two or more fees are payable, the fee is a total of those fee Environmental Planning and Assessment Regulation 2021	es. Item numb	ers refer to Schedule	4 of the	
MODIFICATION OF DA - EP&A Act 1979 - section 4.55(1),				
section 4.55(1A), section 4.56(1)				
S4.55(1) - (Minor error, Misdescription or Miscalculation)				
(Item 4.1)		P 4	00.00	00/
Fee (no fee charged if agreed Council error)	Legislative	per application	83.00	0%
S4.55(1A) & S4.56(1) - (Minor Environmental Impact) (Item 4.2)			-	00/
Fee = 50% of original DA application fee, up to maximum fee of \$754.00	Legislative	per application	Fee	0%
S4.55 (1A) - (Change to Plan of Management) (Item 4.2) Note: Applies to small retail premises, or licensed premises with a capacity of 120 persons or less				
Fee = 50% of original application fee, up to a maximum fee of \$360.00	Legislative	per application	Fee	0%
MODIFICATION OF DA - EP&A Act 1979 - sections 4.55(2) & 4.56 Note: Fees for section 4.55 modifications are based on the original application for which consent was given (a) Application - original scale fee less than \$100 (Item 4.2) Fee = 50% of Original Application Fee	6(1) Legislative	per application	Fee	0%
ree = 30 % or Original Application ree	Legislative	per application	1 66	0 70
(b) Application - change of use (no building works) (Item 4.2) Fee = 50% of Original Application Fee	Legislative	per application	Fee	0%
(c) Application involves works to a dwelling-house with an estimated cost of construction of \$100,000 or less (Item 4.4)	La adala di sa		000.00	00/
Fee	Legislative	per application	222.00	0%
(d) Application - extension of hours only (Item 4.2) Note: Applies to small retail premises, or licensed premises with a capacity of 120 persons or less. Fee = 50% of original application fee, up to a maximum fee of \$360.00	Legislative	per application	Fee	0%
(e) Application – modify entertainment sound management conditions only (Item 4.2) Note: applies to licensed premises with a capacity of 120 persons or less, and dedicated live music venues with a capacity of 250 persons or less (subject to the relevant sound management provisions of the DCP)			_	
Fee = 50% of original application fee, up to a maximum fee of \$360.00	Legislative	per application	Fee	0%

Description	Pricing Code	Unit of Measure	\$ Fee	GST
PLANNING ASSESSMENTS				
Note: If two or more fees are payable, the fee is a total of those fee Environmental Planning and Assessment Regulation 2021	s. Item numb	ers refer to Schedule	4 of the	
MODIFICATION OF DA - EP&A Act 1979 - sections 4.55(2) & 4.56	<u>(1)</u>			
Note: Fees for section 4.55 modifications are based on the original application for which consent was given				
(f) All other cases (Item 4.5)				
Estimated Cost:				
Up to \$5,000 Fee	Logiclativo	ner application	64.00	0%
	Legislative	per application	04.00	0 /6
\$5,001 to \$250,000 Fee	Logiclativo	nor application	99.00	0%
Additional Fee where the estimated cost exceeds \$5,000	Legislative Legislative	per application per \$1K or part	1.50	0%
. ,	Legislative	ροι ψτιν οι ραιτ	1.00	0 70
\$250,001 to \$500,000 Fee	Legislative	per application	585.00	0%
Additional Fee where the estimated cost exceeds \$250,000	Legislative	per \$1K or part	0.85	0%
\$500,001 to \$1,000,000	_0g.0.a	ρο. φτο. ρατ	0.00	• 70
Fee	Legislative	per application	833.00	0%
Additional Fee where the estimated cost exceeds \$500,000	Legislative	per \$1K or part	0.50	0%
\$1,000,001 to \$10,000,000	3	1 - 1 - 1 - 1		
Fee	Legislative	per application	1154.00	0%
Additional Fee where the estimated cost exceeds \$1M	Legislative	per \$1K or part	0.40	0%
More than \$10,000,000	_			
Fee	Legislative	per application	5540.00	0%
Additional Fee where the estimated cost exceeds \$10M	Legislative	per \$1K or part	0.27	0%
Additional fee where the application is required to be				
notified or advertised under an environmental planning				
instrument or a development control plan for applications made under s4.55(2) or 4.56(1) of the EP&A Act 1979 (Item 4.6)				
(a) all applications required to be notified by letter only	Legislative	per application	550.00	0%
(a) all applications required to be notified by lotter only	Logiolativo	por application	000.00	070
EXTENSION OF EXPIRING CONSENTS - under the EP&A Act				
1979 (section 4.54)				
Family Residential House Fee	Full Cost	per application	60.00	0%
	i uli Cost	per application	00.00	0 70
Other than Single Family Residential Home Fee	Full Cost	per hour	185.00	00/
ree	Full Cost	per hour	105.00	0%
DEVELOPMENT PLANS & STAGED DEVELOPMENT				
<u>APPLICATIONS</u>				
Development Plan/Stage 1 Development Application - 60% of DA Fee (Item 2.1)				
Fee	Legislative	per application	Fee	0%
	- J	1		-,-
Applications resulting from approved Stage 1 DA or Development Plan (Item 2.1)				
Fee = 40% of DA fee	Legislative	per application	Fee	0%
The total combined fees payable for staged development	-			
applications must equal the fee payable as if a single				
application was required.				

COLLEDING OF FEED and	CHARGE	C 0000/00		
SCHEDULE OF FEES and	CHARGE	S 2022/23		
Description	Pricing	Half of Managemen	6 F	ООТ
PLANNING ASSESSMENTS	Code	Unit of Measure	\$ Fee	GST
Note: If two or more fees are payable, the fee is a total of those fe	es Item numb	ers refer to Schedule	4 of the	
Environmental Planning and Assessment Regulation 2021	oo. nom namo	ord rordr to dorrougho	7 07 1170	
INTEGRATED DEVELOPMENT OR DEVELOPMENT				
REQUIRING CONCURRENCE UNDER THE EP&A ACT 1979				
Note: a Development can be Integrated as well as Required Concurrence				
Fee to Concurrence Authority (paid via NSW Planning				
Portal) (Item 3.2)	Landalathia		074.00	00/
Fee	Legislative	per authority	374.00	0%
Additional fee to Council (Item 3.1)				
Fee	Legislative	per application	164.00	0%
Additional fee for each Approved Body (paid via NSW Planning Portal) (Item 3.1)				
Fee	Legislative	per application	374.00	0%
ADVERTISING/NOTIFICATION FEES FOR DEVELOPMENT APPLICATIONS & RE-NOTIFICATION OF AMENDED DEVELOPMENT APPLICATIONS Notification Fee (Item 3.8 and 4.6) (a) Applications notified by letter only (b) Application for Outdoor Dining	Partial Cost Partial Cost	per application per application	550.00 100.00	0% 0%
Designated Development (Item 3.5)				
Fee	Legislative	per application	2596.00	0%
Advertising of Integrated Development (Item 3.6 and 4.6) Fee	Legislative	per application	550.00	0%
Advertising of Development Plan/Stage 1 DA (Item 4.6) Fee	Legislative	per application	1200.00	0%
Notification or Advertising of Development Applications over \$10 million (Item 3.8)				
Fee	Legislative	per application	1200.00	0%
AMENDED PLANS - MODIFICATION TO APPLICATION PRIOR TO DETERMINATION				
Minor Amendment - 25% of the original DA fee	Partial Cost	per application	Fee	0%
Major Amendment - 50% of the original DA fee	Partial Cost	per application	Fee	0%

DEVELOPMENT APPLICATION EXEMPTION

Heritage Works

Other

Works to Single Dwelling

Fees and Charges 2022/23 Fees 6

Zero

Partial Cost

0.00

255.00

per application

per application

0%

0%

	^	
		GES 2022/23
SI FEILL	1 F 1 F F F F S	

Description	Pricing			
DI ANNINO ACCECCMENTO	Code	Unit of Measure	\$ Fee	GST
PLANNING ASSESSMENTS Note: If two or more fees are payable, the fee is a total of those fee	s Item numh	ners refer to Schedule	4 of the	
Environmental Planning and Assessment Regulation 2021	o. nom namo	ord rolor to deriodale	7 07 1170	
STRATA TITLE SUBDIVISION (Strata Schemes Acts)				
Application fee				
plus additional fee				
Fee	Market	per application	600.00	0%
Additional Fee per Lot				
1-10 lots	Market	per lot	600.00	0%
11-50 lots (fee per lot, plus total fee for 10 lots)	Market	per lot	430.00	0%
More than 50 lots (fee per lot, plus total fee for 50 lots)	Market	per lot	210.00	0%
Certificate of Conversion				
Fee	Market	per application	500.00	10%
Termination of Strata Scheme				
Fee	Market	per application	770.00	10%
Re-execution of Strata Plan				
Fee - minimum fee (five sheets) - \$400.00	Market	per sheet	80.00	0%
Privately Certified Subdivision				
Section 88B Instrument approval	Market	per application	380.00	0%
LAND SUBDIVISION CERTIFICATE - EP&A Act 1979				
Land Subdivision - Road Dedication to Council Only	70.00	nor application	0.00	00/
Fee	Zero	per application	0.00	0%
Land Subdivision - Other				
Application Fee, plus additional fee	Market	per application	610.00	0%
Additional Fee For each new lot - waived for minor boundary adjustments	Market	per lot	610.00	0%
between single dwellings	Market	perior	610.00	0 /6
Re-execution of Subdivision Plan Fee - minimum fee (five sheets) - \$400.00	Market	per sheet	80.00	0%
Tee minimum ree (iive sheets) \$\psi +00.00	Warket	per sneet	00.00	070
<u>DEVELOPMENT LEVIES</u>				
As per contributions plans adopted by Council				
Contributions plans set out how contributions required under				
Sections 7.11 and 7.12 of the Environmental Planning and Assessment Act 1979 and Section 61 of the City of Sydney Act				
1988 are levied.				
Fee	Full Cost	Per Plan	Fee	0%
CERTIFICATES LINDER SECTION ORS OF THE				
CERTIFICATES UNDER SECTION 88G OF THE CONVEYANCING ACT 1919				
S88G Certificate				
Fee	Legislative	per certificate	10.00	0%
S88G Certificate (requiring inspection)				
Fee	Legislative	per certificate	35.00	0%
	- 9	1		-,-
<u>DEVELOPMENT APPLICATION REGISTER -</u> <u>under the EP&A Act 1979 (section 4.58)</u>				
Viewing	_	_		
Fee	Zero	per viewing	0.00	0%

COLIEDII		DOEC 9099/99	•
-SC.FIE I II I		RGFS 2022/23	١.

Description	Pricing				
	Code	Unit of Measure	\$ Fee	GST	
PLANNING ASSESSMENTS					
Note: If two or more fees are payable, the fee is a total of those fees. Item numbers refer to Schedule 4 of the					
Environmental Planning and Assessment Regulation 2021					
DEVELOPMENT APPLICATION 3D CAD MODELLING FEES					
Development applications requiring 3D models					
3D Modelling Fee	Partial Cost	per application	1250.00	0%	
Access to City Model for commercial photography					
Fee	Full Cost	per hr or	115.00	0%	
		part thereof			
APPLICATION FOR FOOTWAY LIGACE (OUTDOOR DINING)					
APPLICATION FOR FOOTWAY USAGE (OUTDOOR DINING)					
Assessment for Footway Usage Fee	Zero	per application	0.00	0%	
1 66	2610	per application	0.00	0 70	
Notification for Footway Usage					
Fee	Zero	per application	0.00	0%	
Extension of an existing approved Footway Usage Area, for					
a trial period (up to 12 months) by Resolution of Council					
Planning Assessment, Notification, Footway Usage Rental (for	Zero	per application	0.00	0%	
extended area only) and Administration fees					
DEVELOPMENT BELATED CONOULTATION					
DEVELOPMENT-RELATED CONSULTATION DA Balance de Branche de America					
DA Related Professional Advice, Research & Analysis	Full Coot	nor br or nort	225.00	100/	
Consultation - per Council Officer	Full Cost	per hr or part	225.00	10%	
Design Advisory Panel					
Pre-Lodgement Consultation with Design Advisory Panel	Market	per application	1040.00	10%	
Residential Subcommittee					

Description Pricing

Code Unit of Measure \$ Fee GST

PLANNING ASSESSMENTS

Note: If two or more fees are payable, the fee is a total of those fees. Item numbers refer to Schedule 4 of the Environmental Planning and Assessment Regulation 2021

ASSESSMENT FEES FOR APPLICATIONS FOR WORKS UNDER SECTION 60 OF THE NSW HERITAGE ACT 1977

The estimated cost of carrying out an activity is the reasonable cost (estimated on the basis of prices current when the application is made) of carrying out the activity as referred to in the application

Scale Fee - based on estimated cost of activity Up to \$100,000				
Owner-occupied private dwelling	Legislative	per application	150.00	0%
Property other than owner-occupied private dwelling	Legislative	per application	300.00	0%
\$100,000 to \$500,000				
Fee	Legislative	per application	400.00	0%
Additional Charge over \$100,000	Legislative	per \$100k or part thereof	25.00	0%
\$500,000 to \$1,000,000				
Fee	Legislative	per application	500.00	0%
Additional Charge over \$500,000	Legislative	per \$100k or part thereof	100.00	0%
\$1,000,000 to \$2,000,000				
Fee	Legislative	per application	1000.00	0%
Additional Charge over \$1M	Legislative	per \$100k or part thereof	50.00	0%
\$2,000,000 to \$5,000,000				
Fee	Legislative	per application	1500.00	0%
Additional Charge over \$2M	Legislative	per \$100k or part thereof	33.33	0%
\$5,000,000 to \$10,000,000				
Fee	Legislative	per application	2500.00	0%
Additional Charge over \$5M	Legislative	per \$100k or part thereof	10.00	0%
More than \$10,000,000				
Fee	Legislative	per application	3000.00	0%
Additional Charge over \$10M	Legislative	per \$100k or part thereof	10.00	0%

CCHEDI	and CIIAI	RGES 2022/23
		K(9ES /11////

Description	Pricing			
	Code	Unit of Measure	\$ Fee	GST
PLANNING SUPPORT				
CERTIFICATE FEES				
Section 10.7(2) - EP&A Act 1979				
Fee	Legislative	per certificate	53.00	0%
Section 10.7(2) and (5) - EP&A Act 1979				
Fee	Legislative	per certificate	80.00	0%
Additional fee for 24 hr production				
available through Town Hall House only				
Fee	Full Cost	per certificate	151.00	0%
Copy of S10.7 Certificate				
Fee	Legislative	per certificate	21.00	0%
Certificate as to orders (former s121ZP EP&A Act 1979,				
s735A - LGA Act 1993)				
Fee	Partial Cost	per certificate	133.00	0%
DEVELOPMENT APPLICATIONS & CONSTRUCTION				
CERTIFICATES REGISTERS				
Hardcopy/Printout				
Current Year - monthly issue	Full Cost	per issue	62.00	0%
Current Year - 26 fortnightly issues (annual subscription)	Full Cost	annual	443.00	0%
PLANNING AGREEMENTS				
VOLUNTARY PLANNING AGREEMENTS				
Administration Costs Reimbursement				
Reimbursement of costs associated with the preparation and	Partial Cost	per agreement	880.00	0%
execution of a Planning Agreement	. aa. Coor	por agroomom	000.00	0,0
Reimbursement of costs associated with the preparation and	Partial Cost	per agreement	440.00	0%
execution of a Deed of Variation of a Planning Agreement		. •		

SCHEDULE OF FEES and CHARGES 2022/23				
Description	Pricing Code	Unit of Measure	\$ Fee	GST
STRATEGIC PLANNING				
HERITAGE FLOOR SPACE				
Registration of Heritage Floor Space (including final				
inspection)	Full Coot	nor transaction	700.00	00/
Fee	Full Cost	per transaction	788.00	0%
Transaction (change of owner/sale) Fee	Full Cost	per transaction	479.00	0%
Heritage Floor Space Application				
Fee to be charged for the assessment of an application for the awarding of heritage floor space that is not accompanied by a development application. This fee is applicable to applications for the awarding of heritage floor space of greater than 500 square metres only.				
Application Fee	Partial Cost	per application	11832.00	0%
REQUEST TO PREPARE A PLANNING PROPOSAL				
Major Application				
Fee	Full Cost	each	155700.00	0%
Minor Application				
Minor Application Fee	Full Cost	each	18870.00	0%
1 66	i dii Oost	Caon	10070.00	070
PLANNING CONTROLS Reports, Studies and Reviews Miscellaneous Reports, Studies and Reviews	Partial Cost	each	38.00	0%
·				
Sydney LEP & DCP Sydney LEP 2012 and Sydney DCP 2012 documents are available for sale to ratepayers at a 50% discount.				
Sydney LEP 2012	Full Cost	each	234.00	0%
Sydney DCP 2012	Full Cost	each	423.00	0%
Both Sydney LEP 2012 and Sydney DCP 2012	Full Cost	each	609.00	0%
Sydney LEP 2012 (without maps)	Full Cost	each	49.00	0%
Sydney DCP 2012 (without maps)	Full Cost	each	245.00	0%
Sydney LEP 2012 or Sydney DCP 2012 - A3 Maps	Full Cost	per map	183.00	0%
All Other LEPs (text), Draft LEPs, DCPs, Miscellaneous Planning Codes, Policies etc.				
Fee	Market	each	37.40	0%
PUBLICATIONS AND INFORMATION Certified Copy of Document				
Map or Plan (s10.8(2), EP&A Act 1979)	Legislative	each	54.00	0%
Individual Colour Zoning or Other Maps				
A3 size (On Application)	Market	per map	24.50	0%
A1 size (On Application)	Market	per map	48.00	0%
POLICY DOCUMENTS City of Sydney Development Contributions Plan 2015, Central Sydney Development Contributions Plan 2020, or Central Sydney Development Contributions Plan 2013 Fee	Full Cost	each	34.00	0%
Other Contributions Plans	Full Cost	each	34.00	Λ0/-

Fee

Full Cost

34.00

each

0%

Description	Dulalas			
Description	Pricing Code	Unit of Measure	\$ Fee	GST
URBAN ANALYTICS			<u> </u>	
ECONOMIC DEVELOPMENT				
Data Requests (Information from existing databases)	_			
Viewing	Zero	per page	0.00	0%
Photocopying - A4 copies	Market	per page	2.00	0%
City of Sydney Floor Space and Employment Census				
Summary (printout)	Partial Cost	each	69.00	0%
Summary (Discount rate for residents, pensioners and students)	Partial Cost	each	36.00	0%
Standard Reports	Partial Cost	each	30.00	0%
Standard Reports (Discount rate for residents, pensioners and students)	Partial Cost	each	15.00	0%
Customised Reports				
For each customised report over 1,000 records, a data preparation time charge, and a charge based on the number of records will apply. The charge based on the number of records is cumulative per organisation, per financial year.				
Preparation Time				
Customised Reports (per hour of preparation time)	Market	per hour	202.00	0%
Customised Reports (Discount rate for residents, pensioners and students)	Market	per hour	67.00	0%
Between 1,000 records and 1,999 records (5 Fields)				
Fee	Market	per record	6.50	0%
Between 2,001 records and 11,999 records (5 Fields)				
Fee plus	Market	per application	13000.00	0%
Per record - over 2,000 records, up to 12,000 records	Market	per record	2.60	0%
More than 12,000 records (5 Fields)				
Fee plus	Market	per application	39000.00	0%
Per record - over 12,000 records	Market	per record	0.50	0%
Data Mapping				
Data Mapping	Market	each	60.00	0%
City Business Workshops In the event of the City of Sydney organising a City Business workshop, the direct costs associated with this workshop may be charged to the organisation or workshop attendee. Ticket Fee	Market	per person	0.00 -	10%
		F F 0.00	100.00	. 0 , 0

Description	Pricing			
	Code	Unit of Measure	\$ Fee	GST
BUILDING				
BUILDING CERTIFICATES - EP&A ACT 1979				
Note: Includes initial inspection				
s6.26 - Class I and X Buildings Fee	Legislative	per dwelling	250.00	0%
Additional Inspection Fee (capped at 1 inspection fee)	Legislative	per application	90.00	0%
s6.26 - Other Classes				
Less than 200 m2 floor area	Legislative	per application	250.00	0%
Additional Inspection Fee (capped at 1 inspection fee)	Legislative	per application	90.00	0%
Greater than 200 m2, and up to 2,000 m2 floor area				
Fee	Legislative	per application	250.00	0%
Additional charge over 200 m2	Legislative	per m2	0.50	0%
Additional Inspection Fee (capped at 1 inspection fee)	Legislative	per application	90.00	0%
Greater than 2,000 m2 floor area				
Fee	Legislative	per application	1165.00	0%
Additional charge over 2,000 m2	Legislative	per m2	0.07	0%
Additional Inspection Fee (capped at 1 inspection fee)	Legislative	per application	90.00	0%
Part of Building Only				
With external wall only involving more than 1 Building inspection	Legislative	per application	250.00	0%
Additional Inspection Fee (capped at 1 inspection fee)	Legislative	per application	90.00	0%
Where a Building Certificate Application involves Unauthorised Works (not exceeding application fee for a DA and CC) Note: The applicable Development Application fees and/or Construction Certificate fees are payable for unauthorised works. (refer to the relevant fee within the Schedule of Fees and				
Charges).				
Construction Certificate Fee (refer to the Schedule of Fees and Charges for Construction Certificate Applications)	Market	per application	Fee + GST	10%
Development Application Fee (refer to the Schedule of Fees and Charges for Development Applications)	Legislative	per application	Fee	0%

SCHEDULE OF FEES and C	HARGE	S 2022/23		
Description	Pricing Code	Unit of Measure	\$ Fee	GST
BUILDING	Code	Offic Of Measure	р гее	331
CONSTRUCTION CERTIFICATE OR COMPLYING				
DEVELOPMENT CERTIFICATE UNDER EP&A ACT 1979				
Class 1a & 1b Residential Buildings				
Cost of Work				
Up to \$5,000	Market	per application	630.00	10%
\$5,000 to \$10,000	Market	per application	745.00	10%
\$10,000 to \$100,000	Market	per application	1000.00	10%
\$100,000 to \$250,000	Market	per application	1765.00	10%
Exceeding \$250,000				
Base Fee plus	Market	per application	1765.00	10%
Additional fee for amounts greater than \$250,000	Market	per 1K	3.60	10%
Class 2-9 Buildings and other Infrastructure Works, Signs and Subdivision Works (all class 10's) not related to Residential Dwellings Cost of Work				
Up to \$10,000	Market	per application	1000.00	10%
\$10,001 - \$100,000		F 21 2 P P 1 1 1 1 1 1 1 1 1 1 1 1 1 1 1		
Fee	Market	per application	1000.00	10%
Additional charge over \$10,000	Market	per 1K	8.50	10%
\$100,001 to \$500,000		P		
Fee	Market	per application	1820.70	10%
Additional charge over \$100,000	Market	per 1K	4.82	10%
\$500,001 to \$1,000,000		,		
Fee	Market	per application	3815.00	10%
Additional charge over \$500,000	Market	per 1K	3.58	10%
Exceeding \$1,000,000		•		
Fee	Market	per application	5650.00	10%
Additional charge over \$1M	Market	per 1K	2.51	10%
Construction Certificates with Performance Solution Assessment in excess of 3 Hours Applications which require referral to Fire and Rescue NSW (FRNSW) will incur an administration fee and a FRNSW fee.				
Fee	Market	per hour	237.00	10%
Administration Fee - Referral to FRNSW	Market	per application	162.00	10%
Assessment of Unauthorised Works outside scope of DA & CC Fee	Market	per hour	237.00	0%
	IVIAINEL	por nour	201.00	0 /0
Class 10a & 10b Buildings (associated with Class 1 dwellings only)				
Cost of Work				
Un to \$10,000	Market	ner application	640.00	100/

per application

per application

per application

Market

Market

Market

640.00

750.00

1000.00

10%

10%

10%

Up to \$10,000

\$10,001 to \$100,000

Exceeding \$100,000

Some Doce of Tees and C	JIIAROL	O LULLILO		
Description	Pricing			
Description .	Code	Unit of Measure	\$ Fee	GST
BUILDING				
CONSTRUCTION CERTIFICATE OR COMPLYING				
DEVELOPMENT CERTIFICATE UNDER EP&A ACT 1979 Construction Certificate or Complying Development				
Certificate - Sustainable Installations				
Applications exclusively for sustainable installations less than				
\$2 million (e.g.: rainwater tanks, solar panels, greywater treatment				
systems)	Zero	nor application	0.00	0%
Fee (Council Fees Waived)	Zeio	per application	0.00	0%
Consultancy Services				
BCA Reports Consultancy Fee - Review Prior to DA Submission/BCA Upgrade Reports or where applications are	Market	per hour	237.00	10%
required to be reviewed before determining an application for				
occupation certificate				
Other Building Related Consultancies or where older	Market	per inspection	365.00	10%
applications are required to be reviewed or unforeseen				
additional consultancy contingency fees & charges outside Principal Certifier functions				
Timopal definer functions				
AMENDMENT TO CONSTRUCTION CERTIFICATE OR				
COMPLYING DEVELOPMENT CERTIFICATE -				
under the EP&A Act 1979 Where Additional Cost of Amended Works can be				
Established				
Up to \$10,000				
Fee	Market	per application	574.00	10%
\$10,001 to \$100,000				
Fee	Market	per application	574.00	10%
Additional charge over \$10,000	Market	per 1K	8.49	10%
\$100,001 to \$500,000				
Fee	Market	per application	1356.00	10%
Additional charge over \$100,000	Market	per 1K	4.83	10%
\$500,001 to \$1,000,000		P C	0075.00	400/
Fee Additional charge over \$500,000	Market Market	per application per 1K	3375.00 3.58	10% 10%
	Market	per IIX	3.30	10 /0
Exceeding \$1,000,000 Fee	Market	per application	5215.00	10%
Additional charge over \$1,000,000	Market	per 1K	2.51	10%
Where additional cost of amended works cannot be		•		
established				
Fee	Market	per application	574.00	10%
Additional fee where assessment is in excess of 2 hours	Market	per hour	237.00	10%
ADVERTISING/NOTIFICATION FEES FOR COMPLYING				
DEVELOPMENT APPLICATIONS Notification Foo (Clause 120AB - Complying Development 8				
Notification Fee (Clause 130AB - Complying Development & Fire Safety Regulation)				
Application that involves a new dwelling or an addition to an	Market	per application	296.00	10%
existing dwelling on land in a residential zone				

COLLEGIA	LEAFEE		ADOEO COCCIOS
SCHEDU		-S and CH	ARGES 2022/23

Description	Pricing Code	Unit of Measure	\$ Fee	GST
BUILDING				
FEES FOR COUNCIL ACTING AS PRINCIPAL CERTIFIER -				
EP&A ACT 1979				
Where Construction Certificate/Complying Development				
Certificate issued by Council				
Inspection fees Posidential Dwellings (Class 1a & 1b)	Market	nor increation	250.00	10%
Residential Dwellings (Class 1a & 1b) Mandatory Inspection prior to issuing of CC or CDC (Existing	Market	per inspection per inspection	250.00	10%
Buildings Class 1a & 1b)	Market	per inspection	250.00	10 /6
Class 10 & 10b Buildings & Signs	Market	per inspection	250.00	10%
Class 2-9 Buildings	Market	per inspection	370.00	10%
Class 5 & 6 Inspections - Food Shops	Market	per inspection	370.00	10%
Mandatory Inspection prior to issuing of CC or CDC (Existing	Market	per inspection	370.00	10%
Buildings Class 2-9)		po:opociici.	0.0.00	.0,0
Application for Occupation Certificate				
Based on cost of works				
Occupation Certificate		P 4	055.00	400/
Up to \$100,000	Market	per application	255.00	10%
Between \$100,000 and \$500,000	Market	per application	730.00	10%
Greater than \$500,000	Market	per application	1450.00	10%
Final Inspection Development Consent where no CC or CDC				
has been issued, including change of use				201
Assessment Fee - Review DA File	Market	per hour	237.00	0%
Residential Dwellings (Class 1a & 1b)	Market	per inspection	250.00	10%
Class 2-9 Buildings	Market	per inspection	370.00	10%
Premium Inspection Fee				
Over and above the mandatory requirements	Market	per inspection	370.00	10%
Inspection of Unauthorised Works outside scope of DA & CC (Classes 1 & 10)	Market	per inspection	250.00	10%
Inspection of Unauthorised Works outside scope of DA & CC (Class 2-9)	Market	per inspection	370.00	10%
Re-inspection due to work incomplete			070.00	400/
Fee	Market	per inspection	370.00	10%
Multiple Unit Inspection Fee (in addition to critical stage inspections)				
6 items or more	Full Cost	Per item	64.50	10%
Less than 6 items	Full Cost	Per hr or	370.00	10%
		part thereof		
Appointment of Principal Certifier where Construction Certificate/Complying Development Certificate issued by Private Certifier				
Review of Construction Certificate				
Fee	Market	per hour	237.00	0%
		F		
Inspection Fees Residential Dwellings - Class 1a & 1b	Market	nor incoation	340.00	10%
Residential Dwellings - Class 1a & 1b Residential Dwellings - Class 10 & 10b Buildings & Signs	Market	per inspection per inspection	340.00	10%
Class 2-9 Buildings	Market	per inspection	405.00	10%
Olass 2-3 Dullulligs	iviaiNCl	hei iiisheriinii	405.00	10 /0

SCHEDULE OF FEES and	CHARGE	S 2022/23		
Description	Pricing			
	Code	Unit of Measure	\$ Fee	GST
BUILDING				
REGISTRATION OF PRIVATELY CERTIFIED CONSTRUCTION				
/ COMPLYING DEVELOPMENT / OCCUPATION / SUBDIVISION				
CERTIFICATES				
Registration Fee			00.00	00/
Fee	Legislative	per certificate	36.00	0%
ACTIVITIES REQUIRING APPROVAL OF COUNCIL -				
under section 68 of the LGA Act 1993				
S68D (1-6) Community Land or Temporary Structures				
erected on land under the control of Council				
Assessment Fee	Market	per approval	381.00	0%
Additional fee where assessment is in excess of 2 hours	Market	per hour	237.00	0%
Inspection Fee (minimal structures 1-3)	Market	per inspection	360.00	0%
Inspection Fee (moderate structures 4-6)	Market	per inspection	715.00	0%
Inspection Fee (multiple structures greater than 6)	Market	per inspection	1070.00	0%
S68E (1-2) Public Roads - items placed on, in or above a				
public road				
Assessment Fee	Market	per application	380.00	0%
Additional fee where assessment is in excess of 2 hours	Market	per hour	237.00	0%
Inspection Fee	Market	per inspection	360.00	0%
S68F(5) - Install or Operate Amusement Devices				
Commercial Organisations				
Application Fee, up to maximum fee	Market	per amusement device	334.00	0%
Maximum fee	Market	per application	1135.00	0%
Inspection Fee	Market	per inspection	360.00	0%
Non-Profit Organisations		-		
Application Fee, up to maximum fee	Market	per amusement device	170.00	0%
Maximum fee	Market	per application	396.00	0%

Market

per inspection

191.00

0%

Inspection Fee

SCHEDULE OF FEES and	CHARGE	S 2022/23		
SCHEDULE OF TELS and	CHARGE			
Description	Pricing			
233	Code	Unit of Measure	\$ Fee	GST
BUILDING				
ACTIVITIES REQUIRING APPROVAL OF COUNCIL -				
under section 68 of the LGA Act 1993				
S68C(6) - Approval for Installation of On Site Sewer				
Management Systems				
Infrastructure Cost	Morket	nor application	224.00	00/
Not exceeding \$10,000	Market	per application	324.00	0%
\$10,000 to \$100,000	Market	per application	449.00	0%
\$100,000 to \$500,000	Market	per application	842.00	0%
\$500,000 to \$1,000,000	Market	per application	2002.00	0%
Exceeding \$1,000,000	Market	per application	3173.00	0%
S68C(6) - Approval to Operate On Site Sewer Management				
Systems				
Additional Cost of Work				
Not Exceeding \$10,000	Market	per application	260.00	0%
\$10,000 to \$100,000	Market	per application	324.00	0%
\$100,000 to \$500,000	Market	per application	711.00	0%
\$500,000 to \$1,000,000	Market	per application	1794.00	0%
Exceeding \$1,000,000	Market	per application	3017.00	0%
S68C(6) - On Site Sewer Management Systems Amended				
Applications				
Infrastructure Cost less than \$100,000 (Minor Amendment)	Market	per application	128.00	0%
Infrastructure Cost less than \$100,000 (Major Amendment)	Market	per application	323.00	0%
Infrastructure Cost between \$100,000 and \$500,000 (Minor Amendment)	Market	per application	191.00	0%
Infrastructure Cost between \$100,000 and \$500,000 (Major Amendment)	Market	per application	388.00	0%
Infrastructure Cost between \$500,000 and \$1,000,000 (Minor Amendment)	Market	per application	323.00	0%
Infrastructure Cost between \$500,000 and \$1,000,000 (Major Amendment)	Market	per application	450.00	0%
Infrastructure Cost greater than \$1,000,000 (Minor Amendment)	Market	per application	450.00	0%
Infrastructure Cost greater than \$1,000,000	Market	per application	587.00	0%
(Major Amendment)	Market	рег аррисацоп	367.00	U%
Inspection Fee (fee for service)	Market	per hour	112.00	0%
AMENDMENTS TO APPROVALS ISSUED -				
under section 68 of the LGA Act 1993				
Assessment Fee	Market	per assessment	380.00	0%
Additional fee where assessment is in excess of 2 hours	Market	per hour	237.00	0%

SCHEDULE OF FEES and	CHARGE	S 2022/23		
Description	Pricing Code	Unit of Measure	\$ Fee	GST
BUILDING	Code	Offic Of Wieasure	ф гее	331
COMPLIANCE COSTS - MONITORING OF ORDER AND				
COMPLIANCE				
Compliance Costs associated with the monitoring and/or				
compliance of an POEO Act Order				
Compliance Cost Notices - S104 Protection of the Environment Operations Act 1997	Legislative	per officer	Fee	0%
Monitoring of clean up notice and/or prevention/prohibition notice	Legislative	per officer	Fee	0%
Additional Fees Incurred (cost to the City)	Market	per investigation	Fee	0%
Compliance Costs associated with the monitoring and/or				
compliance of an EP&A Act Order				
Compliance Cost Notices - Sch 5 item EP&A Act 1979	Legislative	per notice	Fee	10%
Cost Compliance Inspection Fee	Partial Cost	per inspection	59.50	10%
Cost Compliance Referral fee	Partial Cost	per referral	178.00	10%
Cost Compliance (Notice of Intention) fee	Partial Cost	per notice	119.00	10%
Cost Compliance (Order) fee	Partial Cost	per order	59.50	10%
OTHER CERTIFICATES				
Swimming Pool Barrier Certificates				
Application for Exemption from barrier (s22 Swimming Pools Act)	Legislative	per certificate	250.00	0%
Swimming Pool Barrier (Initial Inspection)	Legislative	per inspection	150.00	10%
Swimming Pool Barrier (Follow up Inspection)	Legislative	per inspection	100.00	10%
RECORD SEARCH AND INFORMATION REQUESTS				
Building Information Certificate				

Legislative

per document

13.00

0%

Copy of existing certificate

COLLEGI	U E AE EEEA	
SCHEDI		and CHARGES 2022/23

Description	Pricing	Unit of Massure	¢ Eas	CCT
REGULATORY	Code	Unit of Measure	\$ Fee	GST
INSPECTION FEES				
Note: Minimum inspection time of half an hour. Additional time is charged on a pro-rata basis				
Hairdressing Shops/Beauty Salons/Skin Penetration Inspection Fee (applies to routine beauty/skin penetration premises, justified beauty/skin penetration complaints). Also includes re-inspection of initial inspection where result is non-compliant or takes >10 minutes, and subsequent Improvement Notice re-inspection after initial re-inspection	Partial Cost	per half hour	112.00	0%
Sex Industry Premises Fee	Partial Cost	per half hour	112.00	0%
		por main moun		0,0
Places of Shared Accommodation Fee	Partial Cost	per half hour	112.00	0%
Places of Shared Accommodation - operated by registered				
charities Fee	Zero	per half hour	0.00	0%
Boarding House Act Inspection				
Fee	Partial Cost	per inspection	112.00	0%
Food Premises				
Inspection Fee (applies to routine food premises inspections, justified food premises complaints, high risk temporary, and mobile food vending vehicles with high or moderate inspection result)	Partial Cost	per half hour	112.00	0%
Reinspection Fee (fixed, mobile and temporary premises) - where inspection takes <10 minutes and is compliant. Includes reinspection of initial inspection, subsequent Improvement Notice reinspections after initial reinspection, prohibition order	Zero	per half hour	0.00	0%
Reinspection Fee (fixed, mobile and temporary premises) - where result is non-compliant or inspection takes >10 minutes. Includes reinspection of initial inspection, subsequent Improvement Notice reinspections after initial reinspection, prohibition order	Partial Cost	per half hour	160.00	0%
Temporary Food Administration Fee (fee based on one initial inspection of each registered temporary food premises within any financial year)				
Temporary Food Premise - High Risk	Partial Cost	per stall	224.00	0%
Temporary Food Premise - Low Risk	Partial Cost	per stall	163.00	0%
Charitable/Not for Profit Administration fee for late submission of	Zero Partial Cost	per stall per event	0.00 260.00	0% 0%
Temporary Food Event applications (applications are required 10 working days before the event)	i aitiai oost	per event	200.00	070
Sampling of Food Premises for Bacteriological Analysis				
Fee	Partial Cost	per sample	112.00	0%
Swimming/Spa Pools inspection (inspection includes chemical test of water)				
Fee	Partial Cost	per half hour	112.00	0%
Sampling of Pool Water for Bacteriological Analysis Fee	Partial Cost	per sample	112.00	0%

 ^	
	and CHARGES 2022/23
	AND CHARGES /U////

Description	Pricing			
	Code	Unit of Measure	\$ Fee	GST
REGULATORY				
INSPECTION FEES				
Food Administration Fee				
Fee includes one inspection	l a sialativa		267.00	00/
5 or less Food Handlers	Legislative	per premises	367.00	0%
5 or less Food Handlers (5 star Scores on Doors business) 5 or less Food Handlers (low risk premises)	Legislative	per premises per premises	245.00 86.00	0% 0%
More than 5 and up to 50 Food Handlers	Legislative	• •	693.00	0%
More than 5 and up to 50 Food Handlers	Legislative Legislative	per premises per premises	464.00	0%
(5 star Scores on Doors business)	Legisiative	per premises	404.00	0 /6
51 or more Food Handlers	Legislative	per premises	2040.00	0%
51 or more Food Handlers (5 star Scores on Doors business)	Legislative	per premises	1392.00	0%
Charitable/Not for Profit	Zero	per premises	0.00	0%
Environmental Auditing/Inspection Fee				
Includes audit inspections of underground petroleum storage tank	rs			
Fee	Partial Cost	per half hour	112.00	0%
Water Cooling, Evaporative Cooling and Warm Water Systems	S			
Sampling Fee	Partial Cost	per sample	112.00	0%
Inspection fee	Partial Cost	per inspection	239.00	0%
Audit Certificate Submission fee	Full Cost	per certificate	104.00	0%
Risk Management Plan Certificates Submission Fee	Full Cost	per certificate	104.00	0%
HEALTH APPROVALS Mobile Food Vending Approval Fees				
Food Truck Application Fee	Full Cost	per application per annum	600.00	0%
Food Van Application Fee	Full Cost	per application per annum	400.00	0%
Temporary Health Inspection (includes hair/beauty, skin penetration) Short Term Event				
Commercial	Full Cost	per stall	75.00	0%
Community	Partial Cost	per stall	27.00	0%
Charitable/Not for Profit	Zero	per stall	0.00	0%
Administration fee for late submission of	Partial Cost	per event	260.00	0%
Skin Penetration Event applications (applications are required 10 working days before the event)				
PUBLIC HEALTH ACT NOTIFICATIONS				
Skin Penetration Premises				
Fixed premises, Mobile premises and Temporary skin penetration stalls are required to submit a notification, and this fee is applicable. However, this fee is not applicable to notifications received for mobile skin premises, if the occupier of the premises				
does not reside in the City of Sydney local government area. Fee	Legislative	per notification	100.00	0%
	Logislative	por nouncation	100.00	0 /0
Water Cooling, Evaporative Cooling and Warm Water Systems				
Fee	Legislative	per notification	115.00	0%
Public Swimming Pools and Spa Pools				
Fee	Legislative	per notification	100.00	0%

Description	Pricing			
DECLII ATORY	Code	Unit of Measure	\$ Fee	GST
REGULATORY HEALTH ENFORCEMENT				
Notices or Orders				
Administrative Fee - Part 4 Protection of the Environment Operations Act 1997	Legislative	per notice	605.00	0%
Issue Improvement Notices (Food Act) - includes initial re-inspection	Legislative	per notice	330.00	0%
Issue Improvement Notices and Prohibition Orders - Regulated Systems	Legislative	per notice	560.00	0%
Issue Improvement Notices and Prohibition Orders - Swimming Pools, Spa's and Skin Penetration	Legislative	per notice	270.00	0%
Re-Inspection Fee subject to Prohibition Order (minimum charge: half hour; maximum charge: 2 hours)	Legislative	per hour	250.00	0%
SUPPLY OF INFORMATION Notices or Orders				
Viewing	Zero	per page	0.00	0%
Photocopying - A4 size	Full Cost	per page	2.00	0%
Inspection History Data - Current Proprietors Only In relation to Food Premises, Hairdressing Shops, Beauty Salons, Premises used for Skin Penetration procedures, Places of Shared Accommodation.				
Viewing	Zero	per page	0.00	0%
Photocopying - A4 size	Full Cost	per page	2.00	0%
Food Hygiene Education Course No charge for this course - not accredited trainers Fee	Zero	per person	0.00	10%
Fire Safety and Egress Notices				
Viewing	Zero	per page	0.00	0%
Photocopying - A4 copies	Full Cost	per page	2.00	0%
Enquiry re Fire Safety of Property Requiring Inspection Fee	Partial Cost	per application	510.00	10%
	i aitiai 003t	per application	310.00	1070
Fire Safety - Stay of Penalty Infringement Application (re: Annual Fire Safety Statement) Fee	Full Cost	per application	438.00	0%
ESSENTIAL SERVICES				
Annual Fire Safety Statement Inspection of premises regarding Annual Fire Safety Statement	Partial Cost	per certificate	200.00	10%
Annual Fire Safety Statement Administration fee	Market	per statement	82.00	0%
BUSKING APPROVALS Permit Fees				
Annual permit (expiry 12 months from date applied for)	Market	per permit	47.00	0%
Quarterly permit (3 monthly)	Market	per permit	13.00	0%
Special busking permit safety review	Market	per permit	105.00	0%
REPLACEMENT PERMITS				
Replacement permit - 12 month permit	Market	per permit	6.00	0%
Replacement permit - 3 month permit	Market	per permit	6.00	0%
·		· ·		

Description	Pricing			
DEGUI ATODY	Code	Unit of Measure	\$ Fee	GST
REGULATORY COMPANION ANIMAL S				
COMPANION ANIMALS Animal Parishasiana (Companion Animala Act 1000)				
Animal Registrations (Companion Animals Act 1998) Applies to all dogs and cats born, bought or sold from 1 July 1999)			
Entire Animal - not desexed	,			
	Logialativa	nor onimal	234.00	00/
Registration Fee - Dog - not desexed Registration Fee - Cat - not desexed	Legislative Legislative	per animal per animal	59.00	0% 0%
Note: for cats not desexed, and over 4 months of age,	Legisiative	per ariimar	39.00	0 /6
an annual permit fee applies, in addition to the registration fee -				
please refer to Annual Animal Permit fees outlined below.				
Entire Animal - not desexed on veterinary recommendation				
A letter recommending exemption from desexing prior to				
registration is required from a veterinarian.				
Registration Fee - Dog - not desexed (per recommendation)	Legislative	per animal	69.00	0%
Registration Fee - Cat - not desexed (per recommendation)	Legislative	per animal	59.00	0%
Desexed Animal				
Registration Fee - Desexed Dog	Legislative	per animal	69.00	0%
Registration Fee - Desexed Cat	Legislative	per animal	59.00	0%
Reduced Fees for desexed animals purchased from an eligible				
pound or shelter:	Logialativa	nor onimal	0.00	0%
Registration Fee - Dog Registration Fee - Cat	Legislative Legislative	per animal per animal	0.00	0%
Reduced Fees for Recognised Breeders:	Legisiative	per ariimar	0.00	0 /6
Registration Fee - Dog	Legislative	per animal	69.00	0%
Registration Fee - Cat	Legislative	per animal	59.00	0%
Reduced Fees for Eligible Pensioners:	Legislative	per ariinai	39.00	070
Reduced fees are available for eligible pensioners where an				
animal is either desexed, or a letter recommending exemption				
from desexing prior to registration is provided by a veterinarian.				
First Animal	Zero	per animal	0.00	0%
Additional Animal	Partial Cost	per animal	10.00	0%
Assistance Animal	Legislative	per animal	0.00	0%
Non-Resident Pensioners				
Desexed Animal - Legislated Registration Fee applies	Legislative	per animal	29.00	0%
Late Fees				
Where registration fee is not paid within legislated 28 days	Legislative	per animal	19.00	0%
Annual Animal Permits				
Late Fees				
Where permit fee is not paid within legislated 28 days	Legislative	per animal	19.00	0%
Cats				
Exemptions apply for all cats registered by 21 July 2020. From				
22 July 2020, exemptions apply for all cats kept for breeding				
purposes by members of recognised breeding bodies, and cats				
which cannot be desexed for medical reasons.				
Annual Permit Fee - Cat not desexed by 4 months of age	Legislative	per animal	85.00	0%
Dogs				
Annual Permit Fee - Dog of restricted breed	Legislative	per animal	206.00	0%
Annual Permit Fee - Dog declared dangerous	Legislative	per animal	206.00	0%
Certificates of Compliance				
Certificate of Compliance - Enclosures	Legislative	per certificate	150.00	0%
Reviews				
Reviews Review of Menacing/Dangerous Dog Declaration	Full Cost	per declaration	350.00	0%
Treview of Menacing/Dangerous Dog Declaration	i uli COSI	per deciaration	330.00	U /0

COLLEGE	H E AE EEEA	LOUIS	0 E 0 0000 loo
SCHEN	JLE OF FEES	and CHAR	はしる カリカカリカス

	Dulaina			
Description	Pricing Code	Unit of Measure	\$ Fee	GST
REGULATORY	Oouc	Offic Of Micasure	Ψισσ	
COMPANION ANIMALS				
Desexing Fees				
Available to Eligible Pensioners, and Health Care Card Holders				
Subsidised Cat Desexing (male/female)	Partial Cost	per cat	52.00	10%
Subsidised Dog Desexing (male)	Partial Cost	per dog	139.05	10%
Subsidised Dog Desexing (bitch)	Partial Cost	per dog	190.55	10%
BACKPACKER VEHICLES				
Auction Sales - Abandoned Vehicles				
Auction Sales - Abandoned Vehicles	Partial Cost	per vehicle	350.00	10%
		·		
IMPOUNDED VEHICLES				
Cost of Release				
Fees payable are based on the costs incurred to impound, transport and store the impounded vehicle, and associated costs.				
Some costs are payable to the City's contractor.				
Advertisement and impounding - payable to the City	Full Cost	per vehicle	355.00	0%
Transportation, storage and associated costs -	Full Cost	per vehicle	Fee	0%
payable to the City's contractor		·		
IMPOLINDED ITEMS				
IMPOUNDED ITEMS Removal and Storage				
Small Item (1 person removal)	Market	per item	110.00	0%
e.g. signs, shopping trolleys, bikes	Markot	por nom	110.00	070
Large Item (2 person removal)	Market	per item	220.00	0%
e.g. skip bins, mechanical items				
IMPOUNDED ANIMALS				
Cost of Release				
As per contract	Full Cost	per animal	Fee	0%
10 por osimuo.	i dii Coot	por ariimar	. 00	070
<u>CAT TRAP HIRE</u>				
Security Deposit				
Fee	Security	per hire	100.00	0%
Trap Hire Fees	Deposit			
Pensioner	Zero	per hire	0.00	10%
Resident	2610	per fille	0.00	1070
1 to 7 days	Market	per hire	15.00	10%
8 or more days	Market	per day	8.00	10%
PREMISES NUMBERS Application fee for premises numbers other than those				
assigned				
CBD	Full Cost	per permit	240.00	0%
Non-CBD	Full Cost	per permit	170.00	0%
TREE INSPECTIONS				
Application for tree removal, inspection/approval	D('-1 O(00.00	00/
Fee	Partial Cost	per approval	90.00	0%
STREET TREE PLANTING FOR DEVELOPMENT				
400 litre trees (supply, plant and establishment maintenance)				
Fee	Market	each	2800.00	0%
200 litre trees (supply, plant and establishment maintenance)				
Fee	Market	each	2000.00	0%
100 litre trees (supply, plant and establishment maintenance)			.=00	
Fee	Market	each	1500.00	0%

Description	Pricing			
	Code	Unit of Measure	\$ Fee	GST
CONSTRUCTION REGULATION				
HOISTING				
Application, Amendment and Approval to extend an				
approval for hoisting over roads using site-based devices				
Application Fee	Full Cost	per application	380.00	0%
HOARDINGS AND HOISTING				
Application, Amendment and Approval to extend an				
approval for the erection of a hoarding on the public way				
Type A Hoarding Application	Full Cost	per application	380.00	0%
Type B Hoarding Application	Full Cost	per application	746.00	0%
Amendment and extension of an approval	Full Cost	per application	380.00	0%
Refunding of a fee prior to the expiry of an approval	Full Cost	per application	380.00	0%
Inspection Fee (including pre-approval or site establishment	Market	per inspection	360.00	0%
inspection fee, inspection of graphics)				
Neighbour notification for hoardings over laneways or referral	Full Cost	per application	250.00	0%
to another authority (TransDev, Light Rail)				
"A" Type Hoardings				

Without Traffic Barrier **Outside City Centre** Full Cost lineal mt/week 8.32 0% City Centre Full Cost lineal mt/week 11.20 0% With Traffic Barrier Along the Kerb line Full Cost lineal mt/week 0% **Outside City Centre** 9.75 Full Cost lineal mt/week City Centre 13.90 0% "B" Type Hoardings (including Cantilevered Hoardings) Without Sheds **Outside City Centre** Full Cost lineal mt/week 11.20 0% City Centre Full Cost lineal mt/week 15.75 0% With Single Storey Site Sheds or Storage of Materials on Decks -Single row sheds **Outside City Centre** Full Cost lineal mt/week 16.42 0% City Centre Full Cost lineal mt/week 30.13 0% With Single Storey Site Sheds or Storage of Materials on Decks -Double row sheds **Outside City Centre** Full Cost lineal mt/week 32.85 0% City Centre Full Cost lineal mt/week 60.30 0% With Double Storey Site Sheds - Single row sheds Full Cost lineal mt/week 0% Outside City Centre 31.90 City Centre lineal mt/week 44.90 Full Cost 0% With Double Storey Site Sheds - Double row sheds **Outside City Centre** Full Cost lineal mt/week 0% 63.90 City Centre Full Cost lineal mt/week 89.75 0%

	_	1 61145	- H
SCHEDIII	E OF FEES	and CHAP	GES 2022/23
		anu Char	GEO ZUZZIZO

Description	Pricing			
	Code	Unit of Measure	\$ Fee	GST
CONSTRUCTION REGULATION HOAPPINGS AND HOISTING				
HOARDINGS AND HOISTING Hoarding Occupation Fee - forming a work/storage				
compound area - refer to the map in the City's Hoarding and				
Scaffolding Guidelines				
Zone 1 - City Centre	Market	per m2/week	14.92	0%
Zone 2 - All other areas (non-City Centre)	Market	per m2/week	7.46	0%
Performance Bond for Hoarding on Footway Minimum \$10,000 / Maximum \$100,000				
"A" Type Hoardings				
Non-granite paving or granite paving for minor works only (subject to the installation of protective coverings complying with the City's Hoarding & Scaffolding Guidelines)	Zero	per sq mt of coverage	0.00	0%
Granite paving (without protective coverings)	Security Deposit	per sq mt of coverage	695.00	0%
"B" Type Hoardings				
Non-granite paving	Security Deposit	per lineal mt	1385.00	0%
Granite paving	Security Deposit	per sq mt of coverage	695.00	0%
BARRICADES				
Placement on Footway				
Fee	Market	per week or part thereof	100.00	0%
Emergency Barricades and Lights				
Initial attendance (call-out)	Full Cost	each	346.00	0%
Time charge on site	Full Cost	per hour	68.65	0%
CRANE OPERATIONS Approval to stand and operate a mobile crane, cherry-picker, concrete boom pump, travel tower, boom lift, scissor lift etc				
Usage Fee	Market	per day or part thereof	197.00	0%
Usage Fee for Council Contractors	Market	per year or part thereof	197.00	0%
Fee to amend application	Market	per day or part thereof	197.00	0%
Hoisting activity over roadway from site installed devices, cranes, personnel hoist, materials hoist, swinging stage, master climber etc				
Fee	Market	per application	380.00	0%
Crane and Other Road Operations - Involving Temporary Partial Road Closure				
Major road lane closure - per lane	Market	per day or part thereof	1280.00	0%
Minor road lane closure - per lane	Market	per day or part thereof	640.00	0%
Minor road lane closure - single residential dwelling only	Market	per day or part thereof	220.00	0%

SCHEDULE OF FEES and	CHARGE	S 2022/23		
Sofie Bole of Tees and	OHAROL	O EUZE/EU		
Description	Pricing			
•	Code	Unit of Measure	\$ Fee	GST
CONSTRUCTION REGULATION				
TEMPORARY FOOTPATH CROSSINGS				
Standard Footway Crossing or Standard Conduit Ramp				
(in accordance with Council's specification and constructed to				
Council's satisfaction)	Manhat	nor wook or	100.00	00/
Fee	Market	per week or part thereof	100.00	0%
Standard Footway Crossing or Standard Conduit Ramp - for				
purpose of cleaning grease traps				
(in accordance with Council's specification and constructed to Council's satisfaction)				
Per week or part thereof	Partial Cost	per approval	90.00	0%
Per month or part thereof	Partial Cost	per approval	160.00	0%
Per year or part thereof	Partial Cost	per approval	605.00	0%
TEMPORARY WORKS Hoarding Occupation Fee - forming a work/storage compound area - refer to the map in the City's Hoarding and Scaffolding Guidelines				
Zone 1 - City Centre	Market	per m2/week	14.92	0%
Zone 2 - All other areas (non-City Centre)	Market	per m2/week	7.46	0%
Mobile scaffolds, concrete line pumps, ladders, abseil/rope				
access etc				
Fee	Market	per week or part thereof	100.00	0%
Fee to amend application	Market	per week or part thereof	100.00	0%
Loading/Unloading - single residential properties only	Market	per week or part thereof	295.00	0%
OTHER PERFORMANCE BONDS Trees impacted by development (as required under a development or building application, or as advised by the City Greening and Leisure unit)				
Security Deposit	Security Deposit	per tree	2000.00 - 20000.00	0%
WASTE CONTAINERS ON THE PUBLIC WAY - section 68 of the LGA Act 1993 Confiscation/Storage/Release Fee				
Small licenced bins 2.5m x 1.5m x 1m	Market	per container	1010.00	0%
All other sizes exceeding above dimensions:	Market	per container	1515.00	0%

Description	Pricing			
Description	Code	Unit of Measure	\$ Fee	GST
CONSTRUCTION REGULATION			•	
WORKS ZONES				
See Ticket Parking Section for Parking Meter Space Removal Fees				
Deposit				
Project valued up to \$100,000	Security Deposit	per frontage	13650.00	0%
Project valued over \$100,000	Security Deposit	per frontage	28200.00	0%
Fees				
Application Fee (non refundable)	Full Cost	per application	1780.00	0%
Invoice Amendment Fee (non refundable)	Full Cost	per invoice amendment	172.00	0%
Consultant Advice				
Fee (recovery of Council costs plus 10% administration fee)	Full Cost	per occasion	Fee	0%
Core Area Works Zones All streets within area bounded by Alfred Street, Macquarie Street then Elizabeth Street to Eddy Avenue, Broadway and Wattle Street, plus Kings Cross.				
Up to 12 hours per day, for the first 12 months	Full Cost	Per lineal mtr per week	140.00	0%
Up to 12 hours per day, after 12 months	Full Cost	Per lineal mtr per week	180.00	0%
Over 12 hours per day, for the first 12 months	Full Cost	Per lineal mtr per week	180.00	0%
Over 12 hours per day, after 12 months	Full Cost	Per lineal mtr per week	207.00	0%
Note - Any fee increase approved by Council shall apply to existing and new Works Zones.				
Standard Works Zones (outside Core Area)				
Up to 12 hours per day, for the first 12 months	Full Cost	Per lineal mtr per week	90.00	0%
Up to 12 hours per day, after 12 months	Full Cost	Per lineal mtr per week	119.00	0%
Over 12 hours per day, for the first 12 months	Full Cost	Per lineal mtr per week	109.00	0%
Over 12 hours per day, after 12 months	Full Cost	Per lineal mtr per week	145.00	0%

Description	Pricing Code	Unit of Measure	\$ Fee	GST
PROPERTIES, ROADS AND FOOTWAYS				
FOOTWAY USAGE APPROVALS (including outdoor eateries)				
Rental fee for use of footway areas				
Zone 1 - Circular Quay; City Centre	Zero	per m2/annum	0.00	0%
Zone 1A - Darlinghurst; Woolloomooloo; South Sydney (East)	Zero	per m2/annum	0.00	0%
Zone 2 - Pyrmont; Ultimo; Chippendale; King St Newtown; Glebe Point Rd	Zero	per m2/annum	0.00	0%
Zone 3 - South Sydney (South)	Zero	per m2/annum	0.00	0%
Zone 4 - Glebe; Forest Lodge	Zero	per m2/annum	0.00	0%
Zone 5 - Regent St and Redfern St Redfern	Zero	per m2/annum	0.00	0%
Zone 6 - Darlinghurst Rd and William St	Zero	per m2/annum	0.00	0%
Zone 6A - Oxford St	Zero	per m2/annum	0.00	0%
Zone 7 - Various CBD Laneways	Zero	per m2/annum	0.00	0%
Administration Fee	_			
Administration Fee	Zero	per application	0.00	0%
Security Deposit Set at \$500 or 3 months Licence Fee, whichever is the greater. Waived for 2022/23.	_			
Security Deposit	Security Deposit	per licence	0.00	0%
Extension of an existing approved Footway Usage Area, for a trial period (up to 12 months) by Resolution of Council Planning Assessment, Notification, Footway Usage Rental	Zero	per application	0.00	0%
(for extended area only) and Administration fees				
LICENCE FOR AIRSPACE ABOVE FOOTPATHS - (Verandahs and Balconies)				
Commercial - main streets				
Set by negotiation based on specifics of application Fee	Market	per m2/week	Fee + GST	10%
Commercial - other streets				
Set by negotiation based on specifics of application				
Fee	Market	per m2/week	Fee + GST	10%
ROAD CLOSURE AND SALE				
Application Fee				
Fee	Market	per application	8770.00	0%
Additional Fee Application fee may vary based on costs incurred by Council to				
process application Recoverable Fees (advertising, valuation etc)	Market	per application	Fee	0%

Description	Pricing		. -	0.07
DEODEDTIES DOADS AND SOOTWAYS	Code	Unit of Measure	\$ Fee	GST
PROPERTIES, ROADS AND FOOTWAYS ROAD LEASING AND STRATUM LEASING FEES -				
under sections 153, 149 & 138 of the Roads Act 1993				
Road Leasing Fees				
Rental Charge	Market	per annum	Fee + GST	10%
Application Fee	Partial Cost	per application	5020.00	10%
Stratum Leasing Fees for Airspace above or Tunnel below				
Roads Rental Charge	Market	nor onnum	Fee + GST	10%
Recoverable Fees (advertising, valuation etc)	Market	per annum per application	Fee + GST	10%
,	Market	per application	1 66 + 001	10 /0
Consent under S.138 Roads Act				
Applicable to all S.138 consents, with the exception of Public Art.			E 00T	400/
Rental Charge	Market Market	per annum	Fee + GST Fee + GST	10% 10%
Recoverable Fees (advertising, valuation etc)	Market	per application	ree + GS1	10%
Renewals				
Application Fee	Partial Cost	per application	3220.00	10%
Assignment & Sub-lease				
Application Fee	Partial Cost	per application	740.00	10%
STREET VENDING CONSENT -				
under section 139 of the Roads Act 1993				
Administration				
Fee	Partial Cost	per application	1120.00	0%
Rental Charge				
Fee	Market	per annum	Fee	0%
December 500 (advanticina valuation etc.)		·		
Recoverable Fees (advertising, valuation etc) Fee	Market	per application	Fee	0%
1 00	Mainet	per application	1 66	0 /0

Description	Pricing Code	Unit of Measure	\$ Fee	GST
PROPERTIES, ROADS AND FOOTWAYS		Onit of modedio	Ψ. σσ	
SERVICE PIPELINES, CONDUITS AND CABLES LICENCE FEE				
(Use of Public Way)				
Stormwater pipelines				
Fee	Market	per metre	11.00	0%
Pipelines - Other than stormwater				
Up to 0.1m in diameter and up to 20m in length	Market	per annum	260.00	0%
Additional lengths (in excess of 20m)	Market	per metre	18.00	0%
Between 0.1m and 0.2m in diameter and up to 20m in length	Market	per annum	490.00	0%
Additional Charge over 20m	Market	per metre	34.00	0%
Over 0.2m in diameter and up to 20m in length	Market	per annum	720.00	0%
Additional Charge over 20m	Market	per metre	46.50	0%
Additional pipelines within same excavation	Market	per metre	5.70	0%
Cables & Conduits (up to 1km)				
Cables & Conduits (up to 1km) Fee	Market	per metre	18.00	0%
1 66	Market	permene	10.00	0 70
Pipelines, Cables and Conduits (greater than 1 km)				
Underground	Market	per km	720.00	0%
Above ground	Market	per km	1480.00	0%
Other Structures laid, erected, suspended, constructed or placed on, under or over a public place (Section 611 LGA Act 1993)				
Assessed on a Commercial Basis	Market	per annum	Fee	0%
FILLER BOX / FILLER LINES Annual Licence Fee		·		
Existing Installations Only	Market	per licence	175.00	0%
Inspection Fee (Chargeable only in the case of an application for permission to install a new petrol fill box or relocation of a petrol fill box)	Mandad		00.50	00/
Fee	Market	each	69.50	0%
OWNERS CONSENT FOR DEVELOPMENT APPLICATION (DA) - ON COUNCIL OWNED LAND Application Fee for Owners Consent to Minor DA's (i.e.:				
Shop Fit-out)				
Fee	Partial Cost	per application	260.00	0%
Application Fee for Owners Consent to Major DA's (i.e.: Structures on, over or below Council Owned Land)				
Fee	Partial Cost	per application	1320.00	0%
COMMERCIAL FILMING IN OR ON COUNCIL BUILDINGS Filming charges apply as per Filming on Council Streets, Parks and Open Space			_	201
Additional Venue Hire Rates apply per building by negotiation	Market	per hour	Fee	0%
DISTRIBUTION OR DISPLAY OF ADVERTISING MATTER, OTHER MATERIALS AND ASSOCIATED STRUCTURES IN A PUBLIC PLACE				
Long Term/Commercial Promotions				
Assessed on a commercial basis	Market	per annum	Fee	0%

Description	Pricing				
	Code	Unit of Measure	\$ Fee		GST
ROADS MANAGEMENT					
TEMPORARY ROAD CLOSURES FOR CONSTRUCTION					
WORKS AND MOBILE CRANES					
Application Fees (non-refundable)					
Application Fee	Market	per approval	1812.00		0%
Deferred Date Application Fee	Market	per approval	993.00		0%
Road Closure Fees					
Major Road - Temporary full closure per block (full day rate)	Market	per lane/day	1970.00		0%
Minor road - Temporary full closure per block (full day rate)	Market	per lane/day	995.00		0%
Where road is closed for less than one day, the fee is calculated in 4-hour blocks, as a percentage of the full day rate for a major road closure or a minor road closure, as applicable					
Less than 4 hours	Market	per closure	25.00	%	0%
4 hours to less than 8 hours	Market	per closure	50.00	%	0%
8 hours to less than 12 hours	Market	per closure	75.00	%	0%
12 hours to less than 24 hours	Market	per closure	100.00	%	0%
24 hours or more	Market	per closure	pro rata		0%
USER PAYS SIGNPOSTING (excluding Works Zones)					
Administration Charge Per street block	Full Cost	nor onnrovol	158.00		0%
Fel Stieet block	Full Cost	per approval	130.00		0 /6
Signposting Cost As per tender rates	Full Cost	per item	Fee		0%
Urgent Installation Fee Less than 14 days	Full Cost	per approval	117.00		0%

Description	Pricing Code	Unit of Measure	\$ Fee	GST
ROADS MANAGEMENT				
TEMPORARY ROAD CLOSURE FOR STREET EVENTS				
Road Closure Fees				
Temporary Full or Partial Major Road Closure Commercial and Private Users	Mortest	nor blook nor day	1025.00	00/
Registered NFP Organisations, Charities, Public Schools and	Market Zero	per block per day per block per day	0.00	0% 0%
Non-Commercial Community Applicants	2610	per block per day	0.00	0 78
Temporary Full or Partial Minor Road Closure				
Commercial and Private Users	Market	per block per day	512.50	0%
Registered NFP Organisations, Charities, Public Schools and Non-Commercial Community Applicants	Zero	per block per day	0.00	0%
Temporary Full Road Closure for Sporting Events (minimum: \$2,000.00)				
Commercial and Private Users	Market	per 100 lineal metres	215.00	0%
Parking Fees				
Use of Ticket Parking (Monday - Friday) - per space or 6m of kerb	Market	per car space per day	85.00	0%
Use of Ticket Parking (Monday - Friday) - per space or 6m of kerb	Market	per car space per half day	42.50	0%
Use of Ticket Parking (Saturday - Sunday) - per space or 6m of kerb	Market	per car space per day	60.00	0%
Use of Ticket Parking (Saturday - Sunday) - per space or 6m of kerb	Market	per car space per half day	30.00	0%
ACTIVITIES REQUIRING APPROVAL OF COUNCIL				
under section 116(2) of the Roads Act 1993				
Applications for Consent				
Advertising (Recovery of Council costs)	Full Cost	per newspaper advertisement	Fee	0%
Administration Fee	Partial Cost	per application	2740.00	0%
OVERSIZE AND OVER MASS VEHICLE ACCESS				
Pavement Assessment (recovery of Council costs)	Full Cost	per application	Fee	0%
Route Assessment	Partial Cost	per application	273.00	0%
MISCELLANEOUS				
Street Furniture Supply, Storage, Install and Remove				
Removal, storage and re-installation - includes power and				
plumbing disconnection and/or reconnection, where required.				
Assessed on a commercial basis	Full Cost	per approval	Fee + GST	10%
Flood Planning				
Provision of Flood Study Numerical Model	Market	per application	220.00	10%
Driveway Linemarking				
Driveway Holding Lines	Market	per driveway	210.00	0%
Painted Chevron (Recovery of Council Costs)	Full Cost	per driveway	Fee	0%

Description Pricing

Code Unit of Measure \$ Fee GST

PUBLIC DOMAIN CHARGES

DEVELOPMENT SITES / S138 ROADS ACT APPROVALS

Note: Approval may be under a DA consent, or

a Section 138 Roads Act 1993 application.

Note: bonds may be retained in full by the City until all public domain construction and rectification works are completed to City standards and the required documentation is provided. A minimum of 10% of the bond amount may be retained for the duration of the specified defects liability period.

Public Domain Works Bond

Applicable when works are constructed in the public domain (e.g.: for approved Public Domain Plans) and calculated on the total area (m2) and/or lineal metres (lm) of public domain works for each type of infrastructure listed below. A minimum area of 1 m2 and/or a minimum length of 1 lm apply. The Bond may also include and be held against potential damage to the public domain that may arise during the works in lieu of a separate Public Domain Damage Bond, to allow release of a separate Public Domain Damage Bond.

Stone, Brick or Concrete Paver Footway	Security Deposit	per m2	845.00	0%
Asphalt or Concrete Footway	Security Deposit	per m2	387.00	0%
Asphalt Surfaced Roadway with Concrete Base	Security Deposit	per m2	705.00	0%
Asphalt Surfaced Roadway with DGB Roadbase	Security Deposit	per m2	490.00	0%
Concrete Roadway	Security Deposit	per m2	580.00	0%
Strip and Resurface Asphalt Roadway	Security Deposit	per m2	336.00	0%
Concrete Kerb & Gutter	Security Deposit	per lm	490.00	0%
Concrete Gutter Only	Security Deposit	per lm	295.00	0%
Stone Kerb	Security Deposit	per lm	730.00	0%
Grassed Area	Security Deposit	per m2	117.00	0%
Trees	Security Deposit	each	1530.00	0%
Public Domain Incomplete Lighting Works Bond Applicable when the completion of lighting works are delayed, due to unforeseen circumstances beyond the developer's control				
Incomplete Lighting Works - charged at cost of works, with a minimum charge of \$1,000.00	Security Deposit	per application	Fee	0%

Description Pricing

Code Unit of Measure \$ Fee GST

PUBLIC DOMAIN CHARGES

DEVELOPMENT SITES / S138 ROADS ACT APPROVALS

Note: Approval may be under a DA consent, or

a Section 138 Roads Act 1993 application.

Public Domain Damage Bond

Applicable to all public domain frontages (including footpaths and roadway) where the frontages may be damaged during the development works. The Bond is calculated on the total area (m2) of public domain frontage plus 2m for each adjoining property, multiplied by the corresponding rate for the existing footpath and roadway surface treatment, as listed below. A minimum area of 1 m2 applies. Note: a Kerb and Gutter Damage Bond may also apply, as listed below.

minimum area or i miz applies. Note, a Nerb and Gutter Damage Do	niu iilay aiso a _l	opiy, as listed belo	vv.	
Stone, Brick or Concrete Paver	Security Deposit	per m2	450.00	0%
Asphalt or Concrete	Security Deposit	per m2	204.00	0%
Kerb and Gutter Damage Bond				
May be applied by the City for protection of stone kerbs and				
gutters from damage or loss during development activity.				
Protection of Kerb and Gutter	Security Deposit	per lm	795.00	0%
Public Domain Inspections for S138/S139 Roads Act				
Approvals				
Inspection Fee - Works in the public domain - S138/S139 Roads Act Approvals				
Fee based on the cost of public domain works.				
Not Exceeding \$10,000	Partial Cost	per application	1250.00	0%
Greater than \$10,000, and up to \$50,000	Partial Cost	per application	2305.00	0%
Greater than \$50,000, and up to \$250,000	Partial Cost	per application	4605.00	0%
Greater than \$250,000, and up to \$500,000	Partial Cost	per application	11510.00	0%
Greater than \$500,000, and up to \$1,000,000	Partial Cost	per application	18415.00	0%
Greater than \$1,000,000, and up to \$2.000.000	Partial Cost	per application	27625.00	0%
Greater than \$2,000,000, and up to \$5,000,000	Partial Cost	per application	38365.00	0%
Greater than \$5,000,000	Partial Cost	per application	42970.00	0%
Public Domain Inspection - Subdivision Works and				
Construction Certificates				
Inspection Fee - works associated with land dedication				
Fee based on cost of subdivision and associated works.				
Not exceeding \$10,000	Partial Cost	per application	1250.00	0%
Greater than \$10,000, and up to \$50,000	Partial Cost	per application	2305.00	0%
Greater than \$50,000, and up to \$250,000	Partial Cost	per application	4605.00	0%
Greater than \$250,000, and up to \$500,000	Partial Cost	per application	11510.00	0%
Greater than \$500,000, and up to \$1,000,000	Partial Cost	per application	18415.00	0%
Greater than \$1,000,000, and up to \$2,000,000	Partial Cost	per application	27625.00	0%
Greater than \$2,000,000, and up to \$5,000,000	Partial Cost	per application	38365.00	0%
Greater than \$5,000,000	Partial Cost	per application	42970.00	0%
Review of Subdivision Works Documentation				
Application Fee - Notice of Public Domain Subdivision Work and PC Review of All Construction Certificate Documentation	Partial Cost	per application	650.00	10%

SCHEDULE OF FEES and	CHARGE	S 2022/23		
Description	Pricing			
DUDI IO DOMANI OLIADOTO	Code	Unit of Measure	\$ Fee	GST
PUBLIC DOMAIN CHARGES DEVELOPMENT SITES / \$420 DOADS ACT APPROVALS				
DEVELOPMENT SITES / S138 ROADS ACT APPROVALS Note: Approval may be under a DA consent, or				
a Section 138 Roads Act 1993 application.				
Public Domain Re-inspections				
Repeat Inspection Fee: applicable on the 3rd inspection where				
works remain non-compliant.				
Fee	Partial Cost	per inspection	316.00	0%
Public Domain Inspection - less than 24 hours notice call out				
Applicable if inspection can be accommodated at short notice.				
Fee	Partial Cost	per inspection	163.00	0%
Dewatering Connection Fees				
Application Fee (assessment of application)	Partial Cost	per application	785.00	0%
Peer Review Fee	Market	per application	2550.00	10%
Additional peer review to reflect requested amendments or	Partial Cost	per review	530.00	10%
updates to approved plans				
Security Bond (required if an underground connection into the	Security	per connection	13260.00	0%
City's stormwater pit is approved)	Deposit			
DETERMINATION OF PUBLIC DOMAIN PLANS				
Applicable for development consents or under S138 / S139				
Roads Act approvals.				
Single residential, small commercial or industrial property				
(less than 9 lm frontage)	D = "I' = I O = = I		040.00	00/
Application fee (assessment of application)	Partial Cost	per street frontage	316.00	0%
Multi-unit residential, larger commercial or industrial				
property (greater than 9 lm frontage)				
Application fee (assessment of application)	Partial Cost	per street frontage	650.00	0%
DETERMINATION OF PUBLIC DOMAIN LEVELS AND				
GRADIENTS				
(where approval is not included with the development application)				
Single residential, small commercial or industrial property				
(less than 9 lm frontage)				
Application fee (assessment of application)	Partial Cost	per street frontage	316.00	0%
Multi-unit residential, larger commercial or industrial				

property (greater than 9 lm frontage)

Application fee (assessment of application)

Fees and Charges 2022/23 Fees 36

Partial Cost per street frontage 650.00

0%

SCHEDULE OF FEES and	CHARGE	S 2022/23		
Description	Pricing			
BUDLIO DOMAIN OUADOFO	Code	Unit of Measure	\$ Fee	GST
PUBLIC DOMAIN CHARGES STORMWATER PRAINAGE CONNECTIONS				
STORMWATER DRAINAGE CONNECTIONS Composition to a City owned multi-rit monthole or				
Connection to a City owned gully pit, manhole or underground pipe				
Application fee (work associated with assessment of	Partial Cost	per connection	650.00	0%
application)		p 0. 0000	000.00	0,0
Note: an additional fee for the preparation of a positive				
covenant is chargeable in all cases				
- see Legal Document Preparation Fees.				
SECTION 138/139 ROADS ACT 1993 - INSTALLATION OF TEMPORARY GROUND ANCHORS IN THE ROAD RESERVE Application Fee				
Based on the cost of work for temporary ground anchors in the				
City's footway or roadway.				
Not exceeding \$10,000				
Fee	Market	per application	650.00	0%
Greater than \$10,000, and up to \$100,000				
Fee plus	Market	per application	650.00	0%
In excess of \$10,000	Market	per \$1,000 over \$10,000	6.40	0%
Greater than \$100,000, and up to \$500,000				
Fee plus	Market	per application	1226.00	0%
In excess of \$100,000	Market	per \$1,000 over \$100,000	3.20	0%
Greater than \$500,000, and up to \$1,000,000				
Fee plus	Market	per application	2506.00	0%
In excess of \$500,000	Market	per \$1,000 over \$500,000	3.20	0%
Exceeding \$1,000,000				
Fee plus	Market	per application	4106.00	0%
In excess of \$1,000,000	Market	per \$1,000 over \$1,000,000	3.20	0%
Inspection Fee				
Fee	Partial Cost	per application	368.00	0%
Damage Security Bond for Temporary Ground Anchors in the City's footway or roadway Note: minimum bond of \$250,000.00. Bonds will be retained in full by the City until six months after the de-stressing of the ground anchors has been accepted by the City.				
Security Bond	Security Deposit	per lineal metre of frontage	7720.00	0%

JOHED GET OF FEED WHICH					
Description	Pricing Code	Unit of Measure	\$ Fee	GST	
DRIVEWAY, ROADWAY, FOOTWAY AND KERB AND GUTTER CHARGES WHERE WORKS ARE PERFORMED BY THE APPLICANT OR THEIR CONTRACTOR ROADWAY, FOOTWAY, KERB & GUTTER FEES					
Road Opening Permit Permit Fee (chargeable in all cases)	Market	per permit	133.00	0%	
Security Deposit (refundable 12 months after works completed to City specification, and in accordance with the City's Standard Conditions for Openings)					
Fee = 100% of calculated GST inclusive Council Restoration Charge where works are undertaken by Council (refer below)	Security Deposit	per permit	Fee	0%	
Inspections by Council Inspection of restoration work performed by applicant or their cont	ractors				
Standard 2 Inspection Fee (chargeable in all cases, including private and public utility works required as part of restoration)	Market	per restoration	941.00	0%	
After Hours Call Out Inspection Fee (outside the hours between 6am to 3pm weekdays plus all weekend)	Market	per inspection	707.00	0%	
Additional Inspections (applicable where corrective works required)	Market	per inspection	471.00	0%	
DRIVEWAY FEES Applicant to Perform Own Works					
Please refer to Road Opening Permits for charges additional to in	-				
Confirm construction requirements and perform site inspections - cost includes two inspections and is chargeable in all cases	Market	each	973.00	0%	
Additional site inspections (applicable where corrective works are required)	Market	per inspection	471.00	0%	
ROAD OPENING PERMITS					
ROAD OPENING PERMITS Permit Fee					
Chargeable in all cases	Market	per permit	133.00	0%	
Deposit - Per Permit Driveway Charges - refunds will be processed when the driveway is deemed complete and final inspection verifies works are to City standards. Restoration Charges - refunds/invoices will be processed when the temporary reinstatement complies with the City's Road Opening Conditions, and the costing of the permanent reinstatement has been determined					
Security Deposit (refundable - applicant performing own works)	Security Deposit	per permit	2913.00	0%	
Establishment fee					
Will be applied to each restoration jobsite					
Establishment fee	Market	per site	151.00	0%	

Description Pricing

Code Unit of Measure \$ Fee GST

RESTORATION CHARGES FOR DRIVEWAYS, ROADWAYS, FOOTWAYS, KERB & GUTTERS WHERE WORKS ARE PERFORMED BY COUNCIL

Restoration Charges - Notes

- 1: Prices quoted are inclusive of GST, unless indicated. Works carried out by utilities or their authorised agents in relation to the placement, creation, maintenance, enhancement or removal of utility assets within the public road or public open space as part of their responsibility of providing, managing and operating a utility network are free of GST.
- 2: All rates are per square metre (m2) or lineal metre (lm), and include cost of labour, materials and overheads unless stated.
- 3: Minimum charge per line item is 1 m2 or 1 lm, except for Bicycle Lane Separator, Bicycle Lane Coating and TGSI replacement.
- 4: An additional surcharge of 30% over standard rate is charged for works in high traffic locations within the CBD, for State or Regional Roads, or where required by RMS restrictions.
- 5: Openings greater than 10m2 but less than 50m2 within footways will be subject to a 5% reduction in restoration charges.
- 6: Openings of 50m2 or greater within footways will be subject to a 15% reduction in restoration charges.

ROADWAY

KOADWAT				
Asphalt Surfaced Roadway & Concrete Base including				
dowelling				
Site Establishment - including road plate/plant opening	Market	each	809.00	10%
Fee	Market	per m2	1362.00	10%
Concrete Roadway (including dowelling)				
Site Establishment - including road plate/plant opening	Market	each	809.00	10%
Fee	Market	per m2	730.00	10%
Asphalt Roadway & FCR Roadbase				
Fee	Market	per m2	550.00	10%
Strip & Resurface Asphalt Roadway (no base repairs)				
Fee	Market	per m2	381.00	10%
Stencilling of Concrete or Asphalt				
Fee	Market	per m2	104.00	10%
Stencilling - Notes				
1: Stencilling is charged in addition to the Roadway Restoration s	surface and base r	materials required	d.	

Bicycle Lane Separator

Fee Market per lm 236.00 10%

Bicycle Lane Separator - Notes

- 1: Bicycle Lane Separator Fees are charged in addition to the Roadway Restoration surface and base required.
- 2: Bicycle Lane Separator replacement must be measured to the nearest full section lock-in joint at each end.
- 3: Minimum charge for Bicycle Lane Separator is 1.5 lm.

Bicycle Lane Counter/Loop

Supply & Installation Market each 13902.00 10%

Bicycle Lane Counter/Loop - Notes

1. Any Bicycle Lane Counter/Loop damaged during road openings requires complete unit replacement in the permanent restoration.

SCHEDULE OF FEES and (CHARGE	S 2022/23		
Description	Pricing			
	Code	Unit of Measure	\$ Fee	GST
RESTORATION CHARGES FOR DRIVEWAYS, ROADWAYS,				
FOOTWAYS, KERB & GUTTERS WHERE WORKS ARE				
PERFORMED BY COUNCIL				
ROADWAY				
Bicycle Lane Coating				
Establishment and installing colour	Market	each	2340.00	10%
Fee Bicycle Lanes General - Notes -	Market	per m2	22.00	10%
 Roadway Restoration in Designated Bicycle Lanes must be the minimum 1 metre in length to provide a safe permanent restoration Bicycle Lane Coating Notes - Bicycle Lane Coating Fees are charged in addition to the Roa 	n for bicycle	riders.		a
Linemarking				
Establishment fee for thermoplastic line marking	Market	each	1007.00	10%
Linemarking fee	Market	per lm	22.00	0%
Linemarking - Notes 1: Linemarking Fee is charged in addition to the Roadway Restor 2: Linemarking includes lines, symbols and text adhered to the R		e and base materials i	required.	
Road Wooden Block Pavers				
Road Sub Base	Market	per m2	652.00	10%
Speed Cushions	Manlast	aaah	1527.00	400/
Supply of 1 x 1800mm wide rubber speed cushion	Market	each	1537.00	10%

Description	Pricing			
	Code	Unit of Measure	\$ Fee	GST
RESTORATION CHARGES FOR DRIVEWAYS, ROADWAYS,				
FOOTWAYS, KERB & GUTTERS WHERE WORKS ARE				
PERFORMED BY COUNCIL				
FOOTWAY				
Pebblecrete				
Fee	Market	per m2	519.00	10%
Concrete Footway				
Fee	Market	per m2	383.00	10%
Asphalt Footway & FCR Roadbase				
Fee	Market	per m2	298.00	10%
Asphalt Footpath with Concrete Base				
Fee	Market	per m2	585.00	10%
Strip & Resurface Asphalt Footway (no base repairs)				
Fee	Market	per m2	191.00	10%
Kerb Ramp (Concrete or Asphalt)				
Fee	Market	per kerb ramp	1838.00	10%
Kerb Ramp - Notes				
1: Any opening in a concrete or asphalt kerb ramp will require re	econstruction	of the whole kerb ram	ıp.	
Tactile Ground Surface Indicators (TGSI)				
Directional Tactile (Strip)	Market	per strip	89.00	0%
Warning Tactile (Disc)	Market	per disc	12.50	0%
TGSI - Notes		-		

^{1:} TGSI replacement is charged in addition to the Footway Restoration surface and base materials required.

Concrete Footpath Joint - "Trip Stop" or equivalent

Note: only for full depth concrete footpaths and concrete sub-base under other surface materials, applied along tree lined footpaths including, as a minimum, the areas under a tree canopy. Spaced at each joint with no dummy joints allowed.

Supply Only Supply and Install	Full Cost Full Cost	per piece per piece	41.00 80.00	10% 10%
Grassed Area Fee	Market	per m2	112.00	10%
Garden Area Fee	Market	per m2	272.00	10%
Tree Surrounds (Porous) Porous Terrabond or similar material Crushed Granite	Market Market	per m2 per m2	513.00 167.00	10% 10%
Soft Fall/Recycled Rubber Supply and Install	Market	per m2	502.00	10%

^{2:} Minimum charge for directional or warning tactiles of \$120.00 (does not apply when work amount for directional or warning tactile exceeds the charge).

Description	Pricing Code	Unit of Measure	\$ Fee	GST
RESTORATION CHARGES FOR DRIVEWAYS, ROADWAYS, FOOTWAYS, KERB & GUTTERS WHERE WORKS ARE PERFORMED BY COUNCIL				
FOOTWAY				
Establishment Fee				
All driveways constructed by the City will be charged an establish		•		
Site Establishment	Market	each	1530.00	10%
Stone, Brick or Concrete Pavers on a Reinforced Concrete Base (excluding paver supply)				
Fee	Market	per m2	1009.00	10%
150mm Concrete (Residential)				
Fee	Market	per m2	580.00	10%
200mm Concrete (Commercial)				
Fee	Market	per m2	643.00	10%
KERB & GUTTER Re-lay Kerb Stone (excluding kerb stone supply) Fee	Market	per lm	716.00	10%
Supply Kerb Stones				
Trachyte	Market	per lm	1845.00	10%
Granite	Market	per lm	1108.00	10%
Sandstone	Market	per lm	433.00	10%
Bluestone	Market	per lm	376.00	10%
Precast concrete	Market	per lm	88.00	10%
Construct Concrete Gutter Fee	Market	per lm	334.00	10%
Construct Concrete Kerb & Gutter				
Fee	Market	per lm	550.00	10%
Construct Unreinforced Dish Gutter (up to 900mm wide) Fee	Market	per lm	297.00	10%
EKI (Extended Kerb Inlet/Precast Concrete Pit Lintel) Supply and Install (recovery of the City's costs)	Full Cost	each	Fee + GST	10%
Stormwater Drainage Outlet in Kerbstone Fee	Market	per outlet	597.00	10%

Notes for Kerb and Gutter

- 1. To aid sustainability, the City encourages the preservation of existing kerbstones/pavers wherever possible.
- 2. Cracked and sawcut kerbstones/pavers are not reusable. Full replacement for all non-reusable kerbstones/pavers will be added to the permanent restoration to ensure the pre-road opening laid condition can be restored.
- 3. Reusable kerbstones/pavers must be returned in a clean state (fee of adhesive and/or mortar) to be accepted for re-use, to a designated storage location, at the instruction of the City's Restorations Coordinator.
- 4. A City Delivery Record of Reusable Kerbstones/Pavers (Road Opening Permit details plus reusable kerbstone/paver type and quantity in Im) is required to avoid the cost of replacement kerbstones/pavers being added to the permanent restoration charges.
- 5. Kerbstones/pavers may only be returned to the designated City storage location during business hours and following prior arrangement.
- 6. The City cannot guarantee availability of replacement kerbstones/pavers. Supply of replacement kerbstones/pavers may require research and sourcing from commercial suppliers, at the applicant's cost.
- 7. Where exact matching kerbstones/pavers are no longer available, the closest match alternative kerbstone/paver available will be substituted and, if due to size, texture or colour variations, the restoration may require replacement of a larger area than the initially measured permanent restoration, at the applicant's cost.

Description Pricing Code **Unit of Measure** \$ Fee **GST** RESTORATION CHARGES FOR DRIVEWAYS, ROADWAYS, FOOTWAYS, KERB & GUTTERS WHERE WORKS ARE PERFORMED BY COUNCIL **DECORATIVE PAVING** Re-lay Stone, Brick or Concrete Pavers and Reseal Pavers and Restore Concrete Base (excluding paver supply) Fee Market 823.00 10% per m2

SCHEDULE OF FEES and CHARGES 2022/23

Re-lay Stone, Brick or Concrete Pavers and Reseal Pavers where no base repairs are required (excluding paver supply)

Fee Market per m2 412.00 10%

Supply Replacement Stone Pavers

All Quantities Market per m2 530.00 10%

Supply Replacement Brick or Concrete Pavers

Market

per m2

112.00

10%

All Quantities

Notes for Decorative paving

- 1. To aid sustainability the City encourages the preservation of existing pavers wherever possible.
- 2. Cracked and sawcut pavers are not reusable. Full paver replacement for all non-reusable pavers will be added to Permanent Restoration to ensure Per Road Opening laid condition can be restored.
- 3. Reusable Pavers must be returned to the City Stoneyard in a clean state (free of adhesive and/or mortar) to be accepted for reuse.
- 4. City Stoneyard Delivery Record of Reusable Pavers (Road Opening Permit details plus reusable paver type and quantity in m2) is required to avoid the cost of replacement pavers being added to the Permanent Restoration charges.
- 5. Pavers may only be returned to the City Stoneyard during business hours and following prior arrangement.
- 6. The City cannot guarantee availability of replacement pavers. Supply of replacement pavers may require research and sourcing from commercial suppliers at the Applicant's cost.
- 7. Where exact matching pavers are no longer available the closest match alternative paver will be substituted and, due to size, texture or colour variations may require the replacement of a larger area than the initially measured permanent restoration at the Applicant's cost.

Description	Pricing			
	Code	Unit of Measure	\$ Fee	GST
MISCELLANEOUS INFRASTRUCTURE CHARGES				
MISCELLANEOUS INFRASTRUCTURE CHARGES		P 11		
Note: For all sites in the public domain, including utility restoration	sites where a	pplicable		
Stormwater Downpipe Connection (property to kerb)	N. 4l 1		202.00	400/
Supply and Lay	Market	per metre	292.00	10%
Crowd Control Barriers				
Hire Fee	Market	per barrier per day	36.00	0%
Delivery - (drop off or pickup)	Market	per delivery	126.00	0%
Recovery of Survey Infrastructure				
Survey to recover the position of survey infrastructure	Full Cost	per field day or part thereof	2850.00	0%
Replacement of Permanent Mark (Types 1, 2, 15)				
Replacement of survey infrastructure (surface) & associated works	Full Cost	each	3100.00	0%
Replacement of Permanent Mark (Types 4, 6, 7, 8 and City Alignment Marks)				
Replacement of survey infrastructure (sub-surface) & associated works	Full Cost	each	5600.00	0%
Supply, Installation and Removal of Street Furniture				
Remove Street Furniture	Full Cost	each	580.00	0%
Supply and Install SFA Bollard	Full Cost	each	1110.00	0%
Supply and Install City of Sydney Bollard	Full Cost	each	3361.00	0%
Supply and Install City of Sydney Bin	Full Cost	each	5817.00	0%
Supply and Install City of Sydney Seat	Full Cost	each	4126.00	0%
Supply and Install City of Sydney Bubbler	Full Cost	each	8018.00	0%
Unlock/Remove Bollard and Reinstate (temporary removal)	Full Cost	per site	143.00	0%
Street or Directional Signage				
Supply Only	Full Cost	each	252.00	0%
Supply and Install	Full Cost	each	705.00	0%

SCHEDULE OF FEES and	CHARGE	S 2022/23		
Description	Pricing			
	Code	Unit of Measure	\$ Fee	GST
MISCELLANEOUS INFRASTRUCTURE CHARGES				
MISCELLANEOUS INFRASTRUCTURE CHARGES				
Make Safe - For all Hazards Make Safe is only used to urgently remove a hazard to the comm.	nunity and day	as not produde the e	ontractor or a	ıthority
from carrying out further works. Photographic evidence of the hazar			ontractor or au	ilriOrity
Hire, Transport, Place Rails and Trestles/Temporary Fencing and Sand Bags	Market	per site	382.00	10%
Remove Public Hazard by placing cold mix or other suitable material or by mechanical grinding	Market	per site	394.00	10%
Place or Remove Steel Plate or other suitable cover	Market	per site	394.00	10%
Hire of Steel Plate or other suitable cover (min 7 days)	Market	per site	179.00	10%
Hire of Steel Plate or other suitable cover - after 7 days	Market	per day	30.00	10%
Fill Subsided Trench on Road/Footpath failure with appropriate material	Market	per site	585.00	10%
Damage to the City's infrastructure (market rate, subject to quotes received by the City's contractors)	Market	per site	Fee + GST	10%
Cleaning and Sealing of Granite or Other Type Pavers				
Fee	Market	per m2	55.00	10%
Pit Lid Infill to Match Surrounding Material Type				
Supply and Install Infill Material	Market	per m2	776.00	10%
Supply Metal Infill Pit Lid (Class D - suitable for road and footpath)	Market	per m2	2579.00	10%
Reset of private service access lids installed above/below				
finished service level		1-	057.00	400/
Fee	Market	each	657.00	10%
Spotter Standby Fee - for excavation work near high pressure gas infrastructure				
Fee	Market	each	220.00	10%
Unknown/Complex Works/Technical Inspections Allows for, but not limited to: staff or contractor investigative costs tests; stormwater drainage repairs - gully pits, pipes, lines, pit lintels affected by road openings (such as chicanes, pedestrian refuges, a	s, sub-soil dra	ins; replacement of t	raffic calming f	
Recovery of City costs for hidden damage to affected surrounding/adjacent infrastructure, plus 35% overhead fee	Full Cost	each	Fee	0%
Artwork on Footway/Roadway or in Public Domain e.g.: mosaics, in-fill lettering, special materials and shapes etc.				
Recovery of City Costs	Full Cost	per site	Fee	0%

Full Cost

Fee

0%

each

Based on the cost of removal (as assessed by Ausgrid) of Ausgrid-owned lighting assets

Street Lighting Modifications

Recovery of City Costs

SCHEDULE OF FEES and	CHARGE	S 2022/23		_
Description	Pricing			
	Code	Unit of Measure	\$ Fee	GST
CAR SHARING PROGRAM				
CAR SHARE PARKING				
Car Share Parking Fees				
Car Share Parking Space Application, Installation & Administration Fee	Partial Cost	per bay	2515.00	0%
Administration Fee (for minor changes to bays i.e.: change of operator)	Partial Cost	per bay	485.00	0%
Removal of a Car Share space (Recovery of the City's costs)	Full Cost	per bay	Fee	0%
Replacement Annual Car Share Permit	Partial Cost	per permit per year	29.00	0%
Parking Space Levy (Recovery of the City's costs)	Full Cost	per bay	Fee	0%
Car Share Annual Permit Fee	Partial Cost	per permit per year	182.00	0%
New Car Share Operator Application Fee	Partial Cost	per application	1748.00	0%
RESIDENT PARKING				
RESIDENT PARKING PERMITS				
Resident Parking Permit - Differential Fee (sticker attached to window)				
All Precincts				
1st Permit				
Very Low Environmental Impact - GVG Emissions 111.9 or	Partial Cost	p.a./ permit	44.00	0%
less (was 4 stars or more), motorcycles and scooters Low Environmental Impact - GVG Emissions 112-186.5	Partial Cost	p.a./ permit	63.00	0%
(was 3 to 3.5 stars) Standard Fee - Medium Environmental Impact - GVG	Partial Cost	p.a./ permit	84.00	0%
Emissions 186.6-261.1 (was 2 to 2.5 stars) OR not in GVG High Environmental Impact - GVG Emissions 261.2 or more	Partial Cost	p.a./ permit	167.00	0%
(was 1.5 stars or less)				
2nd Permit				
Very Low Environmental Impact - GVG Emissions 111.9 or less (was 4 stars or more), motorcycles and scooters	Partial Cost	p.a./ permit	65.00	0%
Low Environmental Impact - GVG Emissions 112-186.5 (was 3 to 3.5 stars)	Partial Cost	p.a./ permit	97.00	0%
Standard Fee - Medium Environmental Impact - GVG Emissions 186.6-261.1 (was 2 to 2.5 stars) OR not in GVG	Partial Cost	p.a./ permit	129.00	0%
High Environmental Impact - GVG Emissions 261.2 or more	Partial Cost	p.a./ permit	255.00	0%

(was 1.5 stars or less)

Description	Pricing			
Description	Code	Unit of Measure	\$ Fee	GST
RESIDENT PARKING			,	
RESIDENT PARKING PERMITS				
Pensioners on Full Benefits				
1st Permit Very Low Environmental Impact - GVG Emissions 111.9 or	Partial Cost	n a / normit	6.00	0%
less (was 4 stars or more), motorcycles and scooters	Parliai Cost	p.a./ permit	0.00	0%
Low Environmental Impact - GVG Emissions 112-186.5 (was 3 to 3.5 stars)	Partial Cost	p.a./ permit	10.00	0%
Standard Fee - Medium Environmental Impact - GVG Emissions 186.6-261.1 (was 2 to 2.5 stars) OR not in GVG	Partial Cost	p.a./ permit	13.00	0%
High Environmental Impact - GVG Emissions 261.2 or more (was 1.5 stars or less)	Partial Cost	p.a./ permit	26.00	0%
2nd Permit				
Very Low Environmental Impact - GVG Emissions 111.9 or less (was 4 stars or more), motorcycles and scooters	Partial Cost	p.a./ permit	28.00	0%
Low Environmental Impact - GVG Emissions 112-186.5 (was 3 to 3.5 stars)	Partial Cost	p.a./ permit	41.00	0%
Standard Fee - Medium Environmental Impact - GVG Emissions 186.6-261.1 (was 2 to 2.5 stars) OR not in GVG	Partial Cost	p.a./ permit	56.00	0%
High Environmental Impact - GVG Emissions 261.2 or more (was 1.5 stars or less)	Partial Cost	p.a./ permit	112.00	0%
Replacement Resident Parking Permit				
Very Low Environmental Impact - GVG Emissions 111.9 or less (was 4 stars or more), motorcycles and scooters	Partial Cost	per permit	14.00	0%
Low Environmental Impact - GVG Emissions 112-186.5 (was 3 to 3.5 stars)	Partial Cost	per permit	21.00	0%
Standard Fee - Medium Environmental Impact - GVG Emissions 186.6-261.1 (was 2 to 2.5 stars) OR not in GVG	Partial Cost	per permit	27.00	0%
High Environmental Impact - GVG Emissions 261.2 or more (was 1.5 stars or less)	Partial Cost	per permit	55.00	0%
3-month, Interim and Temporary Construction Work Permits (dependent on eligibility)				
Very Low Environmental Impact - GVG Emissions 111.9 or less (was 4 stars or more), motorcycles and scooters	Partial Cost	per permit	44.00	0%
Low Environmental Impact - GVG Emissions 112-186.5 (was 3 to 3.5 stars)	Partial Cost	per permit	63.00	0%
Standard Fee - Medium Environmental Impact - GVG Emissions 186.6-261.1 (was 2 to 2.5 stars) OR not in GVG	Partial Cost	per permit	84.00	0%
High Environmental Impact - GVG Emissions 261.2 or more (was 1.5 stars or less)	Partial Cost	per permit	167.00	0%
Support Worker Parking Permit				
Limit of 1 Permit for each vehicle used to provide in-home care	Partial Cost	p.a./ permit	56.00	0%
Replacement permit (subject to submission of statutory declaration)	Partial Cost	p.a./ permit	28.00	0%
Carers' Parking Permit				
Limit of 1 Permit per household annually	Partial Cost	p.a./permit	56.00	0%
Replacement Permit (subject to submission of statutory declaration)	Partial Cost	p.a./permit	28.00	0%

SCHEDULE OF FEES and CHARGES 2022/23

Description	Pricing Code	Unit of Measure	\$ Fee	GST
RESIDENT PARKING				
RESIDENT PARKING PERMITS				
Resident Visitor Parking Permit				
Individual scratch card parking permits (dependent on				
eligibility). Note: annual allotments in lots of 10 are able to be				
purchased.				
One Visitor Parking Permit - Standard	Partial Cost	per scratch card	2.00	0%
One Visitor Parking Permit - Pensioner on full benefits	Partial Cost	per scratch card	1.00	0%
Zone A Permit - 10 Permit annual allocation	Partial Cost	p.a./ allotment	20.00	0%
Zone A Permit - 30 Permit annual allocation	Partial Cost	p.a./ allotment	60.00	0%
Zone A Permit - 40 Permit annual allocation	Partial Cost	p.a./ allotment	80.00	0%
Zone A Permit - 10 Permit annual allocation - pensioner	Partial Cost	p.a./ allotment	10.00	0%
Zone A Permit - 30 Permit annual allocation - pensioner	Partial Cost	p.a./ allotment	30.00	0%
Zone A Permit - 40 Permit annual allocation - pensioner	Partial Cost	p.a./ allotment	40.00	0%
Zone B Permit - 20 Permit annual allocation	Partial Cost	p.a./ allotment	40.00	0%
Zone B Permit - 40 Permit annual allocation	Partial Cost	p.a./ allotment	80.00	0%
Zone B Permit - 60 Permit annual allocation	Partial Cost	p.a./ allotment	120.00	0%
Zone B Permit - 20 Permit annual allocation - pensioner	Partial Cost	p.a./ allotment	20.00	0%
Zone B Permit - 40 Permit annual allocation - pensioner	Partial Cost	p.a./ allotment	40.00	0%
Zone B Permit - 60 Permit annual allocation - pensioner	Partial Cost	p.a./ allotment	60.00	0%
Visitor Parking Permit - Tradespersons				
Limit of six 1-week permits per household annually	Partial Cost	p.a./permit	56.00	0%
Business Parking Permit				
Initial Business Parking Permits				
Very Low Environmental Impact - GVG Emissions 111.9 or less (was 4 stars or more), motorcycles and scooters	Partial Cost	per permit	30.00	0%
Low Environmental Impact - GVG Emissions 112-186.5 (was 3 to 3.5 stars)	Partial Cost	per permit	44.00	0%
Standard Fee - Medium Environmental Impact - GVG Emissions 186.6-261.1 (was 2 to 2.5 stars) OR not in GVG	Partial Cost	per permit	57.00	0%
High Environmental Impact - GVG Emissions 261.2 or more (was 1.5 stars or less)	Partial Cost	per permit	113.00	0%
Replacement Business Parking Permits				
Very Low Environmental Impact - GVG Emissions 111.9 or	Partial Cost	per permit	16.00	0%
less (was 4 stars or more), motorcycles and scooters	i artiai oost	por pormit	10.00	070
Low Environmental Impact - GVG Emissions 112-186.5	Partial Cost	per permit	.23.00	0%
(was 3 to 3.5 stars) Standard Fee - Medium Environmental Impact - GVG	Partial Cost	per permit	29.00	0%
Emissions 186.6-261.1 (was 2 to 2.5 stars) OR not in GVG	i aitiai COSt	hei heiiiiir	23.00	U /0
High Environmental Impact - GVG Emissions 261.2 or more (was 1.5 stars or less)	Partial Cost	per permit	56.00	0%

Description	Pricing		^ -	
PARKING STATIONS	Code	Unit of Measure	\$ Fee	GST
GOULBURN ST PARKING STATION				
Permanent Parking				
Unreserved Parking - Hybrid Vehicle	Market	monthly	330.00	10%
Unreserved Parking - General	Market	monthly	440.00	10%
Unreserved Parking (Resident Parking within 500 metres)	Market	monthly	374.00	10%
Reserved Parking - General	Market	monthly	550.00	10%
Unreserved Parking - Motorcycle/Moped	Market	monthly	80.00	10%
		•		
Casual Parking		fl=1=1=	44.00	400/
Casual Parking - maximum hourly rate	Market	flat rate	11.00	10%
Casual Parking - maximum daily rate	Market	flat rate	50.00	10%
Evening Rates (entry and exit conditions apply)				
Monday - Friday (maximum charge)	Market	flat rate	20.00	10%
Weekend Parking Rates (entry and exit conditions apply)				
Weekends and Public Holidays (maximum charge)	Market	flat rate	20.00	10%
Casual Parking Meter Rates - Other Transport Modes				
Motorcycle/Moped	Market	per hour	1.00	10%
Motorcycle/Moped	Market	flat rate	7.00	10%
Reduced Parking Fee - Rooftop Special (if offered)				
Fee - maximum charge (entry and exit conditions apply)	Market	flat rate	20.00	10%
Lost Ticket Fee		e 1 .	5 0.00	400/
Monday - Sunday, Public Holidays	Market	per ticket	50.00	10%
		per day		
After Hours Release of Vehicle				
Monday - Sunday, Public Holidays	Market	per vehicle	55.00	10%
Discount Parking				
Community Groups	Market	flat rate	12.00	10%
Charity Groups	Market	flat rate	12.00	10%
Police	Market	flat rate	15.00	10%
Approved City of Sydney Contractors working at Car Park	Zero	flat rate	0.00	10%
Approved only of cyclicy contractors working at our rank	2010	natrato	0.00	1070
Parking Rates - Parking Station Special Events				
For special events held within parking stations				
Parking Rates				
Weekdays - per space (maximum charge)	Market	per day	25.00	10%
Weekends - per space (maximum charge)	Market	per day	20.00	10%
Security Deposit - Parking Station Special Events				
For special events held within parking stations				
Security Deposit				
15% of Total Hire Cost - minimum \$1,000.00	Security	per day	Fee	0%
	Deposit			
Administration/Cleaning Fees - Events				
Fee (on Application)	Market	per event	Fee	10%
· (-····	mannot	PO1 010111	. 00	1070
Commercial Filming at Parking Stations				
As per Filming on Council Streets, Parks and Open Space				
Additional venue hire rates apply per building by negotiation	Market	per hour	Fee	0%

Description	Pricing Code	Unit of Measure	\$ Fee	GST
PARKING STATIONS			•	
KINGS CROSS PARKING STATION				
Permanent Parking				
Unreserved Parking - Hybrid Vehicle	Market	monthly	165.00	10%
Unreserved Parking - General	Market	monthly	264.00	10%
Unreserved Parking (Resident Parking within 500 metres)	Market	monthly	205.00	10%
Reserved Parking - General	Market	monthly	308.00	10%
Unreserved Parking - Motorcycle/Moped	Market	monthly	80.00	10%
Casual Parking				
Casual Parking - maximum hourly rate	Market	flat rate	9.00	10%
Casual Parking - maximum daily rate	Market	flat rate	40.00	10%
Evening Bates (entry and exit conditions apply)				
Evening Rates (entry and exit conditions apply) Monday - Friday (maximum charge)	Market	flat rate	20.00	10%
	mamor	at rate	_0.00	107
Weekend Parking Rates (entry and exit conditions apply)	M =! 1	flott-	20.00	400
Weekends (maximum charge)	Market	flat rate	20.00	10%
Casual Parking - Other Transport Modes				
Motorcycle/Moped	Market	per hour	1.00	10%
Motorcycle/Moped	Market	flat rate	7.00	10%
Garage Parking				
Small	Market	monthly	350.00	10%
Large	Market	monthly	385.00	10%
Lost Ticket Fee				
Monday - Sunday, Public Holidays	Market	per ticket per day	40.00	10%
Discount Parking		. ,		
Community Groups	Market	flat rate	12.00	10%
Charity Groups	Market	flat rate	12.00	10%
Police	Market	flat rate	10.00	10%
Approved City of Sydney Contractors working at Car Park	Zero	flat rate	0.00	10%
Reduced Parking Fee - Basement Special (if offered)				
Fee - maximum charge (entry and exit conditions apply)	Market	flat rate	20.00	10%
Parking Rates - Parking Station Special Events				
For special events held within parking stations				
Parking Rates				
Weekdays - per space	Market	per day	15.00	10%
Weekends - per space	Market	per day	15.00	10%
Security Deposit - Parking Station Special Events	Maritot	po. day	.0.00	.07.
For special events held within parking stations Security Deposit				
15% of Total Hire Cost - minimum \$1,000.00	Security	per day	Fee	0%
• • • • • • • • • • • • • • • • • • •	Deposit	, ,		
Administration/Cleaning Fees - Events				
Fee (on application)	Market	per event	Fee	10%
, ,,	Market	por overit	1 00	10 /
Commercial Filming at Parking Stations				
As per Filming on Council Streets, Parks and Open Space			_	
Additional venue hire rates apply per building by negotiation	Market	per hour	Fee	0%

Description	Pricing			
•	Code	Unit of Measure	\$ Fee	GST
TICKET PARKING				
TICKET PARKING CHARGES				

The peak and off-peak rates outlined below apply to defined areas within the LGA. A map of the defined areas, and the peak and off-peak hours, are displayed on the Council website. The rate charged by a particular ticket machine may vary, depending on demand.

Refer to: https://www.cityofsydney.nsw.gov.au/explore/getting-around/parking/parking-meters

Peak Rates		9		
Area 1	Market	per hour	7.80	10%
Area 2	Market	per hour	6.60	10%
Area 3	Market	per hour	5.60	10%
Off Peak Rates				
Area 1	Market	per hour	4.60	10%
Area 2	Market	per hour	4.60	10%
Area 3	Market	per hour	3.60	10%
Ticket Parking Space Usage Fees				
Applications - 3 business days notice is recommended				
Administration Fee	Full Cost	per application	60.00	0%
Administration Fee - amendments and cancellations after initial application	Full Cost	per application	60.00	0%
Use of Ticket Parking Space - per space or 6m of kerb (Monday - Friday)	Full Cost	per space per day	85.00	0%
Use of Ticket Parking Space - per space or 6m of kerb (Saturday, Sunday and Public Holidays)	Full Cost	per space per day	60.00	0%
Ticket Parking Machine Removal/Relocation Fees				
Administration Fee	Market	per application	60.00	0%
Administration Fee - amendments and cancellations after initial application	Full Cost	per application	60.00	0%
Ticket Parking Machine Relocation Fees (on new footing)				
Per machine	Market	per relocation	1092.00	0%
Ticket Parking Machine Removal Fees				
Per machine	Market	per removal	306.00	0%
Ticket Parking Machine installation on New Footing Per machine	Full Cost	per installation	765.00	0%
Ticket Parking Machine Reinstallation on Existing Footing		·		
Per machine	Full Cost	per re-installation	306.00	0%
Tariff Programming				
Per machine	Market	per tariff / programming	72.00	10%
Tariff Card Replacement				
Per machine	Market	per replacement	31.00	10%

Description	Pricing			
	Code	Unit of Measure	\$ Fee	GST
CLEANSING & WASTE				
CLEANSING & WASTE - PLANT AND LABOUR				
Labour Hire				
Minimum Charge: 4 Hours. All plant must be operated by				
City of Sydney staff			00.00	400/
Supervisor	Market	per hour	60.00	10%
Supervisor (Nights & Weekends)	Market	per hour	100.00	10%
Supervisor (Public Holidays)	Market	per hour	149.00	10%
Operator	Market	per hour	55.00	10%
Operator (Nights and Weekends)	Market	per hour	78.00	10%
Operator (Public Holidays)	Market	per hour	116.00	10%
Plant Hire				
All plant must be operated by City of Sydney staff				
2 Tonne Tipper / Response Truck	Market	per 4 hours	254.00	10%
Road Sweeper	Market	per hour	350.00	10%
Garbage Compactor	Market	per hour	248.00	10%
Footway Sweeper	Market	per hour	215.00	10%
Stream Plant	Market	per 4 hours	254.00	10%
Mobile Garbage Bin - Hire 240L	Market	per bin	12.00	10%
Mobile Garbage Bin - Delivery and Retrieval per 15 240L Bin count	Market	per delivery	254.00	10%
Mobile Garbage Bin - Hire 660L	Market	per bin	32.00	10%
Mobile Garbage Bin - Hire 1100L	Market	per bin	42.00	10%
Mobile Garbage Bin - Delivery and Retrieval	Market	per delivery	254.00	10%
per 4 660L/1100L Bin count				
Skip Bin Hire	Market	per unit	1958.00	10%
Other Charges				
Tipping Fees - General Waste	Full Cost	per tonne	Fee + GST	10%
Tipping Fees - Comingled Recycling	Full Cost	per tonne	Fee + GST	10%
Graffiti Removal (recovery of the City's costs)	Full Cost	per hour	Fee + GST	10%

SCHEDULE OF FEES and		S 2022/23		
SCHEDULE OF FEES and	CHARGE	.5-2022/23		
Description	Pricing			
·	Code	Unit of Measure	\$ Fee	GS1
CLEANSING & WASTE				
DOMESTIC WASTE CHARGES				
Domestic Waste Management Annual Availability Charge				
(DWMAAC) Single Services				
Minimum Domestic Waste Charge (<120 Ltr Bin)	Full Cost	annual	323.00	0%
Domestic Waste Charge (120 Ltr Bin)	Full Cost	annual	491.00	0%
Domestic Waste Charge (240 Ltr Bin)	Full Cost	annual	987.00	0%
• ,				
Shared Services				
Determined by the total domestic waste bin capacity at the site, divided across the eligible rateable properties:				
Minimum: up to 80 Ltrs				
Standard: 81 Ltrs to 160 Ltrs				
Large: 161 Ltrs to 240 Ltrs				
Extra Large: over 240 Ltrs				
For further information, please refer to the City's				
Revenue Policy.				
Minimum Domestic Waste Charge	Full Cost	annual	323.00	0%
Minimum Domestic Waste Charge 2 x weekly	Full Cost	annual	372.00	0%
Minimum Domestic Waste Charge 3 x weekly	Full Cost	annual	411.00	0%
Standard Domestic Waste Charge	Full Cost	annual	491.00	0%
Standard Domestic Waste Charge 2 x weekly	Full Cost	annual	532.00	0%
Standard Domestic Waste Charge 3 x weekly	Full Cost	annual	586.00	0%
Large Domestic Waste Charge	Full Cost	annual	770.00	0%
Large Domestic Waste Charge 2 x weekly	Full Cost	annual	814.00	0%
Large Domestic Waste Charge 3 x weekly	Full Cost	annual	879.00	0%
Extra Large Domestic Waste Charge 1 x weekly	Full Cost	annual	987.00	0%
Extra Large Domestic Waste Charge 2 x weekly	Full Cost	annual	1031.00	0%
Extra Large Domestic Waste Charge 3 x weekly	Full Cost	annual	1075.00	0%
· · ·				
7 Day Collection Area Charge	Full Coot	onnual	E04.00	00/
7 Day Collection Area Charge	Full Cost	annual	524.00	0%
STORMWATER MANAGEMENT SERVICE CHARGE				
Annual Charge				
Residential - Non-Strata	Full Cost	per property	25.00	0%
Strata Lot within Residential building	Full Cost	per lot	12.50	0%
Business - Non-Strata	Full Cost	per 350sq.m or	25.00	0%
		part thereof		
Strata lot within non-residential building (proportion of	Full Cost	per lot	Fee	0%
Business - Non Strata Charge - minimum charge of \$5.00)				

CCHEDI		and CIIAI	RGES 2022/23
	II		K(9ES /11////

Description	Pricing			
	Code	Unit of Measure	\$ Fee	GST
CLEANSING & WASTE				
RESOURCE RECOVERY - DOMESTIC WASTE SERVICE				
Mobile Garbage Bin (MGB) Replacement				
Charges include supply and delivery of the bin				
General Waste Bin (Red)	Montest		405.00	00/
50 litre bin	Market	per bin	125.00	0%
60 litre bin	Market	per bin	90.00	0%
70 litre bin	Market	per bin	180.00	0%
80 litre bin	Market	per bin	85.00	0%
120 litre bin	Market	per bin	90.00	0%
240 litre bin	Market	per bin	100.00	0%
360 litre bin	Market	per bin	150.00	0%
660 litre bin	Market	per bin	700.00	0%
1100 litre bin	Market	per bin	800.00	0%
Recycling Bin (Yellow)				
Recycling bin	Zero	per bin	0.00	0%
Organic Waste Bin (Green)				
Organic waste bin	Zero	per bin	0.00	0%
-	_0.0	P 0. 0	0.00	0,0
Food Scraps Bin				
Food Scraps Caddy	Partial Cost	per bin	10.00	0%
Food Scraps Bin - 70 litre	Partial Cost	per bin	140.00	0%
Repair of Mobile Garbage Bins (MGB)				
includes supply and replacement, and recycling of replaced part				
Lids				
up to 360 litre bin	Market	per bin /	30.00	0%
		repair incident		0,0
660 litre bin	Market	per bin /	180.00	0%
		repair incident		
1100 litre bin	Market	per bin /	220.00	0%
		repair incident		
Wheels				
up to 360 litre bin	Partial Cost	per bin /	35.00	0%
up to occ mile on	r artial Cool	repair incident	00.00	070
660 litre bin	Partial Cost	per bin /	65.00	0%
		repair incident		
1100 litre bin	Partial Cost	per bin /	65.00	0%
		repair incident		

Description	Pricing	Hair of Managemen	6 5	007
FILMING	Code	Unit of Measure	\$ Fee	GST
FILMING AND STILL PHOTOGRAPHY ON COUNCIL STREETS,				
PARKS AND OPEN SPACES				
Ultra Low Impact Filming ("News Crew Style")				
Generally less than 10 crew, 1 camera, sound and 1 light,				
not on the road, and no disruption to public access or services				
or parking requirements				
Application Fee	Legislative	per booking	0.00	0%
Low Impact Filming				
11-25 crew, minimal vehicles, minimal equipment/lighting,				
small unit base				
Application Fee	Legislative	per booking	150.00	0%
Site Inspection	Legislative	per booking	150.00	0%
Use of Ticket Parking (Monday - Friday) - per space or	Market	per car space	42.50	0%
6m of kerb	Full Coot	per half day	000 00	00/
Late Application Fee	Full Cost	per booking	600.00	0%
Parking Fees				
Use of Ticket Parking (Monday - Friday) - per space or	Market	per car space	85.00	0%
6m of kerb		per day	00.00	00/
Use of Ticket Parking (Saturday - Sunday) - per space or 6m of kerb	Market	per car space per day	60.00	0%
Use of Ticket Parking (Saturday - Sunday) - per space or	Market	per car space	30.00	0%
6m of kerb	Market	per half day	00.00	070
		, ,		
Medium Impact Filming				
26-50 crew, max 10 trucks, some equipment, unit base	Lagialativa	nor booking	200.00	00/
Application Fee Site Inspection	Legislative Legislative	per booking per booking	300.00 150.00	0% 0%
Late Application Fee	Full Cost	per booking per booking	1200.00	0%
	i uli Cost	per booking	1200.00	0 /0
Parking Fees				
Use of Ticket Parking (Monday - Friday)	Market	per car space	85.00	0%
Use of Ticket Parking (Monday - Friday) - per space or	Market	per day per car space	42.50	0%
6m of kerb	Market	per half day	42.50	0 /0
Use of Ticket Parking (Saturday - Sunday)	Market	per car space	60.00	0%
		per day		
Use of Ticket Parking (Saturday - Sunday) - per space or	Market	per car space	30.00	0%
6m of kerb		per half day		
High Impact Filming				
More than 50 crew, more than 10 trucks, significant construction,				
extensive equipment, large unit base				
Application Fee	Legislative	per booking	500.00	0%
Site Inspection	Legislative	per booking	150.00	0%
Late Application Fee	Full Cost	per booking	2000.00	0%
Parking Fees				
Use of Ticket Parking (Monday - Friday)	Market	per car space	85.00	0%
		per day		
Use of Ticket Parking (Monday - Friday) - per space or	Market	per car space	42.50	0%
6m of kerb		per half day		
Use of Ticket Parking (Saturday - Sunday)	Market	per car space	60.00	0%
Use of Ticket Parking (Saturday - Sunday) - per space or	Market	per day	30.00	0%
6m of kerb	iviainel	per car space per half day	30.00	U70
		r wwy		

SCHEDULE OF FEES and CHARGES 2022/23				
Description	Pricing		^ -	0.07
FILMING	Code	Unit of Measure	\$ Fee	GST
FILMING AND STILL PHOTOGRAPHY ON COUNCIL STREETS, PARKS AND OPEN SPACES				
City of Sydney as a Tourist Destination When the production's primary purpose is to highlight the City of Sydney as a tourist destination				
Application Fee	Zero	per booking	0.00	0%
Site Inspection	Zero	per booking	0.00	0%
Parking Fees				
Use of Ticket Parking (Monday - Friday)	Market	per car space per day	by negotiation	0%
Use of Ticket Parking (Monday - Friday) - per space or 6m of kerb	Market	per car space per half day	by negotiation	0%
Use of Ticket Parking (Saturday - Sunday)	Market	per car space per day	by negotiation	0%
Use of Ticket Parking (Saturday - Sunday) - per space or 6m of kerb	Market	per car space per half day	by negotiation	0%
Parking Only When filming in private property and parking is required				
Application Fee - Parking Only	Legislative	per booking	150.00	0%
Late Application Fee	Full Cost	per booking	600.00	0%
Parking Fees				
Use of Ticket Parking (Monday - Friday) - per space or 6m of kerb	Market	per car space per day	85.00	0%
Use of Ticket Parking (Monday - Friday) - per space or 6m of kerb	Market	per car space per half day	42.50	0%
Use of Ticket Parking (Saturday - Sunday) - per space or 6m of kerb	Market	per car space per day	60.00	0%
Use of Ticket Parking (Saturday - Sunday) - per space or 6m of kerb	Market	per car space per half day	30.00	0%
Traffic Control Assessment				
Low (Partial Road Closure - stop/slow traffic control on local or Council managed road - Police consultation required)	Legislative	per assessment	300.00	0%
Medium (Partial Road Closure - stop/slow traffic control on a multi-lane or state road - Police and RTA consultation required)	Legislative	per assessment	100.00	0%
Road Closure fees and charges are subject to Traffic Committee Approval and appear under Street Events in this Schedule of Fees and Charges.				

Market

Market

75.00

150.00

per hour

per hour

10%

0%

Miscellaneous Charges

Site Supervision (Minimum 4 hour call out)

Catering in Park or Open Space if filming on private property

Description	Pricing	Unit of Magazina	¢ Гоо	CCT
VENUE HIRE	Code	Unit of Measure	s \$ Fee	GST
Venue Hire Fees and associated charges relating to Sydney Tow Barnet Long Room at Customs House are detailed in Appendix 1	n Hall, Town H	all House, Padding	ton Town Hall a	and the
PUBLIC LIABILITY INSURANCE (ALL VENUES) All parties hiring City facilities are required to provide proof of a \$10 million Public Liability Insurance Policy before bookings can be confirmed. Individuals and small community groups unable to provide insurance cover, may make application to be covered under the City's Community Engagement Liability Policy at the following fee rates:				
Level 1 Venue Booking Fees < \$450 excluding GST	Partial Cost	per booking	30.00	10%
Level 2 Venue Booking Fees between \$450 and \$1800 excluding GST	Partial Cost	per booking	110.00	10%
Level 3 Venue Booking Fees > \$1800 excluding GST	Partial Cost	per booking	225.00	10%
MARKETS .				
Ongoing Markets				
Venue Hire				
Registered Charity or NFP Operator - 10% of gross stall holder fees (new markets attract no fee for the first 12 months	Market	per booking	Fee + GST	10%

Market

Market

per booking

per booking

Fee + GST

Fee + GST

10%

10%

of operation)

Site Maintenance Fee By Negotiation

Commercial Operator - 20% of gross stall holder fees

SCHEDULE OF FEES and	CHARGE	S 2022/23		
Description	Pricing Code	Unit of Measure	\$ Fee	GST
COMMUNITY HALL HIRE	Jude	Jint of Measure	ψ166	551
DISCOUNTED HIRE RATES				
All Hirers				
15% discount may be applied for block bookings of seven or more days for eligible hirers, on application, and subject to availability.	Partial Cost	per booking	Fee + GST	10%
Community/Not for Profit Organisation/Social Enterprise				
50% Discount applies to standard hire fee. Further discounts may be available to community groups on application only (conditions apply)	Partial Cost	per booking	Fee + GST	10%
Self-Help Groups				
50% Discount applies to Community/ Not for Profit organisations/Social Enterprise fee. Available to self-help and support groups on application only (conditions apply). Further discounts available to self-help groups on application	Partial Cost	per booking	Fee + GST	10%
STANDARD HIRE RATES				
Alexandria Town Hall, Redfern Town Hall, Glebe Town Hall, Erskineville Town Hall, Waterloo Town Hall Main Hall at all of the above venues (excluding Glebe Town Hall)				
Weekday rate per hour	Market	per hour	59.00	10%
Weekday evening, weekend and public holiday rate per hour	Market	per hour	89.00	10%
Weekday full day rate	Market	per day	355.00	10%
Weekend and public holiday full day rate	Market	per day	895.00	10%
Main Hall - Glebe Town Hall only				
Weekday rate per hour	Market	per hour	71.50	10%
Weekday evening, weekend and public holiday rate per hour	Market	per hour	107.00	10%
Weekday full day rate	Market	per day	430.00	10%
Weekend and public holiday full day rate	Market	per day	1325.00	10%
Meeting Room (at all the above venues)				
Weekday rate per hour	Market	per hour	36.00	10%
Weekday evening, weekend and public holiday rate per hour	Market	per hour	56.00	10%
Weekday full day rate	Market	per day	215.00	10%
Weekend and public holiday full day rate	Market	per day	560.00	10%
Small Hall (at all the above venues)				
Weekday rate per hour	Market	per hour	51.00	10%
Weekday evening, weekend and public holiday rate per hour	Market	per hour	71.50	10%
Weekday full day rate	Market	per day	305.00	10%
Weekend and public holiday full day rate	Market	per day	715.00	10%
• • •		, ,		
Chamber Hall A or B (half hall) - Glebe Town Hall only Weekday rate per hour	Market	per hour	44.00	10%
Weekday evening, weekend and public holiday rate per hour	Market	per hour	56.00	10%
Weekday full day rate	Market	per day	260.00	10%
Weekend and public holiday full day rate	Market	per day	550.00	10%
Abraham Mott Hall	N 4 =l. · ·	<u>.</u>	F0 00	4007
Weekday rate per hour	Market	per hour	59.00	10%
Weekday evening, weekend and public holiday rate per hour	Market Market	per hour	89.00 355.00	10%
Weekday full day rate	Market	per day	355.00	10%

Market

per day

895.00

10%

Weekend and public holiday full day rate

Description	Pricing Code	Unit of Measure	\$ Fee	GST
COMMUNITY HALL HIRE				
STANDARD HIRE RATES				
Peter Forsyth Auditorium				
Weekday rate per hour	Market	per hour	63.00	10%
Weekday evening, weekend and public holiday rate per hour	Market	per hour	68.50	10%
Weekday full day rate	Market	per day	375.00	10%
Weekend and public holiday full day rate	Market	per day	680.00	10%
Brown St, Newtown				
Weekday rate per hour	Market	per hour	51.00	10%
Weekday evening, weekend and public holiday rate per hour	Market	per hour	71.50	10%
Weekday full day rate	Market	per day	305.00	10%
Weekend and public holiday full day rate	Market	per day	715.00	10%
Benledi Community Room				
Weekday rate per hour	Market	per hour	51.00	10%
Weekday evening, weekend and public holiday rate per hour	Market	per hour	71.50	10%
Weekday full day rate	Market	per day	305.00	10%
Weekend and public holiday full day rate	Market	per day	715.00	10%
Sudney Bork Devilien (Alex Devideen Feeility)				
Sydney Park Pavilion (Alan Davidson Facility) Weekday rate per hour	Market	per hour	71.50	10%
Weekday evening, weekend and public holiday rate per hour	Market	per hour	140.00	10%
Weekday full day rate	Market	per booking	430.00	10%
Weekend and public holiday full day rate	Market	per booking per booking	1410.00	10%
Cliff Noble Centre, Booler Centre, Abraham Mott Centre, Reg Murphy Centre, Harry Jensen Centre (per room/area), Joseph Sargeant Centre, Redfern Oval Community Room, Mary McDonald Centre, Ron Williams Centre, St Helens Centre				
Weekday rate per hour	Partial Cost	per hour	48.00	10%
Weekday evening, weekend and public holiday rate per hour	Partial Cost	per hour	52.00	10%
Weekday full day rate	Market	per day	285.00	10%
Weekend and public holiday full day rate	Market	per day	520.00	10%
Voluntary Support Services	Partial Cost	per booking	0.00-15.00	10%
The Rex Centre				
Weekday rate per hour	Market	per hour	59.00	10%
Weekday evening, weekend and public holiday rate per hour	Market	per hour	68.50	10%
Weekday full day rate	Market	per day	355.00	10%
Weekend and public holiday full day rate	Market	per day	680.00	10%
Tote Building Community Space Main Room and Community Spaces				
Weekday rate per hour	Market	per hour	48.00	10%
Weekday evening, weekend and public holiday rate per hour	Market	per hour	52.00	10%
Weekday full day rate	Market	per day	285.00	10%
Weekend and public holiday full day rate	Market	per day	520.00	10%
Meeting Rooms				
Weekday rate per hour	Market	per hour	24.50	10%
Weekday evening, weekend and public holiday rate per hour	Market	per hour	26.00	10%
Weekday full day rate	Market	per day	143.00	10%
Weekend and public holiday full day rate	Market	per day	260.00	10%

Description	Pricing Code	Unit of Measure	\$ Fee	GS1
COMMUNITY HALL HIRE		- The state of the		
STANDARD HIRE RATES				
East Sydney Community Arts Centre	Monkot	nor hour	49.00	400/
Weekday rate per hour Weekday evening, weekend and public holiday rate per hour	Market Market	per hour per hour	48.00 52.00	10% 10%
Weekday full day rate	Market	per day	285.00	10%
Weekend and public holiday full day rate	Market	per day	520.00	10%
Darlinghurst Community Space				
Weekday rate per hour	Market	per hour	48.00	10%
Weekday evening, weekend and public holiday rate per hour	Market	per hour	52.00	10%
Weekday full day rate	Market	per day	285.00	10%
Weekend and public holiday full day rate	Market	per day	520.00	10%
Harold Park Tram Shed Community Space Weekday rate per hour	Market	per hour	71.50	10%
Weekday evening, weekend and public holiday rate per hour	Market	per hour	107.00	107
Weekday full day rate	Market	per day	430.00	10%
Weekend and public holiday full day rate	Market	per day	1350.00	10%
	Markot	po. day	1000.00	107
Robyn Kemmis Reserve Community Space Weekday rate per hour	Market	per hour	32.50	10%
Weekday evening, weekend and public holiday rate per hour	Market	per hour	49.50	10%
Weekday full day rate	Market	per day	200.00	10%
Weekend and public holiday full day rate	Market	per day	495.00	10%
Community	Partial Cost	per booking	0.00-15.00	10%
Sydney Park Cycling Centre				
Weekday rate per hour	Market	per hour	32.50	10%
Weekday evening, weekend and public holiday rate per hour	Market	per hour	49.50	10%
Weekday full day rate	Market	per day	200.00	10%
Weekend and public holiday full day rate	Market	per day	495.00	10%
Community	Partial Cost	per booking	0.00-15.00	10%
119 Redfern Street Redfern	Manhai		00.50	400
Weekday rate per hour	Market	per hour	32.50	10%
Weekday evening, weekend and public holiday rate per hour Weekday full day rate	Market Market	per hour	49.50 200.00	10% 10%
Weekend and public holiday full day rate	Market	per day per day	495.00	10%
Community	Partial Cost	per booking	0.00-15.00	10%
ADDITIONAL CHARGES				
Applies to all Community Halls				
Additional Charges				
Elections - Election Day surcharge (charged in addition to the applicable daily rate)	Full Cost	per election	1300.00	10%
Cleaning Fee - quoted upon request	Market	per booking	Fee + GST	10%
Security Fee - quoted upon request	Market	per booking	Fee + GST	10%
Room set up - quoted upon request	Market	per booking	Fee + GST	10%
Weddings Surcharge (Fee plus 10%)	Market	per booking	Fee + GST	10%
Lighting Rig Operator (Glebe Town Hall only) - quoted upon request	Market	per booking	Fee + GST	10%
Additional Site Inspections (by appointment, subject to availability)	Full Cost	per booking	85.00	10%
Rehearsal Rate	David-LO :	nor beatite :	Foo : 00T	400
Discounts available for rehearsals at selected venues - on application only (conditions apply)	Partial Cost	per booking	Fee + GST	10%

Description	Pricing Code	Unit of Measure	\$ Fee	GST
<u>LIBRARY HIRE</u>				
HIRE OF LIBRARY AS A VENUE				
Hire of Library as a venue				
Venue Hire - Commercial	Market	per hour	220.00	10%
Venue Hire - Community	Market	per hour	110.00	10%
Staff site supervision	Full Cost	per supervisor per hour	Fee + GST	10%
Security (recovery of the City's costs)	Full Cost	per booking	Fee + GST	10%
AV Technician - quoted upon request (minimum: 3 hours)	Market	per hour	Fee + GST	10%
Damage to equipment/furniture (recovery of the City's costs)	Full Cost	per repair	Fee + GST	10%
Cleaning Fee - applied if additional cleaning required (recovery of the City's costs)	Full Cost	per clean	Fee + GST	10%
Late Exit Fee (all library rooms and facilities)	Partial Cost	per half hour	56.00	10%
Cancellation Fee	Partial Cost	per cancellation	36.00	10%
Customs House Library Available during library opening hours only Level 2 Meeting Room				
Commercial	Market	per hour	63.00	10%
Community Groups	Partial Cost	per hour	31.50	10%
Additional Charges Cancellation Fee - applied if booking is cancelled within 24 hours of booking	Partial Cost	per booking	31.50	10%
Training Room				
Commercial	Market	per hour	63.00	10%
Community	Partial Cost	per hour	31.50	10%
HIRE OF LIBRARY MEETING/TRAINING/IT ROOMS				
Kings Cross Library Available during library opening hours only Training Room				
Commercial	Market	per hour	63.00	10%
Community Groups	Partial Cost	per hour	31.50	10%
Additional Charges				
Cleaning Fee - applied if additional cleaning required (recovery of the City's costs)	Full Cost	per clean	Fee + GST	10%
AV Technician - quoted upon request	Market	per booking	Fee + GST	10%
Damage to equipment/furniture (recovery of the City's costs)	Full Cost	per repair	Fee + GST	10%
Surry Hills Library Available during library opening hours only Training Room Commercial	Market	per hour	63.00	10%
Community Groups	Partial Cost	per hour	31.50	10%
Additional Charges				
Additional Charges Cleaning Fee - applied if additional cleaning required (recovery of the City's costs)	Full Cost	per clean	Fee + GST	10%
AV Technician - quoted upon request	Market	per booking	Fee + GST	10%
Damage to equipment/furniture (recovery of the City's costs)	Full Cost	per repair	Fee + GST	10%

Description	Pricing	Unit of Managers	¢ 5	COT
LIDDADVIHDE	Code	Unit of Measure	\$ Fee	GST
LIBRARY HIRE				
HIRE OF LIBRARY MEETING/TRAINING/IT ROOMS				
Green Square Library Tower				
	Mortot	per bour	62.00	100/
Computer Lab - Commercial	Market Partial Cost	per hour	63.00	10% 10%
Computer Lab - Community		per hour	31.50	
Computer Lab - Student	Zero	per hour	0.00	10%
Music Room - Commercial	Market	per hour	63.00	10%
Music Room - Community Groups	Partial Cost	per hour	31.50	10%
Music Room - Students	Partial Cost	per hour	16.00	10%
Anything Room - Commercial	Market	per hour	63.00	10%
Anything Room - Community	Partial Cost	per hour	31.50	10%
Anything Room - Student	Zero	per hour	0.00	10%
Rainbow Room - Commercial	Market	per hour	63.00	10%
Rainbow Room - Community	Partial Cost	per hour	31.50	10%
Tower - Additional Charges				
Cleaning Fee - applied if additional cleaning required (recovery of the City's costs)	Full Cost	per clean	Fee + GST	10%
Security - quoted upon request for bookings outside library opening hours	Market	per booking	Fee + GST	10%
AV Technician - quoted upon request	Market	per booking	Fee + GST	10%
Damage to equipment/furniture (recovery of the City's costs)	Full Cost	per repair	Fee + GST	10%
Cancellation Fee - applied if booking is cancelled within 24 hours of booking	Partial Cost	per booking	31.50	10%
Meeting Rooms				
Available during library opening hours only				
Aqua Room - Commercial	Market	per hour	47.00	10%
Aqua Room - Community Groups	Partial Cost	per hour	23.50	10%
Aqua Room - Student	Zero	per hour	0.00	10%
Yellow Room - Commercial	Market	per hour	47.00	10%
Yellow Room - Community Groups	Partial Cost	per hour	23.50	10%
Yellow Room - Students	Zero	per hour	0.00	10%
Navy Room - Commercial	Market	per hour	47.00	10%
Navy Room - Community Groups	Partial Cost	per hour	23.50	10%
Navy Room - Students	Zero	per hour	0.00	10%
Meeting Rooms - Additional Charges				
Cleaning Fee - applied if additional cleaning required (recovery of the City's costs)	Full Cost	per clean	Fee + GST	10%

Description	Pricing			
	Code	Unit of Measure	\$ Fee	GST
LIBRARY HIRE				
HIRE OF LIBRARY MEETING/TRAINING/IT ROOMS				
Darling Square Library				
Level 1				
Idea Space - Half - Commercial	Market	per hour	53.00	10%
Idea Space - Half - Community Groups	Partial Cost	per hour	26.50	10%
Idea Space - Half - Student	Zero	per hour	0.00	10%
Idea Space - Full - Commercial	Market	per hour	94.00	10%
Idea Space - Full - Community Groups	Partial Cost	per hour	47.00	10%
Idea Space - Full - Student	Zero	per hour	0.00	10%
Meeting Room - Commercial	Market	per hour	47.00	10%
Meeting Room - Community Groups	Partial Cost	per hour	23.50	10%
Meeting Room - Students	Zero	per hour	0.00	10%
Additional Charges - Idea Space				
Cleaning Fee - applied if additional cleaning required (recovery of the City's costs)	Full Cost	per clean	Fee + GST	10%
AV Technician - quoted upon request	Market	per booking	Fee + GST	10%
Damage to equipment/furniture (recovery of the City's costs)	Full Cost	per repair	Fee + GST	10%
Cancellation Fee - applies if booking is cancelled within 24 hours of booking	Partial Cost	per booking	31.50	10%
Additional Charges - Meeting Room				
Cleaning Fee - applied if additional cleaning required (recovery of the City's costs)	Full Cost	per clean	Fee + GST	10%
Level 2				
Available during library opening hours only				
Meeting Room - Commercial	Market	per hour	47.00	10%
Meeting Room - Community	Partial Cost	per hour	23.50	10%
Meeting Room - Students	Zero	per hour	0.00	10%
Additional Charges		·		
Cleaning Fee - applied if additional cleaning required (recovery of the City's costs)	Full Cost	per clean	Fee + GST	10%
Damage to equipment/furniture (recovery of the City's costs)	Full Cost	per repair	Fee + GST	10%

SCHEDUL	LE OF FEES	and CHAR	GES 2022/23
---------	------------	----------	-------------

Description	Pricing Code	Unit of Measure	\$ Fee	GST
COMMUNITY CENTRES				
SURRY HILLS LIBRARY & COMMUNITY CENTRE				
Security Deposit				
Standard Rate	Security Deposit	per hire	540.00	0%
Community Rate	Security Deposit	per hire	107.00	0%
Function Room Hire				
Standard Rate (8am - 5pm)	Market	per hour	57.00	10%
Local Community / Not for Profit Organisations (8am - 5pm)	Partial Cost	per hour	28.50	10%
Standard Rate (Sunday-Wednesday, 5pm-midnight)	Market	per hour	112.00	10%
Local Community / Not for Profit Organisations (Sunday-Wednesday, 5pm-midnight)	Partial Cost	per hour	28.50	10%
Standard Rate (Thursday-Saturday, 5pm-midnight)	Market	per hour	224.00	10%
Local Community / Not for Profit Organisations (Thursday-Saturday, 5pm-midnight)	Partial Cost	per hour	57.00	10%
Commercial Bookings - Bump In/Out	Market	per hour	33.50	10%
Security staff for evenings	Market	per officer per hour	Fee + GST	10%
RECREATION / COMMUNITY CENTRES				
REDFERN COMMUNITY CENTRE				
Centre Hire				
Community Rate - all spaces - on application (conditions apply)	Partial Cost	per hour	0.00 - 30.50	10%
Meeting / Activity Room / Kitchen	D (1.10)		04.00	400/
Standard	Partial Cost	per hour	34.00	10%
Performance Space / Youth Space Standard	Partial Cost	per hour	56.50	10%
Ctudia Equipment				
Studio Equipment PA Operator	Full Cost	per hour	48.00	10%
Small Equipment (amps, mics etc) - concession/community rate	Partial Cost	per day	0.00 -	10%
		. ,	30.50	
Studio Ticket Training - Community	Partial Cost	per course	0.00 - 36.00	10%
Studio Ticket Training - Standard	Partial Cost	per course	60.00	10%
Studio Use				
Community Groups Studio use	Partial Cost	per hour	0.00 - 30.50	10%
Standard Studio use (commercial/government)	Partial Cost	per hour	56.50	10%
Studio Operator - Senior	Full Cost	per hour	75.50	10%
Studio Operator - Basic	Full Cost	per hour	50.00	10%
Additional Venue Hire Costs				
Staffing out of hours	Full Cost	each	Fee + GST	10%

5 • • •	Duinina			
Description	Pricing Code	Unit of Measure	\$ Fee	GST
RECREATION / COMMUNITY CENTRES	Code	Unit of Measure	\$ Fee	GSI
ULTIMO COMMUNITY CENTRE				
Court Hire - Community				
3/4 Court - Basketball / Netball / Volleyball	Partial Cost	per hour	30.50	10%
Outdoor full court	Partial Cost	per hour	20.00	10%
Outdoor full court - after hours	Market	per hour	40.00	10%
Casual Court Use - per person	Partial Cost	per use	0.00 - 7.00	10%
Court Hire - Standard				
3/4 Court - Basketball / Netball / Volleyball	Market	per hour	44.00	10%
Outdoor full court	Market	per hour	28.00	10%
Outdoor full court - after hours	Market	per hour	56.00	10%
Casual use per person	Market	per hour	0.00 - 7.00	10%
Casual basketball 10 visit pass	Market	per hour	39.00	10%
Sports Competition				
Sports Competition	Market	per comp	565.00	10%
Sports Competition - Weekly Fee	Market	per week	57.00	10%
Venue Hire				
Community/Not for Profit groups - a 50% discount applies to				
the standard hire fee. Further discounts may be available to community groups on application only (conditions apply)				
Special Event Court Hire Special Event Court Hire - Indoor Court	Market	per hour	117.00	10%
Special Event Court Hire - Mudoir Court Special Event Court Hire - Court Peak	Full Cost	per hour	245.00	10%
(11.30am-2.30pm and 5.30pm-10.30pm Monday to Friday, 9.00am-1.00pm Saturday)	Full Cost	per nour	243.00	10 %
Special Event Court Hire - Outdoor Court	Market	per hour	88.00	10%
Art / Craft Room - Group hire rate				
Standard Rate	Market	per hour	41.00	10%
Jack Byrne Hall Hire				
Standard Rate	Market	per hour	86.00	10%
Jack Byrne Hall Hire - After Hours				
Standard Rate	Market	per hour	185.00	10%
Littlebridge Hall Hire				
Standard Rate	Market	per hour	69.50	10%
Littlebridge Hall Hire - After hours				
Standard Rate	Market	per hour	138.00	10%
Seminar Rooms 1 & 2				
Standard Rate	Market	per hour	52.50	10%
Seminar Rooms 1 & 2 - After Hours				
Standard Rate	Market	per hour	102.00	10%
Courtyard - Area 1 or Area 2				
Area 1 and Area 2 can be hired separately or together. If both are hired together the fee is doubled.				
Standard Rate	Market	per area, per hour	40.50	10%
Equipment Hire and Sales				
Equipment Hire	Partial Cost	each	0.00 - 60.00	10%
Equipment and Materials Sales (at market rate)	Market	per item	Fee + GST	10%
Additional Venue Hire Costs				
Staffing out of hours	Full Cost	each	Fee + GST	10%

SCHEDULE OF FEES and	CHARGE	S 2022/23		
Description	Pricing			
Description	Code	Unit of Measure	\$ Fee	GST
RECREATION / COMMUNITY CENTRES	Oode	Offic Of Micasure	Ψισσ	
PYRMONT COMMUNITY CENTRE				
For gymnasium fees, up to a 30% discount off standard rates may apply for specific marketing initiatives. Further discounts off standard rates may be offered on application.				
Gymnasium - Standard				
6 month membership	Market	each	250.00	10%
3 month membership	Market	each	189.00	10%
1 month membership	Market	each	66.00	10%
10 visit pass	Market	each	90.00	10%
Casual visit	Market	each	9.70	10%
Gymnasium - Community				
6 month membership	Partial Cost	each	100.00	10%
3 month membership	Partial Cost	each	58.00	10%
1 month membership	Partial Cost	each	25.00	10%
10 visit pass	Partial Cost	each	42.00	10%
Casual visit	Partial Cost	each	4.70	10%
Other Gymnasium Fees				
Fitness Assessment and Fitness Program	Partial Cost	each	0.00 - 54.00	10%
Court Hire - Community				
Outdoor Full Court	Market	per hour	20.00	10%
Court Hire - Standard				
Outdoor Full Court	Market	per hour	28.00	10%
Venue Hire				
Community/Not for Profit groups - a 50% discount applies to the standard hire fee. Further discounts may be available to community groups on application only (conditions apply)				
Large area				
Standard Rate	Market	per hour	41.00	10%
Small area		•		
Standard Rate	Market	per hour	33.00	10%
Additional Venue Hire Costs				
Staffing out of hours	Full Cost	each	Fee + GST	10%
Equipment Hire & Sales				
Equipment Hire	Partial Cost	each	0.00 -	10%

Market

Equipment and Materials Sales (at market rate)

60.00

Fee + GST

10%

each

SCHEDULE OF FEES and	CHARGE	S 2022/23		
Description	Pricing Code	Unit of Measure	\$ Fee	GST
RECREATION / COMMUNITY CENTRES				
JUANITA NIELSEN CENTRE (WOOLLOOMOOLOO)				
For gymnasium fees, up to a 30% discount off standard rates may apply for specific marketing initiatives. Further discounts off standard rates may be offered on application.				
Gymnasium - Community				
6 month membership	Partial Cost	per person	100.00	10%
3 month membership	Partial Cost	per person	58.00	10%
1 month membership	Partial Cost	per person	25.00	10%
10 Visit Pass	Partial Cost	per person	42.00	10%
Casual visit	Partial Cost	per visit	4.70	10%
Gymnasium - Standard				
6 month membership	Partial Cost	per person	337.00	10%
3 month membership	Partial Cost	per person	194.00	10%
1 month membership	Partial Cost	per person	83.00	10%
10 Visit Pass	Partial Cost	per person	117.50	10%
Casual visit	Partial Cost	per visit	15.00	10%
Equipment Hire and Sales				
Equipment Hire	Partial Cost	each	0.00 -	10%
• •			50.00	
Equipment and Materials Sales (at market rates)	Market	each	Fee + GST	10%
Venue Hire				
Community/Not for Profit groups - a 50% discount applies to the standard hire fee. Further discounts may be available to community groups on application only (conditions apply)				
Community Hall/Community Room 1/OSHC Room	Partial Cost	per hour	57.00	10%
Community Room 2	Partial Cost	per hour	24.50	10%
Consultation Room	Partial Cost	per hour	32.00	10%
Consultation Room 1/2 Day rate (4 hrs)	Partial Cost	per half day	78.00	10%
Consultation Room Full Day rate (8 hrs)	Partial Cost	per day	107.00	10%
Additional Charges				
Cleaning Fee	Market	per booking	Fee + GST	10%
Security Fee - quoted upon request	Market	per booking	Fee + GST	10%
Room set up - quoted upon request	Market	per booking	Fee + GST	10%
Commercial Kitchen surcharge (fee + 25%)	Market	per booking	Fee + GST	10%
Weddings surcharge (fee + 10%)	Market	per booking	Fee + GST	10%
Day rate discount of 10% may be offered on application	Warket	perbooking	1001001	1070
Additional Venue Hire Costs				
Staffing out of hours	Full Cost	per hour	Fee + GST	10%
Other Gymnasium Fees				
Fitness Assessment and Fitness Program	Partial Cost	each	0.00 -	10%
	. artial Cool	0.0011	54.00	.070
Gymnasium - Off peak restricted hours				
6 month membership	Partial Cost	per person	168.00	10%
3 month membership	Partial Cost	per percen	97.50	10%

3 month membership

1 month membership

Partial Cost

Partial Cost

per person

per person

10%

10%

97.50

41.50

Description	Pricing			
	Code	Unit of Measure	\$ Fee	GST
RECREATION / COMMUNITY CENTRES				
KING GEORGE V RECREATION CENTRE				
For gymnasium fees, up to a 30% discount off standard rates may apply for specific marketing initiatives. Further discounts off standard rates may be offered on application.				
Gymnasium - Standard				
Ezypay - 12 month (52 weeks)	Partial Cost	per fortnight	37.00	10%
12 month membership	Market	each	775.00	10%
Ezypay - non-contract	Market	per fortnight	46.00	10%
20 visit pass	Market	each	280.00	10%
Casual visit	Market	each	16.00	10%
7 day pass	Market	each	40.00	10%

12 month montpolonip	Markot	odon	770.00	1070
Ezypay - non-contract	Market	per fortnight	46.00	10%
20 visit pass	Market	each	280.00	10%
Casual visit	Market	each	16.00	10%
7 day pass	Market	each	40.00	10%
Gymnasium - Community				
12 month membership	Partial Cost	each	235.00	10%
Ezypay - non-contract	Partial Cost	per fortnight	14.00	10%
Casual visit	Partial Cost	each	4.70	10%
3 month membership	Full Cost	each	58.00	10%
1 month membership	Full Cost	each	25.00	10%
10 visit pass	Partial Cost	each	42.00	10%
Other Gymnasium Fees				
Personal Trainer/Medical Practitioner Fee - Individual	Market	per fortnight	345.00	10%
Personal Trainer/Medical Practitioner Fee - Individual	Market	per day	69.00	10%
Personal Trainer/Medical Practitioner Fee - Individual under 25	Partial Cost	per fortnight	260.00	10%
Initial/First Visit Fee (during promotional periods only)	Zero	each	0.00	10%
Membership Cancellation fee - as per terms & conditions	Partial Cost	each	Fee + GST	10%
10 visit pass - Community Partner Program only	Partial Cost	each	0.00 - 50.00	10%
Corporate visit package (minimum 3 memberships)	Market	per fortnight	37.00	10%
Off-Peak Group Gym Hire (minimum 15 persons)	Market	per person	9.50	10%

Description	Pricing	limit of Managers	¢ Г	COT
DECREATION / COMMUNITY CENTRES	Code	Unit of Measure	\$ Fee	GST
RECREATION / COMMUNITY CENTRES KING GEORGE V RECREATION CENTRE				
Court Hire - Community				
Basketball / Netball - Indoor full court	Partial Cost	per hour	60.00	10%
Basketball / Netball - Indoor half court	Partial Cost	per hour	32.00	10%
Volleyball Recreational	Partial Cost	per hour	45.00	10%
Badminton	Partial Cost	per hour	45.00 17.00	10%
Outdoor full court - Futsal	Partial Cost	per hour	45.00	10%
	Partial Cost	•		
Casual court use (per person)	Partial Cost	per hour	0.00 - 7.00	10%
Court Hire - Standard				
Basketball/Netball - Indoor full court	Market	per hour	80.50	10%
Basketball/Netball - Indoor half court	Market	per hour	43.00	10%
Volleyball international	Market	per hour	158.00	10%
Volleyball recreational	Market	per hour	60.00	10%
Badminton	Market	per hour	22.50	10%
Outdoor full court - Futsal	Market	per hour	60.00	10%
Casual court use (per person)	Market	per hour	0.00 - 7.00	10%
Casual basketball - 10 visit pass	Market	each	50.00	10%
Special Event Court Hire - Indoor Court	Market	per hour	123.00	10%
Special Event Court Hire - Court Peak	Full Cost	per hour	245.00	10%
(11.30am - 2.30pm & 5.30pm - 10.30pm Mon to Fri,				
9.00am - 1.00pm Sat)				
Special Event Court Hire - Outdoor Court	Market	per hour	89.00	10%
Sports Competitions				
Senior Teams (Standard 16 Week Competition Entry Fee)	Market	per comp	1400.00	10%
Venue Hire				
Community Room - Standard	Market	per hour	56.00	10%
Community Room - Community Group	Partial Cost	per hour	28.00	10%
Fitness Centre Exercise Floor - Standard	Market	per hour	75.00	10%
Fitness Centre Exercise Floor - Community Group	Market	per hour	37.50	10%
	Markot	pormour	07.00	1070
Additional Venue Hire Costs	5 " 6 .			400/
Staffing out of hours	Full Cost	each	Fee + GST	10%
Equipment Hire and Sales				
Shower use (non program users)	Partial Cost	per use	0.00 - 3.00	10%
Equipment Hire	Partial Cost	each	0.00 -	10%
• •			60.00	
Equipment and Materials Sales (at market rates)	Market	per Item	Fee + GST	10%

SCHEDULE OF FEES and CHARGES 2022/23				
Description	Pricing			
	Code	Unit of Measure	\$ Fee	GST
FILMING AND EVENTS AT COMMUNITY FACILITIES				
COMMERCIAL FILMING/PHOTOSHOOTS				
Additional venue hire rates apply. Refer to required facility for				
applicable rates				
Recreation, Activity and Community Centre Filming Charges				
Application Fee	Legislative	per booking	300.00	0%
Site Inspection Fee	Full Cost	per booking	150.00	0%
Late Application Fee	Full Cost	per booking	1200.00	0%
ADDITIONAL CHARGES AT COMMUNITY FACILITIES				
ADDITIONAL CHARGES				
Promotional and Advertising Events at Community Facilities				
Application Fee - commercial and private users	Full Cost	per event	215.00	10%
Site Inspection Fee	Full Cost	per booking	165.00	10%
Late Application Fee	Full Cost	per booking	1020.00	10%
Commemoration Services at Community Facilities				
(Some conditions apply)				
All user categories	Zero	per hour per location	0.00	10%
Additional Venue Hire Costs at all Community Facilities				
Applies to all centres				
Staffing out of hours	Full Cost	each	Fee + GST	10%
Elections - Election Day surcharge (charged in addition to the applicable daily rate)	Full Cost	per election	1290.00	10%

SCHEDULE OF FEES and	CHARGE	S 2022/23		
CONTEDUCE OF FEED and	TOTIV.ITOE	0 1011/10		
Description	Pricing			
Description	Code	Unit of Measure	\$ Fee	GST
CITY LEISURE FACILITIES				
Definitions related to City Leisure Services fees and charges can	be found at Ap	pendix 3		
INDOOR AQUATIC FACILITIES				
Cook & Phillip Park, Ian Thorpe Aquatic Centre and				
Gunyama Park Aquatic & Recreation Centre Pool Entry				
Casual Entry				
Adults	Market	each	8.30	10%
Concession	Partial Cost	each	6.20	10%
Families				
Family (2 adult, 2 children)	Market	per group	22.00	10%
Additional family member - adult	Market	each	8.30	10%
Additional family member - child	Market	each	6.20	10%
Swim/Steam/Sauna				
Adult	Market	each	15.90	10%
Concession	Partial Cost	each	11.90	10%
Swim/Stoom/Souna Multi Vigit Dage (10 vigit)				
Swim/Steam/Sauna Multi Visit Pass (10 visit) Adult	Market	per pass	143.00	10%
Concession	Partial Cost	per pass	108.00	10%
Spectator	r artial Coor	po. pass		1070
All ages	Partial Cost	each	4.00	10%
City Access Card				
Aquatic	Partial Cost	each	2.00	10%
Multi Visit Pass (10 Visit)	Partial Cost	per pass	20.00	10%
Hydro Class	Partial Cost	each	4.00	10%
Swimming Club	Partial Cost	each	2.00	10%
Gym	Partial Cost	each	5.50	10%
Fitness Class	Partial Cost	each	4.00	10%
Swimming Lesson	Partial Cost	each	4.00	0%
360 Go (Multi Visit Passes 20 visit)				
Adult	Market	per pass	132.60	10%
Concession	Partial Cost	per pass	100.00	10%
360 Family Package				
Standard	Partial Cost	per fortnight	98.00	10%
Concession	Partial Cost	per fortnight	73.50	10%
360 Pro Swim only Membership				
Unlimited swimming only				
Joining Fee	Partial Cost	each	52.00	10%
Joining Fee (Concession)	Partial Cost	each	39.50	10%
Adult	Market	per fortnight	37.50	10%
Concession	Partial Cost	per fortnight	28.50	10%

Market

Market

Partial Cost

each

each

each

112.50

57.50

12.50

10%

10%

10%

Other Fees

Course - Provide First Aid

Card/Band Replacement

Course - Provide CPR

COLLEGI	U E AE EEEA	
SCHEDI		and CHARGES 2022/23

Description	Pricing			
OLTAL FIGURE FACILITIES	Code	Unit of Measure	\$ Fee	GST
CITY LEISURE FACILITIES Definitions related to City Leisure Services fees and charges can	he found at Ar	nandiv 3		
INDOOR AQUATIC FACILITIES	be lound at Ap	репих 3		
Cook & Phillip Park, lan Thorpe Aquatic Centre and				
Gunyama Park Aquatic & Recreation Centre				
Schools (plus Lane Hire)				
DEC program LGA public schools only (no lane hire)	Partial Cost	each	2.00	10%
Teacher supervised lesson	Partial Cost	each	4.60	10%
Centre supervised lesson	Partial Cost	each	9.00	10%
Lane Hire - Community (plus pool entry)				
25 metre	Partial Cost	per lane/hr	14.50	10%
50 metre	Partial Cost	per lane/hr	21.00	10%
Carnival Booking Fee (refundable) - maximum 6 lanes	Security Deposit	per booking	261.00	0%
Lane Hire - Commercial (plus pool entry)				
25 metre	Partial Cost	per lane/hr	21.00	10%
50 metre	Partial Cost	per lane/hr	42.00	10%
Program Pool (part of)	Partial Cost	per lane/hr	48.50	10%
Hydrotherapy Pool	Partial Cost	per hr	229.00	10%
Aquatic Programs				
Aquarobics classes	Market	per class	20.50	10%
Aquarobics Seniors	Market	per class	15.50	10%
Aquarobic Multi (10 visit pass)	Partial Cost	per pass	184.00	10%
Aquarobic Concession Multi (10 visit pass)	Partial Cost	per pass	138.00	10%
Aqua Natal (2 sessions per week x 8 weeks)	Market	each	216.50	10%
Aqua Natal - Non Members (2 sessions per week x 8 weeks)	Market	each	270.50	10%
Hydrotherapy (Aquatic Therapy) Classes	5 110 1	45 .	00.00	4004
Adult	Partial Cost	per 45 mins	20.00	10%
Concession	Partial Cost	per 45 mins	15.00	10%
Exercise Physiologist Services				
NDIS - Exercise Physiologist	Partial Cost	per 60 mins	155.00	10%
NDIS - Personal Training	Partial Cost	per 60 mins	58.50	10%
Department of Veterans Affairs	Partial Cost	per 60 mins	67.50	10%
Medicare - Enhanced Primary Care	Partial Cost	per 60 mins	56.00	10%
Private Health - Enhanced Primary Care	Partial Cost	per 60 mins	85.00	10%
Workcover	Partial Cost	per 60 mins	112.50	10%
Private Session	Partial Cost	per 60 mins	85.00	10%
Lockers (2 hours)	Mantal		0.00	400/
Small	Market	per locker	2.00	10%
Large	Market	per locker	3.00	10%
Learn to Swim (Direct Debit and up-front payment options)	B.4 =l . ℓ	man familie 1.4	40.00	001
1st child	Market	per fortnight	42.00	0%
2nd child	Partial Cost	per fortnight	39.50	0%
3rd child	Partial Cost	per fortnight	37.50	0%
Private Lessons			F7 50	221
Individual	Market	per 30 mins	57.50	0%
Double Private	Market	per 30 mins	84.50	0%
Swim Champs	Partial Cost	per 30 mins	8.30	0%

SCHEDULE OF FEES and CHARGES 2022/23				
Description	Pricing			
	Code	Unit of Measure	\$ Fee	GST
CITY LEISURE FACILITIES	un ha found at An	nandiy 2		
Definitions related to City Leisure Services fees and charges ca INDOOR AQUATIC FACILITIES	ni be iound at Ap _l	penaix 3		
Cook & Phillip Park, Ian Thorpe Aquatic Centre and				
Gunyama Park Aquatic & Recreation Centre				
Schools (plus Lane Hire)				
Casual Squad	Market	per hr	17.00	10%
Junior Dolphins	Market	per fortnight	49.00	10%
Swimfit	Market	per entry	17.00	10%
Squad Fees - offered as fortnightly		, ,		
Bronze (minimum 2 sessions per week)	Market	per fortnight	64.00	10%
Silver (minimum 4 sessions per week)	Market	per fortnight	78.00	10%
Gold (minimum 6 sessions per week)	Market	per fortnight	85.00	10%
Platinum Squad (minimum 6 sessions per week)	Market	per fortnight	86.50	10%
Blue Squad (minimum 4 sessions per week)	Market	per fortnight	48.00	10%
360 Pro Health & Fitness Memberships				
Discounts may apply for specific promotions or campaigns				
Membership Packages				
Joining Fees (includes assessment and exercise program)				
Joining Fee	Partial Cost	each	52.00	10%
Joining Fee (Concession)	Partial Cost	each	39.50	10%
Standard Package				
Standard Package - Flexi Term	Market	per fortnight	60.00	10%
12 Plus + Package	Market	per fortnight	45.00	10%
Teen Gym				
Fee	Partial Cost	per fortnight	28.50	10%
Concession Package				
Fee	Partial Cost	per fortnight	39.00	10%
Corporate Package				
Rates are negotiated based on maintaining a	Market	per fortnight	Fee + GST	10%
minimum number of memberships or casual attendances				
Health and Fitness				
Casual	Market	each	23.00	10%
Concession	Market	each	17.50	10%
Personal Training	Market	Cacii	17.50	1070
Single Session (60 mins)	Market	each	102.00	10%
Personal Training Multi Visit Passes	Warket	Cacii	102.00	1070
Single Session (60 mins x 6 pack)	Market	per pass	441.00	10%
Personal Training Package (Direct Debit membership)	Market	per pass	441.00	10 /6
1 Session per week (60 mins)	Market	per fortnight	163.00	10%
2 Sessions per week (60 mins)	Market	per fortnight	306.00	10%
Fitness Programs	Market	performignt	300.00	10 /0
12 weeks (24 sessions) - Member	Market	each	347.00	10%
12 weeks (24 sessions) - Non-member	Market	each	463.00	10%
12 WOOKS (27 303310113) - NUTTHICHIDEL	iviaiKet	Caul	+03.00	1070
Creche				
Members	Partial Cost	per hour	5.20	10%
Non-members	Partial Cost	per hour	9.50	10%

Market

Partial Cost

8.50

6.50

each

each

10%

10%

Sports Hall Casual adult

Casual Concession

SCHEDULE OF FEES and CHARGES 2022/23				
SCHEDULE OF FEES and	CHARGE	3 2022/23		
	Dulaina			
Description	Pricing Code	Unit of Measure	\$ Fee	GST
CITY LEISURE FACILITIES	Code	Offic of Measure	фгее	- 651
Definitions related to City Leisure Services fees and charges can	be found at Ap	pendix 3		
INDOOR AQUATIC FACILITIES	,	,		
Cook & Phillip Park Pool, Ian Thorpe Aquatic Centre and				
Gunyama Park Aquatic & Recreation Centre				
Match Fees, including player registration (up to 15 players)				
Soccer	Market	each	938.50	10%
Netball	Market	each	938.50	10%
Volleyball	Market	each	938.50	10%
Mixed Basketball	Market	each	938.50	10%
Men's Basketball	Market	each	938.50	10%
Court Hire				
Full Court	Market	per hr or part	46.00	10%
Half Court	Market	per hr or part	23.00	10%
Meeting Room Hire (Ian Thorpe Aquatic Centre only)				
The meeting room has a maximum capacity of eight. Audio-visual facilities are not included in the hire fee.				
	Partial Cost	no. b.	17.50	100/
Community Rate Commercial Rate	Partial Cost	per hr	17.50 35.00	10% 10%
Commercial Rate	Partial Cost	per hr	35.00	10%
Birthday Parties				
Catered (includes entry for supervising adult)	Partial Cost	per person	42.00	10%
Non Catered (includes entry for supervising adult)	Partial Cost	per person	26.00	10%
Car Parking (lan Thorpe Aquatic)				
Lost Card Fee	Partial Cost	each	50.00	10%
1/2 hr - 1 hr	Partial Cost	per 1/2 hr	3.30	10%
1 hr - 1.5 hrs	Partial Cost	per 1/2 hr	4.50	10%
1.5 hrs - 2 hrs	Partial Cost	per 1/2 hr	7.40	10%
2 hrs - 2.5 hrs	Partial Cost	per 1/2 hr	12.80	10%
2.5 hrs - 3 hrs	Partial Cost	per 1/2 hr	15.30	10%
3 hrs - 3.5 hrs	Partial Cost	per 1/2 hr	17.90	10%
All Day Rate	Partial Cost	per day	51.00	10%
Car Parking (Gunyama Park Aquatic & Recreation)	D 11 10 1	,	E 00T	400/
Paying customers of the centre are entitled to a 40% discount on their parking meter costs when parking at designated meters	Partial Cost	per visit	Fee + GST	10%
Commercial Filming				
Filming charges apply as per Filming on Council Streets,				
Parks and Open Space				
Additional Venue Hire Rates - by negotiation	Market	per hour	Fee	0%
Booking Cancellation Fee - Less than 7 days prior to booking -	Market	per hour	Fee + GST	10%
100% of hire fee				
Booking Cancellation Fee - More than 7 days prior to booking	Zero	per hour	Fee + GST	10%

- no cancellation fee

Description	Pricing			
	Code	Unit of Measure	\$ Fee	GST
CITY LEISURE FACILITIES				
Definitions related to City Leisure Services fees and charges	can be found at App	oendix 3		
OUTDOOR AQUATIC FACILITIES				
Andrew (Boy) Charlton, Prince Alfred Park and Victoria Page 1997	ark Pools			
Pool Entry				
Casual Entry				
Adult	Market	each	7.20	10%
Concession	Partial Cost	each	5.20	10%
Families		_		
Family (2 Adults/2 Children)	Partial Cost	each	20.50	10%
Additional Family Member - adult	Partial Cost	each	7.20	10%
Additional Family Member - concession	Partial Cost	each	5.20	10%
City Access Card		_		
Aquatic	Partial Cost	each	2.00	10%
Multi Visit Pass (10 Visit)	Partial Cost	per pass	20.00	10%
Swimming Club	Partial Cost	each	2.00	10%
Gym	Partial Cost	each	5.50	10%
Fitness Class	Partial Cost	each	4.00	10%
Swimming Lesson	Partial Cost	each	5.50	0%
Spectator				
All ages	Partial Cost	each	4.00	10%
360 Go (Multi-Visit Passes - 20 visit)				
Adult	Market	each	115.50	10%
Concession	Partial Cost	each	86.50	10%
360 Family Package				
Standard	Partial Cost	per fortnight	98.00	10%
Concession	Partial Cost	per fortnight	73.50	10%
360 Active Swim only Membership				
Unlimited access to all outdoor swimming pools (swim only)	D (1.10)		50.00	400/
Joining Fee	Partial Cost	each	52.00	10%
Joining Fee Concession	Partial Cost	each	39.50	10%
Adult	Partial Cost	each,	24.00	10%
Concession		per fortnight	18.00	10%
Schools (plus Lane Hire)				
DEC program LGA public schools only (no lane hire)	Partial Cost	each	2.00	10%
Teacher Supervised Lesson	Partial Cost	each	4.60	10%
Instructor Supervised Lesson	Partial Cost	each	9.00	10%
•				
Lane Hire (plus entry fee)				
Community	Partial Cost	per lane / hr	21.00	10%
Commercial	Partial Cost	per lane / hr	42.00	10%
Carnival Booking Fee (refundable) - maximum 6 lanes	Security Deposit	per booking	252.50	0%
Aquatic Programs				
Aquarobics classes	Market	per class	20.50	10%
Aquarobic Multi (10 visit pass)	Partial Cost	per pass	184.00	10%
Aquarobic Concession Multi (10 visit pass)	Partial Cost	per pass	138.00	10%
Learn to Swim				
Ecaili to Owilli		nor fortnight	40.00	0%
1st Child	Market	per fortnight	42.00	U70
	Market Partial Cost	per fortnight per fortnight	42.00 39.50	0%
1st Child		per fortnight per fortnight		

Description	Pricing	Half of Managemen	6 - -	ООТ
CITY LEISURE FACILITIES	Code	Unit of Measure	\$ Fee	GST
Definitions related to City Leisure Services fees and charges can	he found at Ar	nendix 3		
OUTDOOR AQUATIC FACILITIES	i bo rouria acriq	ропал о		
Andrew (Boy) Charlton, Prince Alfred Park and Victoria Park	Pools			
Swim Squad	7 0010			
Swim Squad				
Casual	Market	each	17.00	10%
Biathlon				
Member	Market	each	22.50	10%
Non-Member	Market	each	26.50	10%
360 Active Health & Fitness Memberships				
Discounts may apply for specific promotions or campaigns				
360 Active Health & Fitness Membership Packages				
Joining Fee (includes assessment and exercise program)	Partial Cost	each	52.00	10%
Joining Fee Concession	Partial Cost	each	39.50	10%
Adult	Market	per fortnight	43.00	10%
Concession	Partial Cost	per fortnight	32.50	10%
Adult 12 Plus + Package	Market	per fortnight	32.00	10%
Health & Fitness				
Casual				
Adult	Market	each	20.50	10%
Concession	Partial Cost	each	15.30	10%
Personal Training				
Single Session (60 mins)	Market	each	102.00	10%
Personal Training Multi Visit Passes				
Single Session (60 mins x 10 pack)	Market	per pass	441.00	10%
Personal Training Package (Direct Debit membership)				
1 Session per week (60 mins)	Market	per fortnight	163.00	10%
2 Sessions per week (60 mins)	Market	per fortnight	306.00	10%
Fitness Programs				
12 weeks (24 sessions) - Member	Market	each	347.00	10%
12 weeks (24 sessions) - Non-Member	Market	each	463.00	10%
Creche				
Members	Partial Cost	per hour	3.00	10%
Non-Members	Partial Cost	per hour	5.50	10%
Room Hire				
Community Rate	Partial Cost	per hour	39.00	10%
Half day (1-4 hrs)	Partial Cost	per half day	632.50	10%
Full day (4-8 hrs)	Partial Cost	per day	1076.00	10%
Lockers (2 hours)				
Small	Partial Cost	per locker	2.00	10%
Large	Partial Cost	per locker	3.00	10%
Birthday Parties				
Catered (includes entry for supervising adult)	Partial Cost	per person	42.00	10%
Non Catered (includes entry for supervising adult)	Partial Cost	per person	26.00	10%
Other Fees				
Card/Band replacement	Partial Cost	each	12.50	10%
Swim Certificate	Partial Cost	each	26.50	10%
Commercial Filming/ Photo shoots				
Filming charges apply as per Filming on Council Streets,				
Parks and Open Space			- -	221
Additional Venue Hire Rates by negotiation	Market	per hour	Fee	0%

SCHEDULE (SCHEDULE OF FEES and CHARGES 2			
Description	Pricing			
	Code	Unit of Measu		
CITY LEISURE FACILITIES				

2000	Code	Unit of Measure	\$ Fee	GST
CITY LEISURE FACILITIES			•	
Definitions related to City Leisure Services fees and charges can	n be found at Ap	pendix 3		
RUSHCUTTERS BAY PARK TENNIS COURTS & KIOSK				
Casual Court Hire				
Day				
Adult	Partial Cost	per hour	27.50	10%
Concession	Partial Cost	per hour	20.50	10%
City Access Card Holder	Partial Cost	per hour	7.50	10%
Evening, Weekend, Public Holidays	D('-1 O(24.00	400/
Adult	Partial Cost	per hour	34.00	10%
Concession	Partial Cost Partial Cost	per hour	25.50 7.50	10% 10%
City Access Card Holder	Partial Cost	per hour	7.50	10%
Bartley Room				
Community Room (minimum booking 3 hours)	Partial Cost	per hour	26.50	10%
Commercial Hire	Market	per hour	49.00	10%
Refundable Bond	Security Deposit	each	55.00	0%
Daily Rate (8 hours)	Market	per day	199.00	10%
Daily Rate Community (8 hours)	Partial Cost	per day	145.00	10%
PRINCE ALFRED PARK TENNIS COURTS Casual Court Hire Discounts may apply for memberships and promotions Day Adult Concession	Partial Cost Partial Cost	per hour per hour	27.50 20.50	10% 10%
City Access Card Holder	Partial Cost	per hour	7.50	10%
Evening, Weekend, Public Holidays		•		
Adult	Partial Cost	per hour	34.00	10%
Concession	Partial Cost	per hour	25.50	10%
City Access Card Holder	Partial Cost	per hour	7.50	10%
Coronation Centre Community Room		·		
Community Group	Partial Cost	per hour	39.50	10%
Commercial Hire	Partial Cost	per hour	76.00	10%
ALEXANDRIA PARK TENNIS COURTS Casual Court Hire				
Day				
Adult	Partial Cost	per hour	27.50	10%
Concession	Partial Cost	per hour	20.50	10%
City Access Card Holder	Partial Cost	per hour	7.50	10%
Evening, Weekend, Public Holidays		1		
Adult	Partial Cost	per hour	34.00	10%
Concession	Partial Cost	per hour	25.50	10%
City Access Card Holder	Partial Cost	per hour	7.50	10%

SCHEDULE OF FEE	S and CHARGE	S 2022/23		
Description	Pricing			
	Code	Unit of Measure	\$ Fee	GST
CITY LEISURE FACILITIES				
Definitions related to City Leisure Services fees and cha	rges can be found at Ap	pendix 3		
BEACONSFIELD PARK TENNIS COURTS				
Casual Court Hire				
Day Adult	Partial Cost	per hour	27.50	10%
Concession	Partial Cost	per hour	20.50	10%
City Access Card Holder	Partial Cost	per hour	7.50	10%
,	r artial coot	portion	1.00	1070
Evening, Weekend, Public Holidays Adult	Partial Cost	per hour	34.00	10%
Concession	Partial Cost	per hour	25.50	10%
City Access Card Holder	Partial Cost	per hour	7.50	10%
only housest suita house.	r artial coot	portion	1.00	1070
ST JAMES PARK TENNIS COURTS				
Casual Court Hire				
Day				
Adult	Partial Cost	per hour	27.50	10%
Concession	Partial Cost	per hour	20.50	10%
City Access Card Holder	Partial Cost	per hour	7.50	10%
Evening, Weekend, Public Holidays				
Adult	Partial Cost	per hour	34.00	10%
Concession	Partial Cost	per hour	25.50	10%
City Access Card Holder	Partial Cost	per hour	7.50	10%
TURRUWUL PARK TENNIS COURTS				
Casual Court Hire				
Day				
Adult	Partial Cost	per hour	27.50	10%
Concession	Partial Cost	per hour	20.50	10%
City Access Card Holder	Partial Cost	per hour	7.50	10%
Evening, Weekend, Public Holidays				
Adult	Partial Cost	per hour	34.00	10%
Concession	Partial Cost	per hour	25.50	10%
City Access Card Holder	Partial Cost	per hour	7.50	10%
CYCLING				

Cycling Programs

T-shirts - Adult

T-shirts - Children

Guided Rides Program

Adult Cycling/Bike Maintenance Course

Bike Hire Charge at cycling events

Fees and Charges 2022/23 Fees 78

Partial Cost

Partial Cost

Partial Cost

Partial Cost

Partial Cost

per person

per person

per item

per item

per item

25.00

20.00

30.00

20.00

20.00

10%

10%

10%

10%

10%

Description	Pricing Code	Unit of Measure	\$ Fee	GST
CITY LEISURE FACILITIES			V 1 2 2	
Definitions related to City Leisure Services fees and charges can le	be found at Ap	pendix 3		
PERRY PARK RECREATION CENTRE				
Basketball, netball, volleyball, futsal, badminton				
Indoor Courts				
Casual Entry				
(minimum: 30 minutes)	5 4 6 4			400/
Standard	Partial Cost	per person	7.00	10%
City Access Card (Student)	Partial Cost	per person	3.50	10%
Standard - 10 visit pass	Partial Cost	each	65.00	10%
Casual Court Hire - Full Court				
Adult	Market	per hour	80.50	10%
Concession	Partial Cost	per hour	60.00	10%
Court Hire Rate - Regular Booking	Partial Cost	per hour	72.00	10%
Casual Court Hire - Half Court				
Adult	Market	per hour	44.50	10%
Concession	Partial Cost	per hour	33.50	10%
Badminton Court Hire - Full Court				
Adult	Market	per hour	22.50	10%
Concession	Partial Cost	per hour	17.00	10%
		,		, .
Futsal International Court Hire - Full Court				
Both a hire fee and a set-up/pack down fee apply				
Adult	Market	per hour	161.00	10%
Set-up/pack-down	Market	per hour	Fee + GST	10%
Bump in / bump out	Market	per hour	Fee + GST	10%
Event Hire Costs				
Indoor Courts - peak (minimum 2 courts, minimum 5 hours)	Market	per hour	240.00	10%
		per court		
Indoor Courts - off-peak (minimum 2 courts, minimum 5 hours)	Market	per hour	120.00	10%
		per court		
Bump in / bump out	Market	per hour	Fee + GST	10%
Additional Event / Booking Hire Costs				
Cleaning	Market	per event/booking	54.00	10%
Clouring	Markot	por overrepooning	01.00	1070
Deposit (Refundable)	Security	per event	Fee	0%
	Deposit	'		
Advertising - internal hanging of banner (minimum 5 hours)	Market	per event	540.00	10%
Staff - minimum of 2 staff (outside of advertised opening times)	Full Cost	per hour	Fee + GST	10%
Equipment Hire	Partial Cost	each	0.60 -	10%
			25.00	
Cancellation Court Hire Fees - less than 7 days	Partial Cost	per booking	Fee + GST	10%
(100% of hire fee)				
Cancellation Event Hire Fees - more than 4 weeks	Partial Cost	per event	Fee + GST	10%
(10% of hire deposit)	B 41.5			
Cancellation Event Hire Fees - less than 4 weeks	Partial Cost	per event	Fee + GST	10%
(50% of hire deposit)	Dortiol Coot	nor overt	Eco + CCT	400/
Cancellation Event Hire Fees - less than 7 days (100% of hire deposit)	Partial Cost	per event	Fee + GST	10%
(10070 of fill doposity				

AAHEDH		GFS 2022/23
	3NA	にこしら フロンファフィ

Description	Pricing			
	Code	Unit of Measure	\$ Fee	GST
CITY LEISURE FACILITIES				
Definitions related to City Leisure Services fees and charges of	an be found at Ap	pendix 3		
PERRY PARK RECREATION CENTRE				
Other				
Sports Competitions				
Senior (Upfront lump sum payment accepted)	Market	per round per team	80.00	10%
Junior (Upfront lump sum payment accepted)	Market	per round per team	73.50	10%
Sports Competitions Team Deposit (to be paid on entering a team into competition. Deposit is deducted from balance of competition fees)	Market	per team per comp	320.00	10%
Cancellation Fees - less than 1 week (100% of fees)	Market	per team per comp	Fee + GST	10%
Centre Programming				
Centre Run Programming - children	Partial Cost	per person per hour	1.00 - 15.00	10%
Centre Run Programming - adults	Partial Cost	per person per hour	1.00 - 15.00	10%
Centre Run Programming - concession	Partial Cost	per person per hour	1.00 - 15.00	10%
Cancellation - Centre Programming Fees <1 week (100% of fees)	Market	per booking	Fee + GST	10%
Kiosk and merchandise				
Kiosk sales	Market	each	1.00 - 10.00	10%
Merchandise sales	Market	each	1.00 - 25.00	10%

SCHEDULE OF FEES and	CHARGE	S 2022/23		
Description	Pricing			
	Code	Unit of Measure	\$ Fee	GST
CIVIC SPACES / SPORTS FIELDS / PARKS				
CIVIC SPACES (INCLUDES FOOTPATH / PEDESTRIANISED				
STREET SECTIONS) - HIRE CHARGES				
See Appendix 2 for list of Civic Spaces.				
Promotional Events, Concerts, Festivals and				
One-Off Markets	Morleot	nor hour	250.00	100/
Commercial and Private Users	Market	per hour per location	350.00	10%
Bump-in/out	Market	by negotiation	Fee + GST	10%
Registered NFP Organisations, Charities, Public Schools and	Zero	per hour	0.00	10%
Non-Commercial Community Applicants		per location		
Recurring Markets	Market	per month	Fee + GST	10%
		per location		
George Street Light Rail Route Space Activation	Market	by negotiation	Fee + GST	10%
Non-commercial, informative or artistic installations	Zero	per hour	0.00	10%
		per location		
Product Sampling				
* excluding Pitt Street Mall				
Sampling as stand-alone activity or primary purpose	Market	per hour	750.00	10%
		per location		
Rallies, Commemoration Services and Marches				
All User categories	Zero	per hour per location	0.00	10%
		per location		

Description	Pricing Code	Unit of Measure	\$ Fee	GST
CIVIC SPACES / SPORTS FIELDS / PARKS				
CIVIC SPACES (INCLUDES FOOTPATH / PEDESTRIANISED				
STREET SECTIONS) - HIRE CHARGES				
See Appendix 2 for list of Civic Spaces.				
Civic Spaces - Additional Charges				
(all user categories & event types)		i	5000.00	400/
Martin Place - commercial events of 3 days or longer duration	Market	per day	5200.00	10%
Mobile Voluntary Services (MVS)	Zero	per occasion	0.00	10%
Raising and Lowering of Martin Place Amphitheatre Stage Roof outside business hours	Full Cost	by quotation	Fee + GST	10%
(fee based on contractor's charge)				
Raising and Lowering of Martin Place Amphitheatre Stage	Full Cost	by quotation	Fee + GST	10%
Roof during business hours	1 411 0031	by quotation	1001001	1070
(fee based on contractor's charge)				
Overnight Holding Fee	Market	per 12 hours	650.00	10%
		per location		
Events using greater than 50% of the publicly available space	Market	by negotiation	Fee + GST	10%
on the site, or commercially ticketed/restricted				
Corporate Promotions - Pitt Street Mall	Market	per hour	750.00	10%
Pitt Street Mall - commercial events of 3 days or more	Market	per day	7500.00	10%
duration				
Pitt Street Mall - Sampling as stand-alone activity or	Market	per hour	1200.00	10%
primary purpose	7	per location	0.00	400/
Use of unbranded barricades for crowd management at Council's request	Zero	per hour	0.00	10%
Free-standing triffid signs or light boxes to promote	Market	per week	100.00	10%
community events	Warket	per location	100.00	10 /0
Free-standing ticket boxes/booths for community events	Market	per week	500.00	10%
The diamang tener sensor secure for community evente	marrot	per location	000.00	1070
On-Site Event Staff (Minimum 4 hour call out)	Market	per hour	55.00	10%
,		per person		
Site Supervision (Minimum 4 hour call out)	Market	per hour	75.00	10%
		per person		

SCHEDULE OF FEES and	CHARGE	S 2022/23		
Description	Pricing Code	Unit of Measure	\$ Fee	GST
CIVIC SPACES / SPORTS FIELDS / PARKS				
ICONIC PARKS - HIRE CHARGES				
(Sports not permitted in Iconic Parks. See Appendix 2 for list of Iconic Parks)				
Promotional Events, Concerts, Festivals and One-Off Markets				
Commercial and Private Users	Market	per hour per location	300.00	10%
Bump-in/out	Market	by negotiation	Fee + GST	10%
Registered NFP Organisations, Charities, Public Schools and Non-Commercial Community Applicants	Zero	per hour per location	0.00	10%
Non-commercial, informative or artistic installations	Zero	per hour per location	0.00	10%
Free-standing ticket boxes/booths for community events	Market	per week	500.00	10%
On-Site Event Staff (Minimum 4 hour call out)	Market	per hour per person	55.00	10%
Large Scale Events Defined as events which are commercial, fenced and ticketed, with attendees of 5,000 or more at any one time				
Bump-in/Bump-out fee	Market	per bump-in/ bump-out day	4000.00	10%
Event Hire Day Fee	Market	per event day	2500.00	10%
Commission on box office ticket sale receipts (calculated as a flat percentage of receipts)	Market	per occasion	Fee + GST %	10%
Product Sampling				
Sampling as stand-alone activity or primary purpose	Market	per hour per location	750.00	10%
Rallies, Commemoration Services and Marches				
All User categories	Zero	per hour per location	0.00	10%
Jamio Barko Additional Charges (all year estagaring 9				
Iconic Parks - Additional Charges (all user categories & event types)				
Wedding Ceremonies, Proposals, and Other Ceremonies	Market	per 3 hour block	780.00	10%
Hyde Park North (surcharge to be applied to standard rate)	Market	per hour	500.00	10%
Overnight Holding Fee	Market	per 12 hours per location	510.00	10%
Events using greater than 50% of the publicly available space on the site, or commercially ticketed/restricted	Market	by negotiation	Fee + GST	10%

Zero

per occasion

Mobile Voluntary Services (MVS)

10%

0.00

SCHEDULE OF FEES and (LIVECE	S 2022/23		
SCHEDULE OF FEES and C	JUNKUL	.5 2022/25		
Description	Pricing Code	Unit of Measure	\$ Fee	GST
CIVIC SPACES / SPORTS FIELDS / PARKS		- Cint Ci mouduio	Ψ. σσ	
NEIGHBOURHOOD PARKS - HIRE CHARGES				
(Sports not permitted in Neighbourhood Parks. See Appendix 2 for list of Neighbourhood Parks)				
Promotional Events, Concerts, Festivals and One-Off				
Markets Commercial and Private Users	Market	per hour per location	215.00	10%
Bump-in/out	Market	by negotiation	Fee + GST	10%
Registered NFP Organisations, Charities, Public Schools and Non-Commercial Community Applicants	Zero	per hour per location	0.00	10%
Non-commercial, informative or artistic installations	Zero	per hour per location	0.00	10%
Product Sampling				
Sampling as stand-alone activity or primary purpose	Market	per hour per location	750.00	10%
Rallies, Commemoration Services and Marches				
All User categories	Zero	per hour per location	0.00	10%
Neighbourhood Parks - Additional Charges (all user				
categories & event types)				
Wedding Ceremonies, Proposals and Other Ceremonies	Market	per 3 hour block	395.00	10%
Overnight Holding Fee	Market	per 12 hours per location	320.00	10%
Events using greater than 50% of the publicly available space on the site, or commercially ticketed/restricted	Market	by negotiation	Fee + GST	10%
Non-commercial, informative or artistic installations	Zero	per hour per location	0.00	10%
Mobile Voluntary Services (MVS)	Zero	per occasion	0.00	10%
On-Site Event Staff (Minimum 4 hour call out)	Market	per hour per person	55.00	10%
POCKET PARKS - HIRE CHARGES				
(Sports, Rallies etc not permitted in Pocket Parks. See Appendix 2 for list of Pocket Parks)				
Promotional Events, Concerts, Festivals and One-Off Markets				
All User categories	Market	by negotiation	Fee + GST	10%
Pocket Parks - Additional Charges (all user categories &				
event types) Wedding and Other Ceremonies	Market	per 3 hour block	395.00	10%
Overnight Holding Fee	Market	by negotiation	Fee + GST	10%
Events using greater than 50% of the publicly available space	Market	by negotiation	Fee + GST	10%
on the site, or commercially ticketed/restricted		-, go		. 0 , 3
Mobile Voluntary Services (MVS)	Zero	per occasion	0.00	10%
On-Site Event Staff (Minimum 4 hour call out)	Market	per hour per person	55.00	10%

SCHEDULE OF FEES and	CHARGE	S 2022/23		
Description	Drining			
Description	Pricing Code	Unit of Measure	\$ Fee	GST
CIVIC SPACES / SPORTS FIELDS / PARKS				
LEVEL A SPORTING FIELDS				
See Appendix 2 for list of Level A Sporting Fields.				
Casual Sport Booking Weekdays				
Commercial and Private Users	Market	per hour	82.00	10%
Public Schools in the City of Sydney local government area	Zero	per hour	0.00	10%
Registered NFP Organisations, Charities, and Other Schools	Partial Cost	per hour	60.00	10%
Weekends				
Commercial and Private Users	Market	per hour	92.00	10%
Public Schools in the City of Sydney local government area	Zero	per hour	0.00	10%
Registered NFP Organisations, Charities, and Other Schools	Partial Cost	per hour	70.00	10%
Seasonal Sport Bookings Weekdays				
Commercial and Private Users	Market	per hour	45.00	10%
Public Schools in the City of Sydney local government area	Zero	per hour	0.00	10%
Registered NFP Organisations, Charities and Other Schools	Partial Cost	per hour	33.00	10%
Weekends				
Commercial and Private Users	Market	per hour	51.00	10%
Public Schools in the City of Sydney local government area	Zero	per hour	0.00	10%
Registered NFP Organisations, Charities, and Other Schools	Partial Cost	per hour	38.00	10%
LEVEL B SPORTING FIELDS See Appendix 2 for list of Level B Sporting Fields.				
Casual Sport Booking				
Weekdays				
Commercial and Private Users	Market	per hour	48.00	10%
Public Schools in the City of Sydney local government area	Zero	per hour	0.00	10%
Registered NFP Organisations, Charities, and Other Schools	Market	per hour	35.00	10%
Weekends		,		
Commercial and Private Users	Market	per hour	52.00	10%
Public Schools in the City of Sydney local government area	Zero	per hour	0.00	10%
Registered NFP Organisations, Charities, and Other Schools	Market	per hour	40.00	10%
Registered Will Organisations, Ghantees, and Other Ochoos	Markot	permou	40.00	1070
Seasonal Sport Bookings Weekdays				
Commercial and Private Users	Market	per hour	26.00	10%
Public Schools in the City of Sydney local government area	Zero	per hour	0.00	10%
Registered NFP Organisations, Charities, and Other Schools	Partial Cost	per hour	19.00	10%
Weekends				
Commercial and Private Users	Market	per hour	29.00	10%
Dublic Cabacla in the City of Cydray lead accommon towns	7		0.00	400/

Zero

Partial Cost

0.00

22.00

per hour

per hour

10%

10%

Public Schools in the City of Sydney local government area

Registered NFP Organisations, Charities, and Other Schools

Description	Pricing			
	Code	Unit of Measure	\$ Fee	GST
CIVIC SPACES / SPORTS FIELDS / PARKS				
SYNTHETIC SPORTING FIELDS				
Gunyama Park				
Hire - Full Field Non Commercial (Pagistared Not For Profit Organisations)	Morkot	por bour	168.50	100/
Non-Commercial (Registered Not For Profit Organisations) Off Peak (before 4pm)	Market Market	per hour per hour	97.00	10% 10%
Commercial	Market	per hour	328.50	10%
Seasonal Booking - 25% discount on normal hire rate	Market	per hour	Fee + GST	10%
Sports Lighting (in addition to normal hire rates)	Market	per hour	9.50	10%
,	Warket	permean	3.30	1070
Hire - Schools Use (Full Field)	70.00	nor hour	0.00	100/
Schools within the City of Sydney local government area - school term sport	Zero	per hour	0.00	10%
Schools outside the City of Sydney local government area - school term sport	Partial Cost	per hour	94.00	10%
School Carnival/Tournament - weekday 9am - 3pm	Partial Cost	per hour	94.00	10%
Hire - Events/Hire Costs (Full Field)				
Event field hire - standard	Market	per hour	156.00	10%
Event field hire - commercial	Market	per hour	312.50	10%
Bump in/bump out	Market	per hour	Fee + GST	10%
Additional Event/Booking Hire Costs				
Deposit	Security Deposit	per event / booking	520.00	0%
Event Administration Fee	Market	per hour	Fee + GST	10%
(includes event hirer pre-event orientation, event plan & WHS induction meetings and post event inspection. Performed by site staff managing event)				
Sports Lighting (in addition to normal hire rates) - charged on a per booking basis (full field or half field)	Market	per hour	9.50	10%
Cancellation Fees - greater than 4 weeks (10% of hire deposit)	Partial Cost	per event / booking	Fee + GST	10%
Cancellation Fees - less than 4 weeks (50% of hire deposit)	Partial Cost	per event / booking	Fee + GST	10%
Cancellation Fees - less than 7 days (100% of hire deposit)	Partial Cost	per event / booking	Fee + GST	10%
Other				
Sports Competitions				
Senior (upfront lump sum payment accepted)	Market	per round per team	73.00	10%
Junior	Market	per round per team	59.50	10%
Sports Competitions Team Deposit (to be paid on entering a team into competition. The deposit is deducted from the balance of competition fees)	Market	per team per comp	260.00	10%
Cancellation Fees - less than 1 week (100% of deposit)	Market	per team per comp	Fee + GST	10%

Description	Pricing			
	Code	Unit of Measure	\$ Fee	GST
CIVIC SPACES / SPORTS FIELDS / PARKS				
SYNTHETIC SPORTING FIELDS				
Gunyama Park				
Centre Programming				
Centre Run School Programming - during school terms and school hours	Partial Cost	per person per hour	14.20	10%
Children term program - after school hours	Partial Cost	per person per hour	14.20	10%
School Holiday Programming	Partial Cost	per person per hour	14.20	10%
Group (16 years & over) - sport program	Partial Cost	per person per hour	10.20	10%
Concession Group	Partial Cost	per person per hour	7.80	10%
Party - non catered (min 10 people.1 hour field time)	Market	per person per hour	17.70	10%
Additional Staff	Full Cost	per hour	Fee + GST	10%
Additional Field Time Non-Commercial (55% of hire fee)	Market	per hour	86.00	10%
Additional Field Time - Off Peak (55% of hire fee	Market	per hour	53.50	10%
Party Deposit	Market	per event /	104.00	10%
(to be paid on confirmation of party.		booking		
The deposit is deducted from balance of party fees)				
Cancellation Fees < 1 week (100% deposit)	Market	per event / booking	Fee + GST	10%
Room Hire				
Studio 1 - Commercial	Market	per hour	46.00	10%
Studio 1 - Community	Market	per hour	30.50	10%
Studio 2 - Commercial	Market	per hour	46.00	10%
Studio 2 - Community	Market	per hour	30.50	10%
Studio 2 & 3 - Commercial	Market	per hour	61.00	10%
Studio 2 & 3 - Community	Market	per hour	30.50	10%
Meeting Room 1 - AV - Cap 12 - Commercial	Market	per hour	46.00	10%
Meeting Room 1 - AV - Cap 12 - Community	Market	per hour	22.50	10%
Meeting Room 2 - AV - Cap 8 - Commercial	Market	per hour	35.00	10%
Meeting Room 2 - AV - Cap 8 - Community	Market	per hour	17.50	10%

Description	Pricing	11-14 - 6 35	^ -	00-
CIVIC CDACES / CDODES FIELDS / DADKS	Code	Unit of Measure	\$ Fee	GST
CIVIC SPACES / SPORTS FIELDS / PARKS SYNTHETIC SPORTING FIELDS				
Getiela (Alexandria Park)				
Hire - Full Field				
Non-commercial organisations (Registered Not for Profit Organisations)	Market	per hour	168.50	10%
School holiday hire (before 6pm on weekdays)	Market	per hour	97.00	10%
Commercial	Market	per hour	328.50	10%
Seasonal Booking (Non-commercial organisations) - 25% discount on normal hire rate	Market	per hour	Fee + GST	10%
Sports Lighting	Market	per hour	9.50	10%
Hire - Schools Use (Full Field)				
Schools within the LGA - school term sport	Zero	per hour	0.00	10%
Schools outside of LGA - school term sport	Market	per hour	94.00	10%
School Carnival / Tournament	Market	per hour	94.00	10%
Hire - Events/Hire Costs (Full Field)				
Events field hire - standard	Market	per hour	156.00	10%
Events field hire - commercial	Market	per hour	312.50	10%
Bump in / bump out	Market	per hour	Fee + GST	10%
Additional Event/Booking Hire Costs				
Deposit	Security Deposit	per event / booking	520.00	10%
Event Administration Fee	Market	per event / booking	Fee + GST	10%
(includes event hirer pre-event orientation, event plan & WHS induction meetings and post event inspection. Performed by site staff managing event)				
Sports Lighting (in addition to normal hire rates) - charged on a per booking basis (full field or half field)	Market	per hour	9.50	10%
Cancellation Fees - greater than 4 weeks (10% of hire deposit)	Partial Cost	per event / booking	Fee + GST	10%
Cancellation Fees - less than 4 weeks (50% of hire deposit)	Partial Cost	per event / booking	Fee + GST	10%
Cancellation Fees - less than 7 days (100% of hire deposit)	Partial Cost	per event / booking	Fee + GST	10%
Other				
Sports Competitions				
Senior (upfront lump sum payment accepted)	Market	per team per round	73.00	10%
Junior	Market	per team per round	59.50	10%
Sports Competitions Team Deposit (to be paid on entering a team into competition. The deposit is deducted from the balance of competition fees)	Market	per team per competition	320.00	10%
Cancellation Fees - less than 1 week (100% of hire deposit)	Market	per team per competition	Fee + GST	10%

Description	Pricing Code	Unit of Measure	\$ Fee	GST
CIVIC SPACES / SPORTS FIELDS / PARKS			·	
SYNTHETIC SPORTING FIELDS				
Getiela (Alexandria Park)				
Centre Programming				
Children's Term Program (after school hours)	Partial Cost	per person per hour	14.20	10%
School Holiday Programming	Partial Cost	per person per hour	14.20	10%
Group (16 years and over) - sport program	Partial Cost	per person per hour	10.20	10%
Concession Group	Partial Cost	per person per hour	7.80	10%
Party - non-catered (minimum 10 people, 1 hour field time)	Market	per person per hour	17.70	10%
Additional staff	Full Cost	per hour	Fee + GST	10%
Additional field time - non-commercial (55% of hire fee)	Market	per hour	86.00	10%
Additional field time - off peak (55% of hire fee)	Market	per hour	53.50	10%
Party Deposit	Market	per event /	104.00	10%
(to be paid on confirmation of party. The deposit is deducted from balance of party fees)		booking		
	Mandage		F 00T	400/
Cancellation Fees - less than 1 week (100% of deposit)	Market	per event / booking	Fee + GST	10%
SPORTING FIELDS - ADDITIONAL CHARGES (All user categories and event types)				
Sports Lighting (charged in addition to normal hire rate)				
Level A Fields	Market	per hour	9.00	10%
Level B Fields	Market	per hour	9.00	10%
Events using greater than 50% of the publicly available				
space on the site, or commercially ticketed/restricted Fee	Market	by negotiation	Fee + GST	10%
1 66	iviainet	by negotiation	1 55 7 651	10 /0
Standard cricket net hire charge (all nets, all days)				
Fee	Partial Cost	per hour	43.00	10%

	SCHEDULE OF FEES and CHARGES 2022/23
Description	Pricing

Description	Pricing			
Description	Code	Unit of Measure	\$ Fee	GST
CIVIC SPACES / SPORTS FIELDS / PARKS			4 1 3 3	
ADDITIONAL CHARGES - ALL LOCATIONS, EVENTS, USER				
CATEGORIES				
Security Bond				
Security bonds are set by negotiation. A minimum bond of \$2,000.00 applies.				
Security Bond - all user categories	Security	per event	Fee	0%
Coodiny Bond an abor categories	Deposit	por overn	. 00	0,0
Application Fee (All Event Applications)				
Commercial and Private Users	Market	per event	250.00	10%
Registered NFP Organisations, Charities, Public Schools and	Partial Cost	per event	50.00	10%
Non-Commercial Community Applicants				
Non-commercial, informative or artistic installations	Zero	per hour per location	0.00	10%
George Street Light Rail Route Space Activation	Market	by negotiation	Fee + GST	10%
George Street Light Nati Noute Opace Activation	Market	by negotiation	1 66 + 001	10 /6
Use of unbranded barricades for crowd management	Zero	per hour	0.00	10%
(at the City's request)		per location		
Administration Charges				
Reissue of a permit within 48 hours of event commencement	Full Cost	per permit	300.00	10%
Cancellation of issued permit due to wet weather	Full Cost	per occasion	Fee + GST	10%
Cancellation of issued permit by hirer - more than 10 days	Partial Cost	per permit	Fee + GST	10%
prior to event commencement, in writing (25% of full fee)				
Cancellation of issued permit by hirer - less than 10 days	Full Cost	per permit	Fee + GST	10%
prior to event commencement, in writing	_			
Cancellation by the City	Zero	per permit	0.00	10%
Cancellation by the City, for breach of conditions of use Cancellation due to Force Majeure	Full Cost Full Cost	per permit per permit	Fee + GST Fee + GST	10% 10%
Cancellation due to i orce iviajeure	Full Cost	per permit	166 + 651	10 /6
Event Supervision				
Site Supervisor (minimum 4 hour call per call out)	Market	per hour	75.00	10%
User Pays Rangers (minimum 4 hour call per call out)	Full Cost	per hour	90.00	10%
On-Site Event Staff (Minimum 4 hour call out)	Market	per hour per person	55.00	10%
Event Management - Site Arborist / Parks Manager	Partial Cost	per person	84.00	10%
270 Management One 7 Habitation and age.	i ditidi Coot	pormour	01.00	1070
Vehicle Access to Site				
Standard Vehicle Entry (e.g.: maintenance vehicles)	Market	per vehicle	160.00	0%
Heavy Goods Vehicle/Crane Entry fee	Market	per vehicle	1210.00	0%
Removal of Bollards, opening of gates for vehicle entry and closure	Market	per occasion	150.00	10%
Power Access to Site				
At sites where power is available				
3 Phase Power Access	Full Cost	per location	200.00	10%
		per day		
Single Phase Power Access	Full Cost	per location per day	85.00	10%
Smart Pole Power Access (City smartpoles only)	Full Cost	by quotation	Fee + GST	10%
, , , , , , , , , , , , , , , , , , , ,				

SCHEDULE OF FEES and (CHARGES 2022/23
------------------------	------------------------

Description	Pricing Code	Unit of Measure	\$ Fee	GST
CIVIC SPACES / SPORTS FIELDS / PARKS				
ADDITIONAL CHARGES - ALL LOCATIONS, EVENTS, USER				
CATEGORIES Missellesses Change				
Miscellaneous Charges	Full Coot	nor occosion	Fac L CCT	100/
Flower Box relocation - within site (100m), and returned to correct position	Full Cost	per occasion	Fee + GST	10%
Flower Box relocation - off-site, and returned to correct position	Full Cost	per occasion	Fee + GST	10%
Ancillary Use of Park - 4 hour Fee	Market	per 4 hours	300.00	10%
Ancillary Use of Park - 8 hour Fee	Market	per 8 hours	500.00	10%
Turning On & Off Water Features (normal business hours)				
Confined Space	Full Cost	by quotation	Fee + GST	10%
Non-confined Space	Full Cost	by quotation	Fee + GST	10%
Turning On and Off Water Features (outside normal business hours)				
Confined Space	Full Cost	by quotation	Fee + GST	10%
Non-confined Space	Full Cost	by quotation	Fee + GST	10%
Ancillary Use - no more than 1m2 footprint (e.g. freestanding promotional install/light boxes) (subject to compliance with all relevant planning conditions and approvals)				
Commercial Uses	Market	per week	325.00	10%
Community Events	Zero	per week	0.00	10%
Use of Park/Civic Space - for construction/material storage (not associated with an event)				
Application Fee	Market	per application	500.00	0%
Usage Fee	Market	per m2, per day	40.00	10%
Use of Park/Civic Space - for construction/material storage (associated with an event)				
Usage Fee	Market	per m2, per day	25.00	10%
Restoration, Corrective or Maintenance Works for Parks and Open Space areas				
Fees are for the engagement of services by the City for the performance of works within Parks & Open Space areas. This may include restoration works, corrective maintenance or periodic maintenance works to deliver high quality public spaces.				
Grassed Area Fee - Restoration/Corrective/Maintenance Works	Partial Cost	nor m?	82.50	100/
Garden Area	Partial Cost	per m2	02.30	10%
Fee - Restoration/Corrective/Maintenance Works	Partial Cost	per m2	200.00	10%

SCHEDULE OF FEES and	CHARGE	S 2022/23		
Description	Pricing			
	Code	Unit of Measure	\$ Fee	GST
CIVIC SPACES / SPORTS FIELDS / PARKS				
CITY FARM				
Adult - 16 years and over Concession - Children under 16, full time students, holders of				
Commonwealth Health Care, Pensioner Concession or Seniors Health Cards.				
In the event of the City organising a City Farm education program for an organisation, the direct costs associated with this program may be charged to the organisation.				
City Farm Workshops				
Discounts may be available to City Farm members.				
Adult Farm Programs				
Standard 1 hour walk, talk, demonstration	Market	per registrant	30.00	10%
Concession 1 hour walk, talk, demonstration	Market	per registrant	22.50	10%
Standard 1.5 hour walk, talk, demonstration	Market	per registrant	50.00	10%
Concession 1.5 hour walk, talk, demonstration	Market	per registrant	37.50	10%
Standard 2.5 hours (plus materials)	Market	per registrant	75.00	10%
Concession 2.5 hours (plus materials)	Market	per registrant	56.25	10%
Standard 1/2 day (plus materials)	Market	per registrant	95.00	10%
Concession 1/2 day (plus materials)	Market	per registrant	71.25	10%
Standard 1 day (plus materials)	Market	per registrant	120.00 - 200.00	10%
Concession 1 day (plus materials)	Market	per registrant	90.00 - 150.00	10%
Multiple day programs	Partial Cost	by negotiation	Fee + GST	10%
Accredited Courses/Workshops	Market	by negotiation	Fee + GST	10%
Corporate/Professional Development Workshop	Market	by negotiation	Fee + GST	10%
Speaking fee	Market	by negotiation	Fee + GST	10%
Travel fee for speaking events	Partial Cost	per booking / event	Fee + GST	10%
Organisations	Partial Cost	by negotiation	Fee + GST	10%
Adult Lifestyle Programs				
Group Session 1 hour	Market	per registrant	0.00 - 30.00	10%
Standard 1/2 day (plus materials)	Market	per registrant	75.00 - 150.00	10%
Concession 1/2 day (plus materials)	Market	per registrant	56.25 - 112.50	10%

Standard 1 day (plus materials)

Sustainability Programs LGA Resident

Non-LGA Residents

Organisations

Concession 1 day (plus materials)

Fees and Charges 2022/23 Fees 92

Market

Market

Market

Market

Partial Cost

per registrant

per registrant

per registrant

per registrant

by negotiation

75.00 -

200.00

56.25 -

150.00

0.00 -

60.00

0.00 -

60.00

Fee + GST

10%

10%

10%

10%

10%

Description	Pricing		^ -	
ON/IO ODAOEO (ODODEO EIEL DO (DADIGO	Code	Unit of Measure	\$ Fee	GST
CIVIC SPACES / SPORTS FIELDS / PARKS				
<u>CITY FARM</u> City Farm Workshops				
Discounts may be available to City Farm members.				
Webinars				
Standard 1 hour webinar	Market	per registrant	0.00 - 30.00	10%
Concession 1 hour webinar	Market	per registrant	0.00 - 22.50	10%
Standard 1.5 hour webinar	Market	per registrant	0.00 - 50.00	10%
Concession 1.5 hour webinar	Market	per registrant	0.00 - 37.50	10%
Standard 2.5 hour webinar	Market	per registrant	0.00 - 75.00	10%
Concession 2.5 hour webinar	Market	per registrant	0.00 - 56.25	10%
Children's Programs				
Schools Program (2 hour session, up to 25 students)	Market	per session	375.00	10%
Schools Program (additional child per session)	Market	per additional child	15.00	10%
School incursion experience	Market	by negotiation	Fee + GST	10%
Travel fee for incursion experiences	Partial Cost	per booking	Fee + GST	10%
Standard teacher 1 hour orientation session (plus materials)	Market	per registrant	10.00	10%
Concession teacher 1 hour orientation session (plus materials)	Market	per registrant	7.50	10%
Holiday Program 1 hour session (plus materials)	Market	per child per session	13.00	10%
Holiday Program 1.5 hour session (plus materials)	Market	per child per session	18.00	10%
Miscellaneous Children's Activities and Programs	Partial Cost	by negotiation	Fee + GST	10%
Family activity - 1 hour session	Market	per registrant	5.00 - 15.00	10%
Education Display				
External Event	Partial Cost	by negotiation	Fee + GST	10%
Volunteer Experience	N.A. autona	harana da Cara	F 00T	400/
Corporate Activity	Market	by negotiation	Fee + GST	10%
City Farm Room Hire				
Discounts may be available to City Farm members				
Security Deposit - Standard	Security Deposit	per hire	300.00	0%
Security Deposit - Community	Security Deposit	per hire	150.00	0%
Security Deposit - Key	Security Deposit	per booking	35.00	0%
Standard Rate	Partial Cost	per hour	0.00 - 60.00	10%
Community/NFP Rate	Partial Cost	per hour	0.00 - 50.00	10%
City Farm Site Hire				
Filming/Photography Location	Market	per hour	270.00	10%
Other Events	Market	by negotiation	Fee + GST	10%

SCHEDULE OF FEES and	CHARGE	S 2022/23		
Deparintion	Pricing			
Description	Code	Unit of Measure	\$ Fee	GST
CIVIC SPACES / SPORTS FIELDS / PARKS			·	
City Farm				
City Farm Markets and Events Discounts may be available to City Farm members				
Stall Hire Fees - Standard	Market	per unit	0.00 -	10%
		·	500.00	
Community/NFP Stall Hire Fees	Partial Cost	by negotiation	Fee + GST	10%
City Farm Membership				
Discounts may be available to City Farm members				
Standard	Market	per year	30.00	10%
Concession	Market	per year	20.00	10%
Family/Household	Market	per year	50.00	10%
Group - Corporate	Market	per year	300.00	10%
Group - Not for Profit	Market	per year	150.00	10%
City Farm Tour				
Discounts may be available to City Farm members and				
community groups				
Tour Only	Manhat		40.00	400/
Standard tour (45 minutes)	Market	per person	10.00	10%
Concession tour (45 minutes)	Market	per person	7.50	10%
Custom Group Tours	Partial Cost	by negotiation	Fee + GST	10%
Activity as part of tour				
Youth group tour and activity (1.5 hours, up to 12 participants)	Market	per session	180.00	10%
Youth group tour and activity (additional participant per session)	Market	per additional	15.00	10%
Standard group tour and activity (1.5 hours, up to 12 participants	Partial Cost	by negotiation	Fee + GST	10%
City Farm Products				
Produce	Market	per unit	1.00 -	10%
			20.00	
Plants	Market	per unit	0.50 - 50.00	10%
Seeds	Market	per unit	0.50 -	10%
		P 2. 2	50.00	
DONATION OF TREES AND PARKS ASSETS				
DONATION OF TREES AND PARKS ASSETS				
The City accepts donations of trees and parks assets (such as pa	rk			
seats), subject to City policies and standards. General donations w				
also be accepted as a contribution to the City's tree planting progra	am,			
across the City of Sydney local government area.				
Donation of Trees				
The amount specified includes the supply, planting and				
establishment maintenance of the tree.				
100 to 300 litre tree	Partial Cost	each	1000.00	10%
600 litre tree or above - planted in high profile locations	Market	per tree	5000.00	10%
Donation of Park Assets				
Park seat (style and specification of seats defined by the City.	Market	each	3000.00	10%
For further information, please enquire with the City's Parks				

team).

	^	
		GES 2022/23
St. HELLI	I E OE EEES	(=ES /11////

Description	Pricing Code	Unit of Measure	\$ Fee	GST
CREATIVE PROGRAMS			•	
Program fees will also apply to offsite programs delivered at other	locations.			
PINE STREET CREATIVE ARTS CENTRE				
Adults 2D Core Program				
Adults 2D Core Program (including some materials)				
2D Adult Core program	Partial Cost	per person,	45.00	10%
2D Adult Core Program - Concession per hour		per class	35.00	10%
Adults 2D Short Programs				
2D Adult Short Workshops	Partial Cost	per person,	27.50	10%
2D Adult Short Workshops - Concession	i ditidi 000t	per hour	23.50	10%
Adults 2D Masterclass Programs			00.00	400/
2D Masterclass 2D Masterclass - Concession	Partial Cost	per person, per hour	36.00 25.50	10% 10%
2D Masterciass - Concession		pernoui	25.50	10 /6
Adults Ceramic Program Adult Ceramics Term Program (including some materials)				
Ceramics Adult Core Program	Partial Cost	per person,	50.00	10%
Ceramics Adult Core Program - Concession	r artial Coot	per class	41.00	10%
Adult Ceramics Short Program				
Ceramics Short Workshops	Partial Cost	per person,	32.50	10%
Ceramics Short Workshops - Concession		per hour	28.50	10%
Adult Ceramics Masterclass Program				
Ceramics Masterclass	Partial Cost	per person,	42.00	10%
Ceramics Masterclass - Concession		per hour	30.50	10%
Adults Printmaking Adult Printmaking Core Program (including some materials)				
Printmaking Adult Core Program	Partial Cost	per person,	45.00	10%
Printmaking Adult Core Program - Concession		per class	35.00	10%
Adult Printmaking Short Program				
Printmaking Short Workshops	Partial Cost	per person,	27.50	10%
Printmaking Short Workshops - Concession		per hour	23.50	10%
Adult Printmaking Masterclass Program				
Printmaking Masterclasses	Partial Cost	per person,	36.00	10%
Printmaking Masterclasses - Concession		per hour	25.50	10%

Description Code Code Unit of Measure Fee GST CREATIVE PROGRAMS Program fees will also apply to offsite programs delivered at other locations. PINE STREET CREATIVE ARTS CENTRE Adults Object Programs Adult Object Core Program (including some materials) Object Adult Core Program - Concession Partial Cost per person, 45.00 10% per class 35.00 10%
Program fees will also apply to offsite programs delivered at other locations. PINE STREET CREATIVE ARTS CENTRE Adults Object Programs Adult Object Core Program (including some materials) Object Adult Core Program Partial Cost Per person, 45.00 10%
PINE STREET CREATIVE ARTS CENTRE Adults Object Programs Adult Object Core Program (including some materials) Object Adult Core Program Partial Cost Per person, 45.00 10%
Adults Object Programs Adult Object Core Program (including some materials) Object Adult Core Program Partial Cost per person, 45.00 10%
Adult Object Core Program (including some materials) Object Adult Core Program Partial Cost Per person, 45.00 10%
Object Adult Core Program Partial Cost per person, 45.00 10%
Partial Cost
Object Adult Core Program - Concession per class 35.00 10%
Adult Object Short Program
Object Short Workshops per person, 27.50 10% Partial Cost per bour 20.50 10%
Object Short Workshops - Concession per hour 23.50 10%
Adult Object Masterclass Program
Object Masterclasses per person, 36.00 10% Partial Cost per bour 05.50 10%
Object Masterclasses - Concession Partial Cost per hour 25.50 10%
Children & Youth Programs
School Holiday Creative Workshops
Per 6 hour Full Day Session 96.00 10% Partial Cost per person 70.50 4000
Per 6 hour Full Day Session - Concession 76.50 10%
Per Part Day Session (up to 4 hours) Partial Cost per person 69.50 10%
Per Part Day Session (up to 4 hours) - Concession 55.00 10%
Children's & Youth Term Course
Children's and Youth Term Course (on-site) per person, 29.50 10% Partial Cost per person, 29.50 10%
Children's and Youth Term Course (on-site) - Concession per class 23.50 10%
Children's and Youth Term Course (off-site) Partial Cost Per person, 39.00 10%
Children's and Youth Term Course (off-site) - Concession per class 31.00 10%
Children's and Youth Ceramics Term Course (on-site) Partial Cost per person, 35.00 10%
Children's and Youth Ceramics Term Course (on-site) - per class 28.50 10% Concession
Children's and Youth Short Program Children's and Youth Short Program per person, 26.50 10%
Children's and Youth Short Program Children's and Youth Short Program - Concession Partial Cost per person, 26.50 10% Partial Cost per hour 22.50 10%
Late Fees Fee for late pick up of children from workshops Partial Cost flat fee 21.50 10%
ree for late pick up of children from workshops Partial Cost flat fee 21.50 10 %
Additional Charges
Additional firing (per kilo minimum) Full Cost per person 9.50 10%
Additional Class Materials (applicable to all Term Programs) Partial Cost per person 0.00 - 10% 1530.00
Other Programs
Studio Workshop Program (General) Partial Cost per person 0.00 - 10%
510.00 Respects Term (Medical on (Mestersless (incl. come meterials) - Dertial Cost - per person - 0.00 - 100/
Bespoke Term/Workshop/Masterclass (incl. some materials) Partial Cost per person 0.00 - 10% 1500.00
Other Charges
Art Tutor Rate Market per hour 100.00 10%

COLLEGIA			DOEO COCOLOS
SCHEDU	1 F OF FFF	S and CHA	ARGES 2022/23

Description	Pricing	11tr - 6 8.5	^ -	007
ODE ATIVE DECORATE	Code	Unit of Measure	\$ Fee	GST
CREATIVE PROGRAMS	la antinua			
Program fees will also apply to offsite programs delivered at other	iocations.			
IDEAS LAB, DARLING SQUARE LIBRARY				
Makerspace Programs	Market	nor acceion	0.00 -	10%
Makerspace Public Program - Full		per session	800.00	
Makerspace Public Program - Concession	Partial Cost	per session	0.00 - 800.00	10%
Custom workshop/masterclass (including some materials)	Market	per person	0.00 - 1500.00	10%
Materials	Market	per person	0.00 - 1500.00	10%
Tutor Rate	Market	per hour	55.00 - 200.00	10%
Makerspace Services				
3-D Printing				
Each 3-D printing job will incur a set-up fee, and a printing time fe	ee.			
Set Up Fee				
Set Up Fee	Market	per job, per item	5.00	10%
Printing Time Fee				
A maximum fee of \$30.00 per 3D printing job applies.				
Printing Time Fee	Market	per hour	3.00	10%
Laser Cutting				
Each laser cutting job will incur a set-up fee, a materials fee and a printing time fee.				
Set Up Fee				
Set Up Fee	Market	per job, per item	5.00	10%
Materials Fee				
Materials Fee	Market	per job, per item	0.00 - 200.00	10%
Printing Time Fee				
A maximum fee of \$30.00 per 3D printing job applies.				
Printing Time Fee	Market	per hour	0.10	10%

Makerspace Venue Hire

All rates are on a per hour basis, subject to negotiation (where indicated). The rates do not include induction into the makerspace or the development and facilitation of workshops. 'With equipment' rates include the utilisation of City-owned makerspace equipment, subject to completion of induction. Within the fee range, the rate charged may take into account the length and nature of the booking, and the utilisation of City-owned equipment (where applicable).

Community Hire				
Community Hire - with equipment	Partial Cost	by negotiation	0.00 - 125.00	10%
Community Hire - without equipment	Partial Cost	per hour	0.00 - 60.00	10%
Start-up Hire				
Start-up Hire - with equipment	Partial Cost	by negotiation	0.00 - 180.00	10%
Start-up Hire - without equipment	Partial Cost	per hour	0.00 - 80.00	10%
Corporate Hire				
Corporate Hire - with equipment	Market	by negotiation	0.00 - 250.00	10%
Corporate Hire - without equipment	Market	per hour	0.00 - 120.00	10%

Description	Pricing			
	Code	Unit of Measure	\$ Fee	GST
LIBRARY SERVICES				
LIBRARY MEMBERSHIP				
Annual Membership				
Residents	Legislative	annual	0.00	0%
People living outside the City of Sydney local government area	Zero	annual	0.00	0%
Workers within the City of Sydney local government area	Zero	annual	0.00	0%
Non-Resident - with Seniors Card or on Benefits	Zero	annual	0.00	0%
Non-Resident - children up to 18 years of age	Zero	annual	0.00	0%
Non-Resident - homeless	Zero	annual	0.00	0%
Non-Resident - living in post code 2042	Zero	annual	0.00	0%
Special Membership	Market	Annual	0.00 - 100.00	0%
Replacement Membership Card	Market	per card	5.00	0%
Quarterly Membership				
Non-Resident - no permanent NSW address	Market	quarterly	20.00	0%
Reservation and Loans				
Inter Library Loan	Market	per item	6.00	10%
Rush and Express Inter Library Loan (minimum fee - fees vary depending on rate charged by other library)	Market	min fee/item	55.00	10%
Inter Library Loan - charging library (minimum fee - fees vary depending on rate charged by other library)	Market	per item	30.00	10%
Request of Purchase	Zero	per item	0.00	10%
Lost Items				
Both a replacement and a processing fee apply to each lost item.				
Replacement Fee				
Replacement Fee - based on cost of item	Full Cost	per item	Fee + GST	10%
Processing Fee				
Lost Book	Market	per item	5.00 - 20.00	10%
Lost Periodicals	Market	per item	5.00 - 20.00	10%
Other lost items - including makerspace kits, musical instruments, gaming consoles, CD's, DVD's, audiovisual equipment	Market	per item	5.00 - 20.00	10%

SCHEDULE OF FEES and CHARGES 2022/23

Description	Pricing Code	Unit of Measure	\$ Fee	GST
LIBRARY SERVICES	Code	Unit of Measure	ֆ гее	GSI
LIBRARY SERVICES				
Photocopies / Printing / Scanning				
Colour photocopies - photo quality				
A4 Colour	Market	per page	1.00	10%
A3 Colour	Market	per page	2.00	10%
Black and White Photocopying				
A4 Black & White	Market	per copy	0.20	10%
A3 Black & White	Market	per copy	0.30	10%
A4 Laser Printing				
Black & White	Market	per A4 page	0.20	10%
Colour	Market	per A4 page	1.00	10%
A3 Laser Printing				
Black & White	Market	per page	0.30	10%
Colour	Market	per page	2.00	10%
		h 2. h 2.9		
3-D Printing Set Up Fee plus	Market	per job per item	5.00	10%
	Market	per job per item	5.00	10 /6
Printing Time Fee				
A maximum fee of \$30.00 per 3D printing job applies.	N.A. oloot		0.00	400/
Printing Time Fee	Market	per hour	3.00	10%
Internet & Wi-Fi Access				
Members	Zero	per half hr or	0.00	10%
		part thereof		
Non Members	Zero	per half hr or	0.00	10%
		part thereof		
PC Access				
Members	Zero	per half hour or	0.00	10%
		part thereof		
Non Members - Internet research only PC's	Zero	per half hour or	0.00	10%
Non-Marshara Internet Free! MO Office	Manter	part thereof	0.50	400/
Non Members - Internet, Email, MS Office, Adobe Creative Cloud PC's	Market	per hr or part thereof	3.50	10%
Adobe Stealine Sloud I OS		11161601		

SCHEDULE OF FEES and CHARGES 2022/23

Description	Pricing			
LIDDADY CEDVICES	Code	Unit of Measure	\$ Fee	GST
LIBRARY SERVICES LIBRARY SERVICES				
Makerspace Services				
3-D Printing				
Each 3-D printing job will incur a set-up fee, and a printing time fe	ee.			
Set Up Fee				
Set Up Fee	Market	per job, per item	5.00	10%
Printing Time Fee				
A maximum fee of \$30.00 per 3D printing job applies.				
Printing Time Fee	Market	per hour	3.00	10%
Laser Cutting				
Each laser cutting job will incur a set-up fee, a materials fee				
and a printing time fee.				
Set Up Fee				
Set Up Fee	Market	per job, per item	5.00	10%
Materials Fee Materials Fee	Market	per job, per item	0.00 -	10%
Materials Fee	Market	per job, per item	200.00	10%
Printing Time Fee				
A maximum fee of \$30.00 per 3D printing job applies.				
Printing Time Fee	Market	per hour	0.10	10%
LIBRARY PROGRAMS				
Technology Program				
Technology Class - Full	Market	per session	0.00 -	10%
			200.00	
Technology Class - Concession	Partial Cost	per session	0.00 - 200.00	10%
			200.00	
Library Public Programs				
Library Public Program - Full	Market	per session	0.00 - 800.00	10%
Library Public Program - Concession	Partial Cost	per session	0.00 -	10%
			800.00	4001
Makerspace Materials	Market	per person	0.00 - 500.00	10%
			500.00	

SCHEDULE OF FEES and CHARGES 2022/23				
Description	Pricing			
	Code	Unit of Measure	\$ Fee	GST
LIBRARY SERVICES				
MISCELLANEOUS SERVICES				
Library Bag			4.00	400/
Fee	Market	each	1.00 - 30.00	10%
			30.00	
USB Stick			5.00	400/
Fee	Market	each	5.00 - 20.00	10%
Usadaksas			20.00	
Headphone	Mortot	aaah	F 00	100/
Fee	Market	each	5.00 - 30.00	10%
			00.00	
Bicycle Puncture Repair	Market	nor nook of E	F 00	100/
Fee	warket	per pack of 5	5.00	10%
Sale of Library Items/Merchandise				
Low Value Item (small size/high volume/standard quality)	Market	per item	0.00 -	10%
			100.00	
Book Club Kit Annual Fee				
Fee	Market	annual	0.00 -	10%
			100.00	
HISTORY PUBLICATIONS				
SALE OF PUBLICATIONS				
Titles				
"The Accidental City"	Market	each	5.00	10%
"Sydney Town Hall"	Market	each	5.00	10%
"Capitol Theatre"	Market	each	5.00	10%
"Sacked! The Sydney City Council 1853-1988"	Market	each	5.00	10%
"Pyrmont & Ultimo [2nd edition]"	Market	each	30.00	10%
"Chippendale [2nd edition]"	Market	each	30.00	10%
"Surry Hills [2nd edition]"	Market	each	30.00	10%
"Millers Point [2nd edition]"	Market	each	30.00	10%
"South Sydney Social History"	Market	each	50.00	10%
"Red Tape Gold Scissors [English 2nd edition]"	Market	each	30.00	10%
"Sydney Town Hall & Collections"	Market	each	50.00	10%
"Grandeur & Grit (Glebe History)"	Market	each	35.00	10%
"We Never Had a Hotbed of Crime" - Hardback	Market	each	10.00	10%
"We Never Had a Hotbed of Crime" - Paperback	Market	each	5.00	10%
Barani Barrabugu Booklet Bulk Request	Partial Cost	per order	Fee + GST	10%
For Barani Barrabugu Booklets:				
Orders of 200 to 200 booklets are free.				
Orders of 300 to 999 booklets are charged at 50% of the cost of production.				
Orders of 1000 or more booklets are charged at 100% of				
the cost of production.				

Fees and Charges 2022/23 Fees 101

Market

20.00

each

10%

"Our City: 175 years in 175 objects" Exhibition Catalogue

SCHEDULE OF FEES and CHARGES 2022/23

Description	Pricing Code	Unit of Measure	\$ Fee	GST
CHILD CARE CENTRES / KINDERGARTENS				
Standard fees or relief program fees for after school care and vaca to families, at specific centres, who meet specific eligibility criteria.	ation care may	be waived or discou	nts made av	ailable
ALEXANDRIA CHILD CARE CENTRE				
An 85% discount off the standard childcare fee is available for eligible families.				
Holding Deposit				
Up to two weeks of standard fees per child (excluding subsidies or discounts)	Security Deposit	on enrolment	Fee	0%
Child Care Fees				
Under 3yrs of age				
Standard Fee	Partial Cost	per child	118.00	0%
Over 3yrs of age				
Standard Fee	Partial Cost	per child	113.00	0%
REDFERN OCCASIONAL CARE CENTRE				
An 85% discount off the standard fee or relief program fee is available for eligible families.				
Standard Fee				
Half Day	Partial Cost	per child	36.50	0%
Full Day	Partial Cost	per child	73.00	0%
Relief Program Fee for eligible families				
Half Day	Partial Cost	per child	21.00	0%
Full Day	Partial Cost	per child	42.00	0%
BROUGHTON STREET KINDERGARTEN / HILDA BOOLER KINDERGARTEN Holding Deposit				
Up to two weeks of standard fees per child	Security	on enrolment	Fee	0%
(excluding subsidies or discounts)	Deposit			
Standard Fee				
Standard Fee	Partial Cost	per day	52.00	0%
Relief Program Equity Fee				
Reduced rate fee for children who meet the	Partial Cost	per session	14.00	0%
Start Strong Equity Funding Criteria		F 31 3 3 3 3 3 3 3 3 3 3 3 3 3 3 3 3 3 3		
CHILD CARE / CHILDREN'S PROGRAM				
MISCELLANEOUS SERVICES				
Children's Activities				
Children's Activities	Full Cost	per child	0.00 -	0%
		per hour	50.00	
CHILD CARE / KINDERGARTEN LATE FEES				
CHILD CARE / KINDERGARTEN LATE FEES Late Fees				
Up to 15 minutes after the session ends or service closes	Partial Cost	per family	20.00	0%
Between 16 - 30 minutes after the service closes	Partial Cost	per family	40.00	0% 0%
Between 31 - 45 minutes after the service closes	Partial Cost	per family	60.00	0%
Between 46 - 60 minutes after the service closes	Partial Cost	per family	80.00	0%
Dotation to thinking after the 3614106 010363	i ditidi Oost	portaining	00.00	0 /0

COLLEDIA		ALLO Lesse	DOEC 0000/00
SCHEDU	LE OF FEES	s and CHAI	RGES 2022/23

Description	Pricing			
	Code	Unit of Measure	\$ Fee	GST
AFTER SCHOOL CARE / VACATION CARE				
A full discount on the advertised fee may be applied, on application	ion, to families w	ho meet specific elig	ibility criteria	
ULTIMO CHILDREN'S PROGRAM /				
PYRMONT CHILDREN'S PROGRAM /				
KING GEORGE V (The Rocks) CHILDREN'S PROGRAM				
An 85% discount off the standard fees for after school care or vacation care is available for eligible families.				
Holding Deposit				
After School Care				
Permanent After School Care users				
Up to two weeks of standard fees per child	Security	on enrolment	Fee	0%
(excluding subsidies or discounts)	Deposit		1 00	070
	•			
After School Care				
Standard Fee	Partial Cost	per afternoon	27.00	0%
Vacation Care				
(cost of excursions included in fee)				
Standard Fee	Partial Cost	per day	61.00	0%
	. artial Coor	po. aay	000	0,0
WOOLLOOMOOLOO CHILDREN'S PROGRAM				
An 85% discount off the standard fees for after school care or				
vacation care is available for eligible families.				
Holding Deposit				
After School Care				
Permanent After School Users	Coourity	an anvalment	Гоо	00/
Up to two weeks of standard fees per child (excluding subsidies or discounts)	Security Deposit	on enrolment	Fee	0%
After School Care				
Standard Fee	Partial Cost	per afternoon	27.00	0%
Vacation Care				
(cost of excursions included in fee)				
Standard Fee	Partial Cost	per day	61.00	0%
Glandard i ee	r artial Cost	per day	01.00	0 76
Saturday Program				
Standard Fee	Partial Cost	per day	50.00	0%
AFTER SCHOOL / VACATION CARE LATE FEES				
Applicable to all centres except Surry Hills				
Late Fees				
Up to 15 minutes after the session ends or service closes	Partial Cost	per family	20.00	0%
Between 16 - 30 minutes after the service closes	Partial Cost	per family	40.00	0%
Between 31 - 45 minutes after the service closes	Partial Cost	per family	60.00	0%
Between 46 - 60 minutes after the service closes	Partial Cost	per family	80.00	0%

SCHEDULE OF FEES and	CHARGE	S 2022/23	SCHEDULE OF FEES and CHARGES 2022/23				
SOMEDULE OF TEES and	OTIANOL	5-2022/25-					
Description	Pricing Code	Unit of Measure	\$ Fee	GST			
COMMUNITY SERVICES							
ACTIVITY / COMMUNITY CENTRE MEALS Meal Fee waiver may be available on request (subject to conditions)							
Centre Meals Fee							
Fee	Partial Cost	per meal	0.00 - 20.00	0%			
MEALS ON WHEELS SERVICE Operated from the City's Burrows Rd Distribution Centre. A Meal Fee waiver may be available on request (subject to conditions) Meals - Provided to Home & Community Care Clients (HACC Funded) OR Meals - Provided to Commonwealth Funded Aged Care Packages (No HACC Funding) Meal Only (Standard) Meal Only (Salad) Dessert (subject to conditions) Soup Only (subject to conditions) Bread (subject to conditions) Snack Only	Partial Cost Partial Cost Partial Cost Partial Cost Zero Partial Cost	Meal Meal Meal Meal Meal Meal	6.60 6.60 2.00 2.00 0.00 2.00 -	0% 0% 0% 0% 0%			
Service Provider Fee - Commonwealth funded Aged Care Packages and Non Resident Clients Customers not eligible for Disability or Aged Care Funding subsidy or Non Resident	Full Cost	Meal	11.55	0%			
Service Provider Fee - For National Disability Insurance Scheme (NDIS) funded Packages Eligible NDIS Customers	Full Cost	Meal	11.55	0%			

SCHEDULE OF FEES and CHARGES 2022/23

Description	Pricing		^ -	
COMMUNITY PROCRAMO & OFFINIOS	Code	Unit of Measure	\$ Fee	GST
COMMUNITY PROGRAMS & SERVICES				
COMMUNITY BUS SCHEME Category A (Subject to CEO Approval)				
Partnership Programs with the City of Sydney				
Half Day (up to 4 hours)	Zero	per booking	0.00	10%
Full Day (over 4 hours)	Zero	per booking	0.00	10%
Additional overnight charge	Zero	per booking per night	0.00	10%
Cleaning Fee - to be charged if buses not returned clean	Partial Cost	per booking	103.00	10%
Refuelling Fee - to be charged if buses returned not refuelled	Partial Cost	per booking	65.00	10%
		,		
Category B				
Non-profit Organisations / Community Groups / Disadvantaged Schools				
Full Day (over 4 hours)	Partial Cost	per booking	29.00	10%
Additional overnight charge	Partial Cost	per night	91.00	10%
Cleaning fee - to be charged if buses returned not cleaned	Partial Cost	per booking	103.00	10%
Refuelling fee - to be charged if buses returned not refuelled	Partial Cost	per booking	65.00	10%
Failure to notify a booking cancellation - Full Day	Partial Cost	per booking	29.00	10%
Pre-trip Inspection Fee (hires travelling outside 100km radius of City of Sydney local government area)	Partial Cost	per booking	51.00	10%
Toll charges (cost of tolls used throughout hire)	Full Cost	per booking	Fee + GST	10%
Category C Other Groups / Non City of Sydney Organisations / Other Schools	Dartial Coat	por booking	102.00	100/
Half day (up to 4 hours)	Partial Cost	per booking	103.00	10%
Full Day (over 4 hours) Additional overnight charge	Partial Cost Partial Cost	per booking per night	174.00 91.00	10% 10%
Cleaning fee - to be charged if buses returned not cleaned	Partial Cost	per hight	103.00	10%
Refuelling fee - to be charged if buses returned not refuelled	Partial Cost	per booking per booking	65.00	10%
Failure to notify a booking cancellation - Half Day	Partial Cost	per booking	103.00	10%
Failure to notify a booking cancellation - Full Day	Partial Cost	per booking	174.00	10%
Pre-trip Inspection Fee (hires travelling outside 100km radius	Partial Cost	per booking	51.00	10%
of City of Sydney local government area)	i aitiai 00st	per booking	31.00	1070
Toll charges (cost of tolls used throughout hire)	Full Cost	per booking	Fee + GST	10%
Additional Fees for Provision of Bus Drivers				
Monday - Friday 8:15am to 5pm (minimum 4 hrs)	Market	per hour	51.00	10%
Monday - Friday 5pm to midnight (minimum 4 hrs)	Market	per hour	102.00	10%
Weekend - 7am - midnight (minimum 4hrs)	Market	per hour	102.00	10%
Public Holidays	Market	per hour	153.00	10%
Fuel Usage Charge To be approved by the Community Transport Coordinator prior to confirmation of bus booking				
Fee	Partial Cost	per km	0.46	10%
Insurance Excess Fee To recover the cost of any repairs below Council's insurance excess				
Costs incurred by the City	Full Cost	per incident	Fee + GST	10%
, ,	'			

SCHEDULE OF FEES and CHARGES 2022/23 Pricing Description Code **Unit of Measure** \$ Fee **GST COMMUNITY PROGRAMS & SERVICES CITY SPACES PROGRAMS AND ACTIVITIES** Includes centre based activities, classes, events and programs and online programs **Programs, Activities and Outings** 0.00 -Fee **Partial Cost** per activity 10% 250.00 **Special Youth Events** Activities and Excursions Fee + GST **Partial Cost** per person 10% (recovery of the City's costs up to \$100) **Equipment Hire and Sales** 0.00 -**Equipment Hire** Partial Cost 10% per item 60.00 **Equipment and Materials Sales** Market per item Fee + GST 10% **Photocopies / Printing** A4 Black & White Market 0.20 10% per copy

Market

Market

Market

per copy

per copy

per copy

0.30

1.00

2.00

10%

10%

10%

A3 Black & White

A4 Colour

A3 Colour

SCHEDULE OF FEES and CHARGES 2022/23				
CONEDULE OF TEED and	OTIAITOL	O LULLI LU		
Description	Pricing Code	Unit of Measure	\$ Fee	GST
BANNER POLES				
BANNER POLE ADVERTISING				
30% of fee to be paid as deposit on booking. The balance of the fee is invoiced and due once the banners are installed. If the				
order is cancelled within ninety (90) days of installation date, the				
deposit will be forfeited.				
Simple Sequence				
Establishment Fee (for less than 51 banner installations or				
dismantles)				
This fee applies once on installation, and once on dismantling, per campaign.				
Fee	Market	per campaign	580.00	0%
	Markot	por oumpaign	000.00	070
Installation Fee	Mortot	nor honnor	45.00	00/
0-150 Banners More than 150 Banners	Market Market	per banner per banner	45.00 30.50	0% 0%
	Market	per barrier	30.30	0 /6
Dismantle Fee	Mandage		45.00	00/
0-150 Banners More than 150 Banners	Market Market	per banner per banner	45.00 30.50	0% 0%
More than 130 banners	Market	per barmer	30.30	0%
Cleaning				
Washing, Labelling & Packing	Market	per banner	13.00	0%
Washing Banner Disposal (applicable until recycling is implemented)	Market Market	per banner per banner	8.00 5.70	0% 0%
Banner Recycling	Full Cost	per banner	8.20	0%
Darmor Nooyomig	1 411 0001	por barmor	0.20	070
Complex Sequence				
Establishment Fee (for less than 51 banner installations or				
dismantles) This fee applies once on installation, and once on				
dismantling, per campaign.				
Fee	Market	per campaign	580.00	0%
Installation Fee				
0-150 Banners	Market	per banner	50.00	0%
More than 150 Banners	Market	per banner	35.50	0%
Dismantle Fee		•		
0-150 Banners	Market	per banner	45.00	0%
More than 150 Banners	Market	per banner	30.50	0%
Cleaning		•		
Washing, Labelling & Packing	Market	per banner	13.00	0%
Washing	Market	per banner	8.00	0%
Banner Disposal (applicable until recycling is implemented)	Market	per banner	5.70	0%
Banner Recycling	Full Cost	per banner	8.20	0%
Commercial Rate				
Commercial Rate - Premium	Market	per banner	165.00	0%
	Markot	per week		070
Commercial Rate		·		
Commercial Rate Commercial Rate - City	Market	nor honner	130.00	0%
Commercial Nate - Oity	iviaiKel	per banner per week	130.00	U76
Commercial Rate - Urban	Market	per banner	82.50	0%
		1		

Fees and Charges 2022/23 Fees 107

per week

SCHEDULE OF FEES and CHARGES 2022/23

Description	Pricing Code	Unit of Measure	\$ Fee	GST
BANNER POLES				
BANNER POLE ADVERTISING				
Charity				
Rate - Charity Organisations (with DGR Status)	Market	per banner per week	26.00	0%
Not for Profit				
Not For Profit Rate	Market	per banner per week	75.00	0%
Government				
Government Rate - Premium	Market	per banner per week	130.00	0%
Government Rate - City	Market	per banner per week	105.00	0%
Government Rate - Urban	Market	per banner per week	77.50	0%
Sponsorship				
Not for Profit				
Not for Profit Rate	Market	per banner per week	75.00	0%
Government				
Government Rate - Premium	Market	per banner per week	130.00	0%
Government Rate - City	Market	per banner per week	105.00	0%
Government Rate - Urban	Market	per banner per week	77.50	0%
Charity				
Rate - Charity Organisations (with DGR Status)	Market	per banner per week	26.00	0%
Delivery fees				
Outside the Sydney metropolitan area	Market	per campaign	290.00	0%
Within the Sydney metropolitan area	Market	per campaign	160.00	0%
Order Variation Fee				
Order Variation Fee	Market	per campaign	435.00	0%
Urgency Fees				
Applicable when installers receive late banner deliveries close to the installation date				
Urgency Fee	Market	per campaign	785.00	0%

SCHEDULE OF FEES and CHARGES 2022/23

Description	Pricing Code	Unit of Measure	\$ Fee	GST
<u>EVENTS</u>	Code	Unit of Weasure	\$ Fee	GSI
HIRE OF EVENT ASSETS				
Production Items	Market	per item per week	0.00 - 600.00	10%
Scenic Items	Market	per item per week	0.00 - 650.00	10%
Scenic Installations	Partial Cost	per item	Fee + GST	10%
EVENT TICKETING				
Event Ticket	Market	per person	0.00 - 400.00	10%
SALE OF EVENT ITEMS (INCLUDING BANNERS)				
Low Value Item (small size/high volume/standard quality)	Market	per item	0.00 - 200.00	10%
Medium Value Item (medium size/limited volume/good quality)	Market	per item	200.00 - 800.00	10%
High Value Item (large size/very limited volume/ exceptional quality)	Market	per item	600.00 - 1000.00	10%
EVENT PARTICIPATION				
Stall / Vending Hire				
Stall Hire	Market	per unit	0.00 - 3000.00	10%
Vending Hire Fees	Market	per item	0.00 - 3000.00	10%
Sydney Lunar Festival Dragon Boat Races				
Individual Entrance Fee	Partial Cost	per person	13.00 - 50.00	10%
Team Entrance Fee	Partial Cost	per team	400.00 - 999.00	10%
Marquee Hire Fee	Partial Cost	per unit	450.00 - 650.00	10%
Training Session Fee	Partial Cost	per session	0.00 - 255.00	10%
Insurance Fee	Partial Cost	per person	0.00 - 150.00	10%

SCHEDITE OF FEES and	SCHEDULE OF FEES and CHARGES 2022/23			
SCHEDULE OF FEES and	CHARGE	5 2022/23		
Description	Drieles			
Description	Pricing Code	Unit of Measure	\$ Fee	GST
LEGAL	Code	Offic of Measure	ψιec	001
DOCUMENT PREPARATION				
Document				
Positive Covenant or Restriction on the use of land	Full Cost	per document	550.00	10%
Simple Deed or Agreement	Full Cost	per document	1650.00	10%
Short Form Planning Agreement (unamended standard form)	Zero	per document	0.00	0%
Short Form Planning Agreement (amended)	Full Cost	per document	1650.00	10%
Simple or Standard Planning Agreement	Full Cost	per document	5500.00	10%
Complex or Non-Standard Planning Agreement	Full Cost	per document	11000.00	10%
INFORMATION MANAGEMENT				
CITY RECORDS - FORMAL GIPAA APPLICATIONS				
Formal Access Application (not personal information of				
applicant)				
Application Fee	Legislative	per request	30.00	0%
Processing Charge	Legislative	per hour	30.00	0%
Formal Access Application (personal information of				
applicant)				
Application Fee	Legislative	per request	30.00	0%
Processing Charge - first 20 hours	Legislative	per request	0.00	0%
Processing Charge after the first 20 hrs	Legislative	per hour	30.00	0%
Internal Review				
Application Fee	Legislative	per request	40.00	0%
Discounts on Applications				
An applicant is entitled to a 50% reduction of the	Legislative	per request	Fee	0%
applicable processing charge if the City is satisfied	_0g.0.a0	F		0,0
that the applicant is suffering from financial hardship				
and/or there is a special benefit to the public generally				
OLTY DECORDS. INFORMAL CIDAA DECUIERTO				
CITY RECORDS - INFORMAL GIPAA REQUESTS				
Copies of Documents Digitisation (other than of files) - at cost to Council	Full Cost	por request	Fee	0%
Digitisation of files (per folder)	Partial Cost	per request per file	25.00	0%
Digitisation of files (per folder)	Partial Cost	per file	25.00	0%
Copies of Photographs				
Digitisation of photograph	Full Cost	per image	20.00	0%
Licence Fee/Permission to use Copies of Archival Material				
e.g.: as illustrations, for display				
Commercial purpose	Zero	per use	0.00	0%
Non-Commercial purpose	Zero	per use	0.00	0%
Student use	Zero	per use	0.00	0%
	•	,		- / 0
Also age face under Lagel extensive Decument / File				
Also see fees under Legal category - Document / File Preparation for Court				
Conduct Money				

Fees and Charges 2022/23 Fees 110

Full Cost

per application

30.00

0%

Conduct Money
Conduct Money

SCHEDOLL OF FLES and CHARGES 2022/23				
Description	Pricing			
	Code	Unit of Measure	\$ Fee	GST
<u>FINANCE</u>				
RATES & VALUATION CERTIFICATES				
Section 603 Certificates - Local Government Act 1993				
Normal Fee (by Ministerial Decree)	Legislative	per certificate	90.00	0%
Bulk reprinting of rate notices				
Bulk hardcopy reprinting of rate notices - recovery of charges	Full Cost	per hour	Fee	10%
by the City's supplier	i uli oost	pernour	100	1070
SECURITIES				
Fee for Refundable Security Deposits & S7.11 Contributions				
Dana Managara Fan DDD and 0004 ork on and Fankla	D('-1-0(Danasit Assi	0.00	0/ 400/
Base Management Fee - BDD pre-2004 where applicable	Partial Cost	Deposit Amt	2.20	% 10%
FINANCE CHARGES				
Enquiry Fees				
Cheques Special Clearance	Partial Cost	per cheque	40.00	10%
Investigation Fee	Partial Cost	per item	35.00	10%
Dishonoured Fee				
Cheques, Electronic Transactions, Credit Cards, etc	Partial Cost	per item	35.00	10%
Orieques, Electronic Transactions, Oreut Gards, etc	Fartial Cost	peritem	33.00	10 /6
Rates Refunds				
Rates Refund Fee	Partial Cost	per assessment	50.00	10%
Presentation Charges				

Partial Cost

Partial Cost

Legislative

Partial Cost

per event

per day

per event

per assessment

per debt

0.00 -

2500.00 0.00 -

2500.00

6.00

6.00

10%

10%

0%

0%

Presentations by City staff

INTEREST ON OVERDUE DEBTS
Interest on Overdue Rates
Per annum rate, calculated daily:

Interest on Other Overdue Debts

Per annum rate, calculated daily:

Interest Rate

Interest Rate

Presentations/technical advice to visiting organisations

SCHEDULE OF FEES and CHARGES 2022/23

Description	Pricing			
	Code	Unit of Measure	\$ Fee	GST
SUSTAINABILITY				
BUILDING UPGRADE FINANCE				
Previously Environmental Upgrade Agreements				
Administration Fee				
Loan Amount - up to \$50,000	Partial Cost	per agreement	260.00	10%
Loan Amount - \$50,001 to \$200,000	Partial Cost	per agreement	1300.00	10%
Loan Amount - \$200,001 to \$400,000	Partial Cost	per agreement	3100.00	10%
Loan Amount - \$400,001 to \$800,000	Partial Cost	per agreement	6200.00	10%
Loan Amount - \$800,001 to \$1,400,000	Partial Cost	per agreement	11350.00	10%
Loan Amount - \$1,400,001 to \$2,500,000	Partial Cost	per agreement	11350.00	10%
Loan Amount - \$2,500,001 to \$4,000,000	Partial Cost	per agreement	11350.00	10%
Loan Amount - \$4,000,001 to \$8,000,000	Partial Cost	per agreement	11350.00	10%
Loan Amount - \$8,000,001 to \$12,000,000	Partial Cost	per agreement	11350.00	10%
Loan Amount - more than \$12,000,000	Partial Cost	per agreement	11350.00	10%

Full Cost

Partial Cost

per occasion

per amendment

\$64.00 +

court fees

360.00

10%

10%

SCHEDULE OF FEES and CHARGES 2022/23

GREEN VILLAGES

Amendment Fee

Other Charges
Late Payment Fee

Green Villages Workshops

In the event of the City of Sydney organising a Green Villages workshop for an organisation, the direct costs associated with this workshop may be charged to the organisation.

Residents	Market	per registrant	0.00 - 60.00	10%
Non-Residents	Market	per registrant	0.00 - 60.00	10%
Organisations	Partial Cost	by negotiation	Fee + GST	10%



Fees and Charges 2022/23 Appendix 1



Contents

Introduction	2
Overview	3
Hirer categories	4
Venue hire rates	5
Sydney Town Hall Centennial Hall and Vestibule Lower Town Hall Ancillary venues	7 7 7 8
Customs House Barnet Long Room	9
Paddington Town Hall	10
Stapleton Hall	10
Equipment charges (all venues)	11
Audio equipment Lighting equipment Vision equipment Audio and visual packages Rigging equipment Staging equipment and services Soft goods and draping	11 13 14 17 20 20 23
Personnel and other additional charges (all venues)	24
Personnel Miscellaneous Surcharges / bonds / commissions	24 26 27
Public liability insurance	27

Cover Image: Sydney Town Hall, Sydney – Photo by Katherine Griffiths / City of Sydney

Introduction

The City of Sydney offers several landmark venues for hire, for corporate functions, wedding receptions, live performances, exhibitions, film shoots and other events.

These landmark venues are:

Sydney Town Hall

- Centennial Hall
- Lower Town Hall
- Ancillary venues

Customs House

Barnet Long Room

Paddington Town Hall

Stapleton Hall

These venues are managed on a commercial basis by the City's Venue Management business unit. This document outlines the fees and charges for these landmark venues.



Figure 1. Centennial Hall, Sydney Town Hall - Photo by Paul Patterson / City of Sydney

Overview

The fees and charges for these landmark venues are categorised as follows:

- Venue hire
- Technical services
- Personnel, and
- Miscellaneous.

Venue hire fees are the fees applicable for hiring the venue for a period. These fees are calculated on an hourly rate, subject to a minimum number of hours per event type.

Technical services charges are charges for the hiring of audio and visual equipment. They are most commonly charged on a per item per day basis. However, Venue Management does offer several packages tailored to different types of events.

Personnel charges are charges for technical and event support staffing, to facilitate an event.

Miscellaneous charges relate to ancillary services which may be required to facilitate an event, including building management, sub-hiring, communications technology, and waste removal.

Please note the following in relation to pricing:

- Pricing in this document is valid from 1 July 2022 until 30 June 2023.
- All prices quoted include GST, unless stated otherwise.
- The basis of pricing is market rates, unless stated otherwise.

Hirer categories

The City recognises 2 customer/hirer categories in relation to the hire of landmark venues, as follows:

Category 1 – For profit organisation / individual

- Any organisation (including federal / state governments) that operate their business with the purpose of generating revenue, and whose event may or may not contribute to that goal of revenue generation.
- A group or individual who, although their event has no revenue generation purpose, is holding a private activity (e.g. wedding, reception, dinner, meeting, cocktail party, etc).

Category 2 - Not-for-profit organisation

- Any organisation that does not operate to derive any profit, personal gain or benefits from its operation and whose purpose is to benefit the community through its activities.
- This includes charities and community organisations, both of which may aim to raise funds of which are spent on benefitting the wider community.
- To be considered as a Category 2 customer/hirer, the organisation must provide the City with a copy of their Letter of Incorporation or evidence of not-for-profit status.

Venue hire rates

The Venue Management unit will negotiate a venue hire rate for landmark venues with customers, based on the nature and the requirements of the booking.

The factors which may be considered by Venue Management, when negotiating a venue hire rate are outlined below.

Subsidised rates

- Subsidised rates (for venue hire only) may be available to registered not-for-profit and charitable organisations, and to public schools based in the local government area.
- Eligible customers may receive a discount of up to 25% on venue hire charges.
- Subsidised rates are not applicable to other fees and charges related to the booking (such as
 equipment hire, personnel and miscellaneous charges).
- To be eligible for subsidised rates, the hirer must be a registered not-for-profit organisation at the time of signing their event contract. Subsidised rates will not be backdated or applied retrospectively.
- Subsidised rates may be offered in conjunction with other promotions or seasonal pricing. This
 will be at the discretion of the City and subject to relevant terms and conditions.

Seasonal pricing

- Seasonal pricing / rate adjustments may apply.
- Where seasonal rates are applied, the base rate advertised below may increase or decrease accordingly.
- Seasonal rates may be applied to all or part of the booking period, or to individual days, at the discretion of the City.

Bundled / all-inclusive / package rates

- The City may, where appropriate, negotiate a bundled / all-inclusive / package rate, which
 incorporates charges for several different services and fees.
- This rate may be charged on a per person or per hour basis, or as a lump sum amount, or another applicable basis.
- This rate may include charges for third party suppliers required to facilitate the event and may include commissions or mark-ups, as appropriate.

Multiple day events

- The venue hire rate for multiple day events (of any type, excluding exhibitions) of 3 or more days are subject to negotiation.
- Standard rates, including a total minimum venue hire charge, apply to exhibitions with a duration of 14 days or less.
- Fees and charges for exhibitions with a duration of 15 days or more are subject to negotiation.

Long Duration Events

 The venue hire rate for events that are of a long duration (15 days or more, excluding exhibitions), and occupy the majority of spaces of a single building (ie: Sydney Town Hall), are subject to negotiation.

Promotions

- The City may, from time to time as appropriate, implement and run promotional activities.
- These promotional activities may include, but not be limited to, offering booking incentives, discounts, and value-add incentives.
- Where the City determines to implement and run such promotional activities, the rate will be determined by the City as it sees fit, and in line with market conditions.

Performing arts technical services rates

 The City may, from time to time, elect to support the performing arts by offering co-promotional, tiered, or seasonal rates on technical equipment and services.

These rates will only be available upon application to eligible hirers for live performance and performing arts events.

Support for Grant Recipients

 Hirers awarded a grant from the City (either in cash or value-in-kind) to be used towards a landmark venue hire booking, will be entitled to a 25% reduction on their equipment hire fees.



Figure 2. Barnet Long Room, Customs House at Circular Quay – Photo by Anna Kucera / City of Sydney

Sydney Town Hall

Centennial Hall and Vestibule

Category	Total minimum hours per day	Total minimum venue hire charge (\$)	Hourly rate ¹
Catered rate	17	13,855	1,125
Standard rate	15	16,875	1,125
Standard half day rate	8	11,040	1,380
Elections	12	29,640	2,470
Load-in / load-out full day	_	-	By negotiation
Non-performance day	-	-	By negotiation

¹ Hourly rate is the rate charged per hour, over and above the total minimum venue hire charge.

These venues are not hired on an individual hourly rate, so the hourly rate only applies where the duration of the booking exceeds the total minimum hours per day.

Lower Town Hall

Category	Total minimum hours per day	Total minimum venue hire charge (\$)	Hourly rate
Standard rate	4	2,740	685
Exhibition ¹ (1-2 days)	10	6,850	685
Exhibition ¹ (3-14 days)	10	5,400	540
Exhibition ¹ (15 days+)	-	Upon application	Upon application
Elections ²	12	13,800	1,150
Load-in / load-out full day	_	-	By negotiation
Non-performance day	-	-	By negotiation

¹ One combined patron entrance / exit only

² Separate patron entrance and exit

Ancillary venues

Category	Total minimum hours per day	Total minimum venue hire charge (\$)	Hourly rate ¹
Lower Town Hall Foyer	4	660	165
Marconi Room (composite)	4	1,060	265
Marconi Room A	4	620	155
Marconi Room B	4	620	155
Marconi Terrace	4	2,120	530
Southern Function Room	4	620	155
Treasury Room	4	620	155
The Vault	4	620	155
Vestibule ²	5	4,275	855
VIP Boardroom	4	420	105

¹ Hourly rate is the rate charged per hour, over and above the total minimum venue hire charge. These venues are not hired on an individual hourly rate, so the hourly rate only applies where the duration of the booking exceeds the total minimum hours per day.

² Hiring of the Vestibule is at the discretion of the City and does not include access to Centennial Hall.

Customs House

Barnet Long Room

Venue hire is inclusive of the Barnet Long Room, pre-function rooms, balcony and boardroom.

Category	Total minimum hours per day	Total minimum venue hire charge (\$)	Hourly rate ¹
Catered rate	5	2,200	440
Standard rate half day	5	2,350	470
Standard rate	8	3,520	440
Exhibition	10	3,700	370
Load-in / load-out full day	_	_	By negotiation

¹ Hourly rate is the rate charged per hour, over and above the total minimum venue hire charge. These venues are not hired on an individual hourly rate, so the hourly rate only applies where the duration of the booking exceeds the total minimum hours per day.



Figure 3. Customs House, Circular Quay – Photo by Katherine Griffiths / City of Sydney

Paddington Town Hall

Stapleton Hall

Inclusive of the bar, pre-function area and Oxford Street balcony.

Category	Total minimum hours per day	Total minimum venue hire charge (\$)	Hourly rate ¹
Half-day (until 2:00 pm)	5	2,100	420
Full day / evening	12	3,420	285
Load in / load out full day	10	2,850	285
Post event load out ²	4	1,140	285

¹ Hourly rate is the rate charged per hour, over and above the total minimum venue hire charge. These venues are not hired on an individual hourly rate, so the hourly rate only applies where the duration of the booking exceeds the total minimum hours per day.

Catering commission

The catering commission is the fee paid for the use of the commercial kitchen or bar at Paddington Town Hall.

The fee is applicable per event, or per event day where the event runs over multiple days.

Where both the kitchen and bar are used for the same event, only the kitchen commission is charged.

Number of guests	Kitchen commission (\$)	Bar commission (\$)
Less than 100 guests	1,020	510
100 – 149 guests	1,225	665
150 – 199 guests	1,430	815
200 – 249 guests	1,630	970
250 – 300 guests	1,835	1,120
300 – 349 guests	2,040	1,275
350 – 399 guests	2,245	1,430
More than> 400 guests	2,550	1,530

² Post-event load-out is the rate charged the day after the event and is subject to availability.

Equipment charges (all venues)

Audio equipment

All charges are per item (each), unless stated otherwise.

Prices are for equipment hire only. Personnel charges are additional, unless noted. All equipment and packages offered are subject to availability.

Charges for season equipment rental periods greater than 1 week, and / or turnkey solutions will be by quotation.

Speakers	Day rate each (\$)	Weekly rate each (\$)
Portable PA 2 speaker package	425	1,275
Portable PA 4 speaker package	550	1,650
Portable PA 6 speaker package	675	2,025
Portable PA 8 speaker package	700	2,100
Portable PA – Ti10 line array	1,000	3,000
Speaker – personal monitor	50	150
Speaker – foldback	90	270
Speaker – full range	105	315
Speaker – sub	115	345
Speaker – amplifier	75	225
Media splitter	125	375

Mixing console	Day rate each (\$)	Weekly rate each (\$)
Mixing console – Yamaha TF rack	150	450
Mixing console – Yamaha QL1	150	450
Mixing console – Pro 1 monitor console	225	675
Mixing console – Pro X monitor console	500	1,500

Mixing console	Day rate each (\$)	Weekly rate each (\$)
Mixing console – Midas Heritage D96	550	1,650
Audio recording – archival	165	495
CDJ2000 DJ deck + mixer	350	1,050

Audio systems	Day rate each (\$)	Weekly rate each (\$)
Marconi and Southern Function Room audio system	350	1,050
Marconi Terrace audio system – BGM	525	1,575
Vestibule audio system	400	1,200
Externally sourced audio equipment / services	Cost + 20% service fee	Cost + 20% service fee

Microphones and communication	Day rate each (\$)	Weekly rate each (\$)
Microphone – cabled	15	45
Wireless comms – belt pack	110	330
Wireless – handheld radio microphone	160	480
Wireless – headset or lapel radio microphone	185	555
Wireless – in ear monitor	160	480

Lighting equipment

All charges are per item (each), unless stated otherwise.

Prices are for equipment hire only. Personnel charges are additional, unless noted. All equipment and packages offered are subject to availability.

Charges for season equipment rental periods greater than 1 week, and / or turnkey solutions will be by quotation.

Lighting packages	Day rate each (\$)	Weekly rate each (\$)
Lighting package – gala dinner (base)	2,900	8,700
Lighting package – gala dinner (enhanced)	3,900	11,700
Lighting package – concert (base)	2,900	8,700
Lighting package – concert (enhanced)	3,900	11,700
Lighting package – comprehensive	4,500	13,500
Lighting package – floor package moving head wash	475	1,425
Lighting package – floor package moving head spot	575	1,725
Lighting package – vestibule	750	2,250
Lighting package – LTH additional room lighting (base)	900	2,700
Lighting package – LTH additional room lighting (enhanced)	1400	4200
Lighting package – LTH stage wash	290	870

Light equipment	Day rate each (\$)	Weekly rate each (\$)
Light – LED par	30	90
Light – LED panel light (film/TV style)	75	225
Light – battery LED (6 pack)	160	480
Light – Martin Mac aura	80	240
Light – moving head profile / wash	175	525
Light – conventional	15	45

Light equipment	Day rate each (\$)	Weekly rate each (\$)
Light – follow spot	190	570
Light – festoon	75	225
Lighting desk – portable	100	300
Lighting desk – grand MA wing + PC	200	600
Lighting desk – grand MA full size	400	1,200

Effect equipment	Day rate each (\$)	Weekly rate each (\$)
Hazer – JEM 365	240	720
Low fog – look solutions HP	350	1,050
Mirror ball	170	510
3 phase distribution board	75	225
Power lock – 25m 200A cable	150	450
Power lock – 200A distro	300	900
Externally sourced lighting equipment / services	Cost + 20% service fee	Cost + 20% service fee

Vision equipment

All charges are per item (each), unless stated otherwise.

Prices are for equipment hire only. Personnel charges are additional, unless noted. All equipment and packages offered are subject to availability.

Charges for season equipment rental periods greater than 1 week, and / or turnkey solutions will be by quotation.

Camera and broadcast equipment	Day rate each (\$)	Weekly rate each (\$)
Broadcast camera package (includes body, lens, tripod, demands and monitor)	600	1,800
Camera package – MFT lens (includes body, lens and tripod)	300	900
Camera – PTZ	150	450
Camera – PTZ controller	150	450

Fees and Charges Appendix 1 – 14

Camera and broadcast equipment	Day rate each (\$)	Weekly rate each (\$)
Camera – PTZ camera package (includes 4 x PTZ cameras and controller)	650	1,950
Camera ISO recording rack	600	1,800

Monitors	Day rate each (\$)	Weekly rate each (\$)
Monitor – portable digital signage (LED display 65")	150	450
Monitor – portable digital signage (LED display 75")	180	540
Monitor – foldback / comfort	125	375
Monitor – preview	75	225

Projectors	Day rate each (\$)	Weekly rate each (\$)
Projector – desktop / meeting room	450	1,350
Projector – 10K	750	2,250
Projector – 25K	1,250	3,750
Projector lens – short throw	325	975
Projector lens – medium throw	275	825
Projector lens – long throw	375	1,125

Projection screens	Day rate each (\$)	Weekly rate each (\$)
Projection screen 14' x 8' – front or rear project	225	675
Projection screen 16' x 9' – front or rear project	250	750
Projection screen 20' x 11' – front project only	300	900
Projection screen 24' x 11' – front project only	350	1,050

Projection screens	Day rate each (\$)	Weekly rate each (\$)
Projection screen 30' x 10' – front project only	375	1,125
Projection screen 12m x 4m – front project only	600	1,800

Vision equipment	Day rate each (\$)	Weekly rate each (\$)
Vision switcher – ATEM TV studio	150	450
Vision switcher – ATEM 1	350	1,050
Vision switcher – ATEM 2	500	1,500
Vision switcher – Barco S3	1,250	3,750
Vision switcher surface – ATEM	300	900
Vision switcher surface – Barco EC50	500	1,500
Vision recorder (media not included)	100	300
Vision scaler / converter	100	300

Other equipment	Day rate each (\$)	Weekly rate each (\$)
Chairman's timer	125	375
Computer – laptop	150	450
Wireless presenter	75	225

Audio and visual packages

All charges are per day, unless stated otherwise.

Day rates include set-up and pack-down, unless stated otherwise.

Charges for season equipment rental periods greater than 1 week, and / or turnkey solutions will be by quotation.

Centennial Hall	Day rate each (\$) ¹	Weekly rate each (\$) ¹
Single screen 16' x 9' projection package	3,500	10,500
Single screen 20' x 11' projection package	4,500	13,500
Single screen 24' x 13.5' projection package	5,250	15,750
Single screen 30' x 11' projection package (blend)	6,750	20,250
Single screen 12m x 4m projection package (blend)	8,000	24,000
Dual screen 16' x 9' projection package	5,500	16,500
Dual screen 20' x 11' projection package	6,750	20,250
Centre single screen 24' x 13.5" + dual screens 8' x 14' projection package	9,250	27,750
Centre single screen 24' x 13.5" + dual screens 9' x 16' projection package	9,750	29,250
Externally sourced vision equipment / services	Cost + 20% service fee	Cost + 20% service fee

¹ Includes set-up / pack-down labour

Lower Town Hall	Day rate each (\$) ¹	Weekly rate each (\$) ¹
Single screen AV package (includes vision, audio, lighting and draping)	4,500	13,500
Dual screen AV package (includes vision, audio, lighting and draping)	5,500	16,500

¹ Includes set-up / pack-down labour

Marconi Room and Southern Function Room	Day rate each (\$)	Weekly rate each (\$)
Live video stream of Centennial Hall	200	600
AV Systems	750	2,250

Ancillary venues (all)	Day rate each (\$)	Weekly rate each (\$)
Portable projector and screen	1,350	2,690
Portable projector, screen and PA	1,600	3,440
AV control rack (vision switcher, audio mixer and radio mic x 2)	450	1,350



Figure 4. Paddington Town Hall, Paddington – Photo by Paul Patterson / City of Sydney

Production suites	Hourly rate each (\$) ¹	Daily rate each (\$) ²
Vision – edit suite (Minimum hours – 3 hours, minimum staffing 1 operator)	125	1,000
Vision – package recording (Minimum hours – 3 hours, minimum staffing 2 operators)	175	1,400
Vision – camera control suite (Minimum hours – 4 hours, minimum staffing 1 operator)	150	1,200
Vision – broadcast suite (Minimum hours – 5 hours, minimum staffing 2 operators)	250	2,000
Audio – Edit Suite (Minimum hours – 2 hours, minimum staffing 1 operator)	125	1,000
Audio – record / broadcast suite (Minimum hours – 5 hours, minimum staffing 1 operator)	250	2,000
Full audio and video broadcast suite (Minimum hours – 5 hours, minimum staffing 2 operators)	450	3,600

¹ Facilities only – minimum labour requirements apply

 $^{^{2}}$ Facilities only after 8 hours of hourly rate – minimum labour requirements apply

Additional technology	Unit of measure	Rate (\$)
Phone lines (plus call costs)	Each per day	105
Internet connection – Barnet Long Room only	Each per day	100
High speed internet connection – Sydney Town Hall	Per line, per day	125
Streaming service	Per event	On application

Rigging equipment

All charges are per item (each), unless stated otherwise.

Prices are for equipment hire only. Personnel charges are additional, unless noted. All equipment and packages offered are subject to availability.

Charges for season equipment rental periods greater than 1 week, and / or turnkey solutions will be by quotation.

Rigging equipment	Day rate each (\$)	Weekly rate each (\$)
Chain hoist – temporary	160	540
Chain hoist – installed	180	480
Chain hoist motor control – 16 Way with pendant	350	1,050
Truss section – HD 33 tri	25	75
Truss section – F34 / HD square	25	75
Truss section – F45 square	35	105
Truss section – pre-rig	45	135
Truss section – HD stacking truss	45	135
Truss section – F34 circle section	40	120
Truss section – F34 corner / block	30	90
Truss – base plate	20	60
Top and bottom rigging – per point	25	75
Externally sourced rigging equipment / services	Cost + 20% service fee	Cost + 20% service fee

Staging equipment and services

All charges are per item, unless stated otherwise.

Prices are for equipment hire only. Personnel charges are additional, unless noted. All equipment and packages offered are subject to availability.

Charges for season equipment rental periods greater than 1 week, and / or turnkey solutions will be by quotation.

Furniture and equipment ¹	Unit of measure	Rate (\$)
Carpet Runner Centennial Hall – front steps to eastern corridor	Per booking	450
Carpet Runner Centennial Hall – centre aisle	Per booking	350
Centennial Hall clerestory window black out	Per booking	7,250
Bar stool	Per booking	35
Tub chair	Per booking	45
Flip chart including pads and pens	Per booking	25
Lectern – Perspex	Each per week	125
Lectern – Procson	Each per week	75
Piano – Fazioli moving and tuning	Per booking	990
Piano – Kawai GX6 moving and tuning	Per booking	770
Piano tuning – each	Per callout	288
DJ desk – black with skirt	Per week	75
Externally sourced staging equipment / services	Cost + 20% service fee	Cost + 20% service fee

¹ Available at Sydney Town Hall only

Stage and stage equipment ¹	Unit of measure	Rate (\$)
Centennial Hall centre stage access installation/removal	Per booking	300
Centennial Hall stage standard extension removal	Per booking	500 2
Riser – decks	Each per week	75
Riser – handrail section - 1.2m	Each per week	35
Riser – kick rail / chair stop - 2.4m	Each per week	10
Riser – treads - 1.2mW to suit 1.35mH stage	Each per week	60
Riser – choir A step extension	Each per week	450
Riser – choir B step extension	Each per week	450

Commercial Venue Hire

Stage and stage equipment ¹	Unit of measure	Rate (\$)
Riser – choir G step extension	Each per week	300
Riser – stage lip extension 18.0mW x 0.9mD	Each per week	600
Riser – stage lip extension 18.0mW x 1.2mD	Each per week	750
Riser – stage lip extension 18.0mW x 1.8mD	Each per week	1,125
Riser – stage lip extension 18.0mW x 2.4mD	Each per week	1,125
Riser – additional production desk	Each per week	60

¹ Available at Sydney Town Hall only

² Includes labour

Soft goods and draping

All charges are per item, unless stated otherwise.

Prices are for equipment hire only. Personnel charges are additional, unless noted. All equipment and packages offered are subject to availability.

Charges for season equipment rental periods greater than 1 week, and / or turnkey solutions will be by quotation.

Soft goods and draping	Unit of measure	Rate (\$)
Curtain track – 6m	Each per week	50
Drape – black wool 6.0mW x 4.5mH	Each per week	110
Drape – black wool 4.75w x 10.0mH	Each per week	150
Drape – black wool pipe and drape	Each per week	45
Drape – black molten 2.4mW x 6.0mH	Each per week	45
Drape – black wool gallery masking	Each per week	180
Drape – black wool LTH screen masking	Each per week	200
Drape – Scrim or Cyc 6mH	Each per week	400
Drape – Scrim or Cyc 9mH	Each per week	600
Pipe and drape – base plate and push up pole	Each per week	25
Pipe and drape – cross bar	Each per week	10
Pipe and drape – drape	Each per week	40
Pipe and drape – operator surround	Each per week	100
Externally sourced soft goods / draping equipment / services	-	Cost + 20% service fee

Personnel and other additional charges (all venues)

Personnel

Personnel rates are applicable to all venues and external locations under the management of the Venue Management business unit.

The following conditions apply to all personnel charges.

- 1. A minimum 4-hour call applies to all personnel charges.
- 2. All rates are per person per hour.
- 3. A public holiday loading/surcharge will apply to **ALL PERSONNEL**. This is charged at 175% of the standard Monday to Saturday hourly rate.

Operations and front of house staff	Time period	Rate/hour (\$)
Cleaner	Monday to Saturday	57
Cleaner	Sunday	86
Front of house supervisor	Monday to Saturday	82
Front of house supervisor	Sunday	102
Operations supervisor	Monday to Saturday	82
Operations supervisor	Sunday	102
Operations crew	Monday to Saturday	66
Operations crew	Sunday	82
Usher	Monday to Saturday	48
Usher	Sunday	63
Cloakroom attendant	Monday to Saturday	48
Cloakroom attendant	Sunday	63

Commercial Venue Hire

Security staff	Time periods	Rate/hour (\$)
Security guard	Monday to Saturday	65
Security guard	Sunday	95
RSA marshall	Monday to Saturday	65
RSA marshall	Sunday	95
Loading dock security	Monday to Saturday	65
Loading dock security	Sunday	95

Technical staff	Time periods	Rate/hour (\$)
Setup crew Followspot	Monday to Saturday	75
Setup crew Followspot	Sunday	90
General operators and technicians Systems technician Assistant stage manager	Monday to Sunday	92
Technical operator (Centennial Hall) Heads of department Camera operator Stage manager	Monday to Sunday	102
Technical director Production manager	Monday to Sunday	130

Miscellaneous

Event facilitation	Unit of measure	Rate (\$)
Sydney Town Hall fire isolation – minimum isolation time 4-hours (including 1 hour for haze to clear)	Per hour	225
Paddington Town Hall fire isolation – minimum isolation time 4-hours (including 1 hour for haze to clear)	Per hour	80
Loading dock traffic management fee – Sydney Town Hall only	Per occasion	1,540
Centennial Hall clerestory window black out	Each per occasion	7,250

Waste	Unit of measure	Rate (\$)
Refuse collection fee – at cost to Council	On quotation	Cost to Council
Waste removal – clothing sales and bulk rubbish	Each per occasion	500

Other	Unit of measure	Rate (\$)
Goods and services booked on behalf of Hirer (sub hire services)	-	Cost to Council + 20%
Filming and photography – all locations Ultra-Low	1-hour call	250
Filming and photography – all locations Low Impact	2-hour call	750
Filming and photography – all locations Medium Impact	4-hour call	1,500
Filming and photography – all locations high impact	6-hour call	3,000
Contract revision fee	Each	200
Heritage tap roll	Each	35

Surcharges / bonds / commissions


Category	Unit of measure	Rate (\$)
Venue hire security bond	Per booking	2,500
Catering commission – Sydney Town Hall (catering stand asides only). Applied to the total catering costs (food, beverage, personnel and equipment) charged to the client, both in real costs + value in kind/sponsorship	Per booking	20% of total catering expense

Public liability insurance

All parties hiring City facilities are required to provide proof of \$10 million public liability insurance before a venue booking can be confirmed.

Individuals and small community groups unable to provide insurance cover may apply to be covered under the City's Community Engagement Liability Policy, at the following rates.

Category	Unit of measure	Rate (\$)
Level 1 Venue hire fee < \$450 excluding GST	Per booking	30
Level 2 Venue hire fee \$450-\$1,800 excluding GST	Per booking	110
Level 3 Venue hire fee > \$1,800 excluding GST	Per booking	225







Fees and Charges 2022/23 Appendix 2

The City of Sydney acknowledges the Gadigal of the Eora Nation as the Traditional Custodians of our local area.



Contents

Civic	Spaces,	Parks	and	Spor	ting

Fields	2
Introduction	2
Civic Spaces	3
Iconic parks	5
Neighbourhood parks	6
Pocket parks	8
Sporting Fields	22

Cover Image: Womerah Gardens, Darlinghurst – Photo by Renee Nowytarger, City of Sydney March 2021

Introduction

The City of Sydney's parks and open spaces are amongst the community's most highly valued assets, providing for the diverse recreational needs of our communities. Our park and open space network encompass approximately 212ha throughout the local government area, providing both active and passive places for the community's use and enjoyment.

There are over 400 parks and open spaces of various sizes, from pocket parks to extensive regional parklands, as well as civic spaces. They are broadly categorised, as follows:

Civic spaces are formal public spaces, usually in an urban setting. Civic spaces include squares, plazas and malls, or spaces associated with the forecourt of a building. These spaces are usually hard surfaced, but may accommodate passive recreation, depending on their size.

Iconic parks are parks that are of cultural and historical significance, or of a significant size or prominent location. These parks have high visitation rates from surrounding suburbs, the whole of the City of Sydney or broader than the City, including tourists.

Neighbourhood parks are larger parks within villages and suburbs that have high visitation rates and have greater levels of amenity and infrastructure. These parks usually incorporate areas of turf, trees and garden beds. Depending on their size, these parks can support a variety of functions, including unstructured recreation and organised sport. Neighbourhood parks may also include facilities such as sports fields, with playgrounds and toilets.

Pocket parks are smaller parks and reserves, of less than 2,000m2 in area, some of which may be built on street closures. These parks provide informal recreational areas, serving surrounding residents, and usually only accommodate a single function, such as usage as a playground. Some limited facilities may be provided.

Sports fields are areas of landscaped turf and synthetic surfaces purposed for club and professional sport, both games and training.

This document lists the individual parks, sports fields and open spaces within the City of Sydney local government area.

Civic Spaces

List of Civic spaces in the City of Sydney local government area

Civic Spaces are formal public spaces, usually in an urban setting. Civic spaces include squares, plazas and malls, or spaces associated with the forecourt of a building. These spaces are usually hard surfaced, but may accommodate passive recreation, depending on their size. Civic spaces in the City of Sydney local government area are listed below:

Civic space name	Address	Suburb
Jubilee Fountain Plaza	Glebe Point Road, corner of Parramatta Road	Camperdown
Chard Stairs streetscape	Forbes Street, between St Peters Lane and William Street	Darlinghurst
International Square	William Street / Kings Cross Tunnel	Darlinghurst
Oxford Square	Oxford Square, Burton Street and Riley Street	Darlinghurst
Taylor Square	corner of Oxford Street and Bourke Street	Darlinghurst
Wilson Street open space	between Ivy Street and Ivy Lane	Darlington
Erskineville Square	Erskineville Road, between Charles Street and Burren Street	Erskineville
Dixon Street streetscape 1	Dixon Street, between Little Hay Street and Goulburn Street	Haymarket
Dixon Street streetscape 2	Dixon Street, between Little Hay Street and Goulburn Street	Haymarket
Railway Square	1 Eddy Avenue, east of intersection between Pitt Street, George Street, Quay Street and Lee Street	Haymarket
Agar Steps	between Kent Street and Observatory Hill, adjacent to 96-108 Kent Street	Millers Point
Georgina Street civic space	Georgina Street at Fitzroy Lane	Newtown
Josephson Street streetscape	corner of Flinders Street	Paddington
Llankelly Place civic space	Llankelly Place, between Darlinghurst Road and Springfield Mall	Potts Point
Orwell Street civic space	17A Orwell Street	Potts Point
Springfield Gardens	Springfield Avenue	Potts Point

Civic space name	Address	Suburb
Ward Avenue civic space	corner of Ward Avenue and Roslyn Street	Potts Point
Miller Street civic space	Miller Street Plaza, 55A Miller Street	Pyrmont
Pyrmont Street civic space	corner of Pyrmont Bridge Road	Pyrmont
Scott Street Plaza	52A Harris Street	Pyrmont
High Holborn Street streetscape	corner of Cleveland Street	Surry Hills
Cathedral Square	College Street	Sydney
Chifley Square	Hunter Street, between Elizabeth Street and Phillip Street	Sydney
Customs House Square	31A Alfred Street, between Young Street and Loftus Street	Sydney
Gateway Building Reserve	Alfred Street, between Loftus Street and Pitt Street	Sydney
Herald Square	Alfred Street, between Pitt Street and George Street	Sydney
Regimental Square	Wynyard Street, corner of George Street	Sydney
Richard Johnson Square	Bligh Street, corner of Hunter Street	Sydney
Scout Place	Alfred Street, between Phillip Street and Young Street	Sydney
Sydney Square	George Street, between Town Hall and St Andrews Cathedral	Sydney
Sydney Place civic space	between Dowling Street and McElhone Street	Woolloomooloo
Tom Uren Place	90-94 Bourke Street	Woolloomooloo

Iconic parks

List of iconic parks in the City of Sydney local government area

Iconic parks are parks that are of cultural and historical significance, or of a significant size or prominent location. These parks have high visitation rates from surrounding suburbs, the whole of the City of Sydney or broader than the City, including tourists. Iconic parks in the City of Sydney local government area are listed below:

Iconic park name	Address	Suburb
Sydney Park	Sydney Park Road	Alexandria
Bicentennial Park No. 2	Federal Road	Annandale
Federal Park No. 1	363 Nelson Street	Annandale
Federal Park No. 2	363 Nelson Street	Annandale
Victoria Park	1001 City Road	Camperdown
Arthur McElhone Reserve	1A Billyard Avenue	Elizabeth Bay
Harold Park	91A Ross Street	Forest Lodge
Bicentennial Park No. 1	Federal Road	Glebe
Dr H J Foley Rest Park	140 Glebe Point Road, corner of Bridge Road	Glebe
Jubilee Park	2 Federal Road	Glebe
Wentworth Park	9 Wentworth Park Road	Glebe
Belmore Park	(west of Railway), 191 Hay Street	Haymarket
Observatory Hill Park	1001 Upper Fort Street	Millers Point
Pirrama Park	20-24 Pirrama Road	Pyrmont
Redfern Park	51 Redfern Street	Redfern
Rushcutters Bay Park	6 Waratah Street	Rushcutters Bay
Prince Alfred Park	1003 Chalmers Street	Surry Hills
Hyde Park North	110 Elizabeth Street	Sydney
Hyde Park South	120 Elizabeth Street	Sydney
Macquarie Place Park	36 Bridge Street	Sydney
Wynyard Park	1001 York Street	Sydney
Cook & Phillip Park	1B Cathedral Street	Woolloomooloo

Neighbourhood parks

List of neighbourhood parks in the City of Sydney local government area

Neighbourhood parks are larger parks within villages and suburbs that have high visitation rates and have greater levels of amenity and infrastructure. These parks usually incorporate areas of turf, trees and garden beds. Depending on their size, these parks can support a variety of functions, including unstructured recreation and organised sport. Neighbourhood parks may also include facilities such as sports fields, with playgrounds and toilets. Neighbourhood parks in the City of Sydney local government area are listed below:

Neighbourhood park name	Address	Suburb
Alexandria Park	10 Buckland Street	Alexandria
Perry Park	1B Maddox Street, corner of Bourke Road	Alexandria
Beaconsfield Park	54 Queen Street	Beaconsfield
Chippendale Green	48 O'Connor Street	Chippendale
Peace Park	70-80 Myrtle Street, between Pine Street and Buckland Street	Chippendale
Green Park	301 Victoria Street, corner of Burton Street and Darlinghurst Road	Darlinghurst
Charles Kernan Reserve	296-304 Abercrombie Street	Darlington
Beare Park	13 Esplanade Road	Elizabeth Bay
Fitzroy Gardens	64-68 Macleay Street	Elizabeth Bay
Harry Noble Reserve	1A Elliott Avenue, corner of Swanson Street	Erskineville
Wood Street Playground	22 Wood Street	Forest Lodge
Blackwattle Bay Park	55 Leichhardt Street	Glebe
Glebe Foreshore Walk East	between Cook Street and Ferry Road	Glebe
Glebe Foreshore Walk East	1 Taylor St Glebe, between Ferry Road and Bridge Road	Glebe
Glebe Foreshore Walk West	Foreshore walk, between Glebe Point Road and Leichhardt Street	Glebe
Pope Paul VI Reserve	505A Glebe Point Road, corner of Federal Road	Glebe
Hollis Park	168-184 Wilson Street	Newtown

Neighbourhood park name	Address	Suburb
Embarkation Park	82 Cowper Wharf Road, entrance to park off Victoria Street	Potts Point
Giba Park	2A Point Street	Pyrmont
James Watkinson Reserve	1A Mill Street	Pyrmont
Garraway Park	101C Dalmeny Avenue	Rosebery
Kimberley Grove Reserve	81 Dalmeny Avenue, corner of Kimberley Grove	Rosebery
Turruwul Park	115 Rothschild Avenue	Rosebery
Eddie Ward Park	45 Marlborough Street, corner of Devonshire Street	Surry Hills
Harmony Park	147 Goulburn Street, corner of Brisbane Street	Surry Hills
Shannon Reserve	450 Crown Street	Surry Hills
Lang Park	1 Lang Street, corner of York Street	Sydney
Crown Park	22A Crystal Street	Waterloo
Crystal Park	7A Crystal Street	Waterloo
The Rope Walk	10 Archibald Avenue	Waterloo
Waterloo Park	1B Elizabeth Street	Waterloo
Waterloo Park / Mount Carmel	2B Elizabeth Street	Waterloo
Wulaba Park	30 Amelia Street	Waterloo
906 Bourke Street	906 Bourke Street	Zetland
Gunyama Park	17 Zetland Avenue	Zetland
Joynton Park	21 Gadigal Avenue	Zetland
Mary O'Brien Reserve	13A Joynton Avenue	Zetland
Matron Ruby Grant Park	3 Joynton Avenue	Zetland
Nuffield Park	3 Hutchinson Walk	Zetland
Tote Park	7 Grandstand Parade	Zetland

Pocket parks

List of pocket parks in the City of Sydney local government area

Pocket parks are smaller parks and reserves, of less than 2,000m2 in area, some of which may be built on street closures. These parks provide informal recreational areas, serving surrounding residents, and usually only accommodate a single function, such as usage as a playground. Some limited facilities may be provided. Pocket parks in the City of Sydney local government area are listed below:

Pocket park name	Address	Suburb
Belmont Street Reserve	between Maddox Street and Harley Street	Alexandria
Belmont Street streetscape	outside 336 Belmont Street	Alexandria
Bowden Playground	103A Lawrence Street, corner of Harley Street	Alexandria
Daniel Dawson Playground	2-18 Wyndham Street	Alexandria
Dibbs Street Reserve	15-25 Dibbs Street	Alexandria
Green Square	intersection of Bourke Road, O'Riordan Street and Wyndham Street	Alexandria
Jack Shuttleworth Reserve	51 Mitchell Road, corner of Renwick Street	Alexandria
Lawrence Street Closure	outside 274 Lawrence Street	Alexandria
Les White Reserve	170-172 Mitchell Road	Alexandria
Mitchell Road Reserve	40-42 Mitchell Street, corner of Buckland Lane	Alexandria
Renwick Street Playground	42-46 Renwick Street, near corner of Jennings Street	Alexandria
Sheas Creek Shared Path	42A-44 Maddox Street	Alexandria
Munn Reserve	Munn Street, corner of Argyle Place and High Street	Barangaroo
Janet Beirne Reserve	235 Victoria Street	Beaconsfield
McConville Reserve	22A O'Riordan Street	Beaconsfield
City Road Reserve	City Road, corner of Cleveland Street	Camperdown
Larkin Street Park	2-10 Larkin Street	Camperdown

Pocket park name	Address	Suburb
Lyons Rd Reserve	106 Parramatta Road, corner of Lyons Road	Camperdown
The Western Block	19-25 Lyons Road	Camperdown
Whelan Reserve	4010 Centennial Square	Centennial Park
Balfour Street Park	between Wellington Street and O'Connor Street	Chippendale
Daniels Street Reserve	12 Daniels Street	Chippendale
Paints Lane Garden Reserve	corner of Paints Lane and Moorgate Lane	Chippendale
Regent Street Corner streetscape	Regent Street, corner of Cleveland Street	Chippendale
Smithers Street Pocket Park	Smithers Street, corner of Levey Street	Chippendale
Strickland Park	59-61 Balfour Street	Chippendale
Albert Sloss Reserve	225-245 Palmer Street	Darlinghurst
Arthur Reserve	4 Oswald Lane, corner of Craigend Street	Darlinghurst
Barcom Avenue Park	240-274 Barcom Avenue	Darlinghurst
Chisholm Street Reserve	2-6 Hannam Street, corner of Chisholm Street	Darlinghurst
Frances Newton Reserve	222 Palmer Street	Darlinghurst
Gilligan's Island	1096 Bourke Street (Taylor Square)	Darlinghurst
Kings Lane Reserve	Kings Lane, between Thompson Street and Bourke Street	Darlinghurst
Lacrozia Playground	218-228 Barcom Avenue	Darlinghurst
Nimrod Street rest area	14 Nimrod Street, corner of Caldwell Street	Darlinghurst
O'Brien Lane Reserve	237-241 Bourke Street	Darlinghurst
Ronald Shores Reserve	corner of Ward Avenue and Kings Cross Road	Darlinghurst
Rosebank Park	3B Farrell Avenue	Darlinghurst

Pocket park name	Address	Suburb
Surrey Street Playground	69A Surrey Street	Darlinghurst
Three Saints Square	corner Barcom Avenue and Oxford Street	Darlinghurst
Womerah Gardens	25a Womerah Avenue	Darlinghurst
Yurong Street Reserve	corner of Stanley Street	Darlinghurst
Shepherd Street Reserve	corner of Boundary Street	Darlington
Vine Street Playground	1 Thomas Street	Darlington
Vine Street Reserve	39 Vine Street	Darlington
Parbury Lane Park	Lower Fort Street	Dawes Point
Pottinger Park East	3-5 Pottinger Street	Dawes Point
Pottinger Park West	The Paddock, 36-38 Pottinger Street	Dawes Point
Trinity Avenue Playground	24 Trinity Avenue	Dawes Point
John Armstrong Reserve	23A Greenknowe Avenue	Elizabeth Bay
Lawrence Hargrave Reserve	9 Elizabeth Bay Road	Elizabeth Bay
Macleay Reserve	1080 Elizabeth Bay Road	Elizabeth Bay
Rotary Park	1 Ithaca Road	Elizabeth Bay
Ada Villa Terrace	59 Erskineville Road	Erskineville
Albert Street Reserve	1 Albert Street, corner of Baldwin Street	Erskineville
Amy Street Reserve	3-5 Amy Street	Erskineville
Bamal Way	between Coulson Street and Sydney Park Road	Erskineville
Binning Street Reserve	corner of Swanson Street	Erskineville
Burren Street Playground	86-90 Burren Street	Erskineville
Coulson Street Reserve	Coulson Street, corner of Flora Street (opposite Devine Street)	Erskineville
Devine Street Reserve	51 Devine Street, corner of Flora Street and Bray Street	Erskineville

Pocket park name	Address	Suburb
Ellen Lawman rest area	116-126 Erskineville Road, between John Street and Charles Street	Erskineville
Erskineville Park and Oval surrounds	147A Mitchell Road, corner of Mitchell Road and Copeland Street	Erskineville
Ethel Street Playground	1B Ethel Street, corner of Clara Street	Erskineville
Flora and Knight Reserve	41-47 Knight Street, corner of Flora Street	Erskineville
George Street Reserve	194 George Street	Erskineville
Green Ban Park	1-5 Ada Villas Terrace, corner of Albert Street and Erskineville Road	Erskineville
Green Bans Park	40-48 Erskineville Road	Erskineville
John Street rest area	John Street, corner of Albert Street	Erskineville
Kirsova No. 1 Playground	67 McDonald Street	Erskineville
Kirsova No. 2 Playground	136-140 George Street	Erskineville
Maureen Oliver Reserve	2-4 John Street, corner of Erskineville Road	Erskineville
Pinkstone Playground	16 Septimus Street, corner of Baldwin Street	Erskineville
Bridge Street rest area	Bridge Street, corner of Swanson Street	Erskineville
Rochford Street Closure	between Munni Street and Victoria Street	Erskineville
Rochford Street Playground	109-113 Rochford Street	Erskineville
Solander Park	38 Park Street	Erskineville
Swanson Street Reserve	corner of Swanson Street and Railway Parade	Erskineville
Sydney Street Reserve	Sydney Street, at Swanson Street	Erskineville

Pocket park name	Address	Suburb
Albert Street Pocket Park	corner of Albert Street and Burren Street	Eveleigh
Alexander Street Reserve	41 Henderson Road Eveleigh	Eveleigh
South Sydney Rotary Park No. 1	53 Henderson Road	Eveleigh
South Sydney Rotary Park No. 2	53 Henderson Road	Eveleigh
South Sydney Rotary Park No. 3	53 Henderson Road	Eveleigh
Alfred Road Reserve	71 Alfred Road	Forest Lodge
Arcadia Park	93-137 Ross Street	Forest Lodge
Arundel Street Reserve	181 Arundel Street	Forest Lodge
AV Henry Reserve	The Crescent	Forest Lodge
Canal (Water Board) Reserve	9A Minogue Crescent, between Wigram Road and AV Henry Reserve	Forest Lodge
Creek Street Reserve	22 Wood Street, between Wigram Road and Hereford Street	Forest Lodge
Cullen Close Closure	between Ross Street and The Crescent	Forest Lodge
Grattan Close Park	corner of Minogue Crescent	Forest Lodge
JV McMahon Reserve	11 Minogue Crescent	Forest Lodge
Lewis Hoad Reserve	16A Minogue Crescent, between Wigram Rd and the PCYC	Forest Lodge
May Pitt Playground	205-209 St Johns Road	Forest Lodge
Minogue Crescent Reserve	8A Minogue Crescent, between the PCYC and 6-10 Minogue Crescent	Forest Lodge
Orphan School Creek, Caldwell Park (Orphan School Creek)	22 Wood Street	Forest Lodge
PCYC	16 Minogue Crescent	Forest Lodge
Ross Street Playground	22 Minogue Crescent, corner of Charles Street	Forest Lodge
Ross Street Reserve	118C Hereford Street	Forest Lodge

Fees and Charges Appendix 2 – 12

Pocket park name	Address	Suburb
Seamer Street Reserve	74 Catherine Street, corner of Seamer Street	Forest Lodge
Toxteth Park	93-137 Ross Street	Forest Lodge
Wigram Road Reserve	150A Wigram Road	Forest Lodge
Wood Street Lands	4-6 Wood Street	Forest Lodge
Alice Lee Reserve	25 Burton Street	Glebe
Arthur (Paddy) Gray Reserve	55A Hereford Street	Glebe
Blackwattle Playground	47 Leichhardt Street	Glebe
Bridge Road Pocket Park	corner of Colbourne Avenue	Glebe
Cardigan Street Park	17 Cardigan Street, between Darghan Street, Darling Lane, and Darling Street	Glebe
Darghan Street Steps	Darghan Street, corner of Railway Street	Glebe
Ernest Pederson Reserve	24A Ferry Road	Glebe
Glebe Library	186-194 Glebe Point Road, corner of Wigram Road	Glebe
Glebe Street Playground	106 Mitchell Street, corner of Glebe Street	Glebe
Glebe Town Hall Grounds	160 St Johns Road	Glebe
Hegarty Street Steps	Hegarty Street, between John Street and John Lane	Glebe
Jean Cawley Reserve	4 Rosebank Street	Glebe
John Street Reserve	3 John Street, corner of St James Avenue	Glebe
Kirsova Playground No. 3	1C Wigram Lane	Glebe
Lyndhurst Street Reserve	between Bridge Road and Broughton Street	Glebe
Lyndhurst Street Steps	Lyndhurst Street, between Bellevue Street and Bellevue Lane	Glebe
Millard Reserve	38 Wentworth Park Road, corner of St Johns Road Fees and Charges	Glebe

Fees and Charges Appendix 2 – 13

Pocket park name	Address	Suburb
Minogue Reserve	2-6 Franklyn Street	Glebe
Mitchell Street Park	between Westmoreland Street and Mount Vernon Lane	Glebe
MJ (Paddy) Doherty Reserve	22 Mitchell Street, corner of Wentworth Street	Glebe
Palmerston Avenue Steps	Palmerston Avenue, between Lombard Street and Bayview Street	Glebe
Quarry Street streetscape and steps	Quarry Street and Quarry Lane, between Taylor Street and Avon Street	Glebe
Robyn Kemmis Reserve	20-40 Franklyn Street	Glebe
Sarah Pennington Reserve	Bayview Street	Glebe
St Helens Community Centre	184 Glebe Point Road	Glebe
St James Park	3 Woolley Street	Glebe
Stewart Street Glebe Reserve	Leichhardt Street, corner of Stewart Street	Glebe
Thomas Portley Reserve	64-66 Bellevue Street	Glebe
Tram Stop Reserve	corner of Victoria Road and Maxwell Road	Glebe
West End Community Park	5A Elger Street Glebe	Glebe
William Carlton Gardens	24A Ferry Road	Glebe
York Street Reserve	York Street	Glebe
Argyle Place Park	304 Argyle Place	Millers Point
Clyne Reserve	2 Merriman Street	Millers Point
High Street Gardens	1-1A High Street	Millers Point
Nita McCrae Park	17 Argyle Street	Millers Point
Watson Road Reserve	3 Watson Road	Millers Point
Brown Street Reserve	128 Carillion Avenue	Newtown
Burren Street Reserve	108 Burren Street, corner of Copeland Street	Newtown

Pocket park name	Address	Suburb
Ernest Wright Playground	24 Hordern Street	Newtown
Forbes Street Reserve No. 3	corner of Forbes Street and Darlington Road	Newtown
Goddard Reserve and Goddard Playground	39-43 O'Connell Street	Newtown
Gowrie Street Reserve	119 Gowrie Street	Newtown
Jack Haynes rest area	138 Wilson Street, corner of Brocks Lane	Newtown
Lillian Fowler Reserve	27 Angel Street	Newtown
Michael Kelly rest area	1A Brocks Lane	Newtown
MJ Hayes Playground	3 Egan Street	Newtown
Mollie Swift Reserve	14 Erskineville Road	Newtown
Mrs Isabella Hill rest area	2-18 Harold Street	Newtown
O'Connell Street Park	25-27 O'Connell Street	Newtown
Union Street Playground	135-137 Union Street	Newtown
Wilson Street Reserve No. 1	52-58 Wilson Street	Newtown
Wilson Street Reserve No. 2	238 Wilson Street	Newtown
WJ Thurbon Reserve	5030 Brown Lane	Newtown
Albion Avenue streetscape	corner of South Dowling Street	Paddington
Barracks Reserve	75A-75B Oxford Street	Paddington
Ethel Turner Park	4 Oatley Road	Paddington
Little Dowling Street Reserve	3 Little Dowling Street	Paddington
Paddington Reservoir Gardens	251-255 Oxford Street	Paddington
Regent Street Reserve	2A Regent Street, corner of Oxford Street	Paddington
Rose Terrace	262A South Dowling Street	Paddington
Stewart Place Reserve	83B Stewart Street	Paddington
Stewart Street pocket park	between Regent Street and Bent Street	Paddington

Pocket park name	Address	Suburb
Stewart Street Reserve	between Regent Lane and Bent Street	Paddington
Strong Memorial Reserve	Oxford Street, corner of Elizabeth Street	Paddington
Orwell Street Reserve	17 Orwell Street	Potts Point
St Neot Reserve	24 St Neot Avenue, corner of Macleay Street	Potts Point
Ada Place streetscape	Ada Place, between Allen Street and Fig Street	Pyrmont
Elizabeth Healy Reserve	53 Pyrmont Bridge Road	Pyrmont
Gipps Street streetscape	Gipps Street, corner of Harris Street	Pyrmont
Herbert Street clifftop walk	25A Herbert Street	Pyrmont
John Street Square	25A Harvey Street	Pyrmont
Jones and John Street Reserve	33A John Street, opposite Jones Street	Pyrmont
Jones Street Pocket Park	130 Jones Street	Pyrmont
Maybanke Park	87-97 Harris Street	Pyrmont
St Bartholomew's Park also known as McCredie Reserve	52A Harris Street, adjacent to Bowman Street	Pyrmont
Paradise Reserve	5 Bulwara Road	Pyrmont
Pyrmont Bridge Road Pocket Park	corner of Pyrmont Bridge Road and Harris Street	Pyrmont
Saunders Street open space and cliff face	12 Quarry Master Drive	Pyrmont
Saunders Street ramp area	11B Jones Street	Pyrmont
Scott Street Plaza bank area	54 Harris Street	Pyrmont
Baptist Street Reserve	151A Baptist Street Pyrmont	Redfern
Chelsea Street Playground	39-43 Chelsea Street	Redfern
Douglas Street Peoples Park	36-38 Douglas Street	Redfern

Pocket park name	Address	Suburb
Edmund Resch Reserve	791 South Dowling Street, between South Dowling Street and Bourke Street	Redfern
Elizabeth McCrea Playground	39-45 Kepos Street, corner of Zamia Street	Redfern
Gibbons Street Reserve	1B and 1C Gibbons Street	Redfern
Great Buckingham Street Reserve	Great Buckingham Street, near James Street	Redfern
Hansom Cab Place	1A Young Lane	Redfern
Hugo and Vine Reserve	2-40 Hugo Street	Redfern
Jack Floyd Reserve	corner of Regent Street and Redfern Street	Redfern
Jack O'Brien Reserve	87 Kepos Street	Redfern
James Street Community Garden	1 Young Lane	Redfern
James Street Reserve	between Marriott Street and Young Lane	Redfern
Kettle Street Reserve	corner Elizabeth Street	Redfern
Little Cleveland Street Reserve	36 Little Cleveland Street	Redfern
Little Eveleigh Street Reserve	148 Little Eveleigh Street	Redfern
Marriott Street Reserve	Marriott Street, between Boronia Street and Cooper Street	Redfern
Morehead Street Closure	between Redfern Street and Kettle Street	Redfern
Reconciliation Park	13-15 George Street, corner of James Street	Redfern
Redfern Community Centre	12-36 Caroline Street, corner of Hugo Street	Redfern
Stirling Street Park	4 Stirling Street, corner of William Street	Redfern
Telopea Street Closure	corner of Bourke Street	Redfern
Thurlow Street Closure	corner of South Dowling Street	Redfern
Turner Street Reserve	17 Turner Street	Redfern

Fees and Charges Appendix 2 – 17

Pocket park name	Address	Suburb
Yellomundee Park	1B Caroline Street	Redfern
Young Street Closure	corner of Cooper Street	Redfern
Allsorts Park	9A Rosebery Avenue	Rosebery
Bannerman Crescent Reserve	53A Bannerman Crescent	Rosebery
Crete Reserve	1A Rosebery Avenue	Rosebery
El Alamein Reserve	corner of Harcourt Parade and Dalmeny Avenue	Rosebery
Honeykiss Park	3A Rosebery Avenue, Rosebery	Rosebery
Southern Cross Drive Reserve	6050 Southern Cross Drive	Rosebery
Sweetacres Park	26 Rothschild Avenue	Rosebery
Tarakan Reserve	corner of Primrose Avenue and Harcourt Parade	Rosebery
Waratah Street Reserve	6 Waratah Street	Rushcutters Bay
Waratah Street Reserve Playground	6 Waratah Street	Rushcutters Bay
Adelaide Street Reserve	48-50 Adelaide Street	Surry Hills
Arthur Street Closure	corner of South Dowling Street	Surry Hills
Arthur Street Garden	between Collins Lane and Alexander Street	Surry Hills
Arthur Street Reserve	80-84 Arthur Street, corner of Phelps Lane	Surry Hills
Bedford Street Closure	between Buckingham Street and Chalmers Lane	Surry Hills
Campbell Street Garden Bed	110 Campbell Street, corner of Hunt Street	Surry Hills
Cooper Street Reserve	119 -123 Cooper Street	Surry Hills
Devonshire Street Reserve	Devonshire Street, corner of Elizabeth Street	Surry Hills
Edgely Street Reserve	Edgely Street (beside Nickson Street), corner of Devonshire Street	Surry Hills
Fanny Place Playground	446 Bourke Street	Surry Hills

Fees and Charges Appendix 2 – 18

Pocket park name	Address	Suburb
Foveaux Street Reserve	148A Foveaux Street	Surry Hills
Fred Miller Reserve	456-458 Bourke Street	Surry Hills
Frog Hollow Reserve	303-307 Riley Street	Surry Hills
James Hilder Reserve	121-131 Campbell Street	Surry Hills
Parkham Street Reserve	corner of Parkham Street and South Dowling Street	Surry Hills
Reservoir Street Reserve	108 Reservoir Street, corner of Smith Street	Surry Hills
Riley Street Closure	corner of Cleveland Street	Surry Hills
Tudor Street Reserve	at Crown Street	Surry Hills
Wimbo Reserve	560-576 Bourke Street	Surry Hills
Jessie Street Gardens	1-29 Loftus Street	Sydney
Western Distributor Gardens	172 Kent Street	Sydney
King George V Memorial Park	7 Cumberland Street	The Rocks
Ada Place Park	17-21 Ada Place	Ultimo
Fig Lane Park	320-334 Jones Street, corner of Fig Street	Ultimo
Jones Street Terraces	370-374 Jones Street	Ultimo
Macarthur Street rest area	Macarthur Street, corner of Bulwara Road	Ultimo
Mary Ann Street Park	54-66 Mary Ann Street, corner of Bulwara Road	Ultimo
McKee Street Reserve	17-33 McKee Street	Ultimo
Mountain Street Reserve	Mountain Street, at Macarthur Street	Ultimo
Quarry Green	Bulwara Rd, intersection with Quarry Street	Ultimo
Wattle and Broadway rest area	123 Broadway	Ultimo
Corning Park	10 Broome Street	Waterloo
Douglas Street Playground	70-74 Douglas Street	Waterloo

Pocket park name	Address	Suburb
Dyuralya Square	7-19 Amelia Street	Waterloo
Gadigal Avenue Park	2A Gadigal Avenue, between Lachlan Street and Potter Street	Waterloo
James Cahill Kindergarten Reserve	corner Raglan Street and Elizabeth Street Waterloo	Waterloo
James Henry Deacon Reserve	126 Morehead Street	Waterloo
Kensington Street Reserve	2A Kensington Street between Kellick Street and McEvoy Street	Waterloo
McEvoy Street Pocket Park	McEvoy Street, between Botany Road and Cope Street	Waterloo
Short Street Pocket Park	between Hawksley Street and Bourke Street	Waterloo
The Bakery	2 Cains Place	Waterloo
Tobruk Reserve	3B Elizabeth Street	Waterloo
Vescey Reserve	5 Surrey Lane	Waterloo
Watchful Harry Square	847A South Dowling Street	Waterloo
Bourke Street Park	109-115 Bourke Street, corner of Junction Street	Woolloomooloo
Crown Street Reserve	Crown Street, corner of Robinson Street	Woolloomooloo
Daffodil Park	63 McElhone Street	Woolloomooloo
Forbes Street Reserve 2	Forbes Street, between Cathedral Street and Nicholson Street	Woolloomooloo
Viaduct Area No. 1	Sir John Young Crescent, to Palmer Street	Woolloomooloo
Viaduct Area No. 2	103-107 Bourke Street	Woolloomooloo
Viaduct Area No. 4 Wash Away	136-148 Forbes Street	Woolloomooloo
Walla Mulla Reserve	161-171 Cathedral Street	Woolloomooloo
Woolloomooloo Playground	5030 Dowling Street	Woolloomooloo
Biyanbing Park	8B Victoria Park Parade	Zetland

Pocket park name	Address	Suburb
Burning Park	6A Victoria Park Parade	Zetland
Elizabeth Street Reserve	970 Elizabeth Street, corner of Joynton Avenue	Zetland
Green Square Library and Plaza Park	355 Botany Road	Zetland
Joynton Avenue No. 1	102A Joynton Avenue, between Morris Grove and Gadigal Avenue	Zetland
Joynton Avenue No. 2	104A-106A Joynton Avenue, between Gadigal Avenue and Morris Grove	Zetland
North South Setback No. 1	25A Gadigal Avenue	Zetland
Public Reserve	14A Defries Avenue	Zetland
The Green	3 Merton Street	Zetland
Tilford Street Reserve	1 Tilford Street	Zetland
Woolwash Park	108 Joynton Avenue	Zetland

Sporting Fields

List of level A sporting fields in the City of Sydney local government area

Sports fields are areas of landscaped turf and synthetic surfaces purposed for club and professional sport, both games and training.

Level A sporting fields are provided by Council to facilitate the playing of professional grade sport, and have facilities maintained at that level. A sporting fields in the City of Sydney local government area are listed below:

Sport field name	Address	Suburb
Alan Davidson	Sydney Park Road	Alexandria
Erskineville Oval	corner of Mitchell Road and Copeland Street	Erskineville
Jubilee Oval	2 Northcote Road	Glebe
Redfern Oval	51 Redfern Street	Redfern
Reg Bartley Oval	6 Waratah Street	Rushcutters Bay

List of level B sporting fields in the City of Sydney local government area

Level B sporting fields are provided by the City to facilitate the playing of community sport, and have facilities maintained at an appropriate level. These fields may also be utilised by professional grade sport. B sporting fields in the City of Sydney local government area are listed below:

Sport field name	Address	Suburb
Alexandria Park Oval	10 Buckland Street	Alexandria
Perry Park Sportsfield	1B Maddox Street	Alexandria
Federal Park Sportsfield	363 Nelson Street	Annandale
Wentworth Park Field No. 1	9 Wentworth Park Road	Glebe
Wentworth Park Field No. 2	9 Wentworth Park Road	Glebe
Wentworth Park Field No. 3	9 Wentworth Park Road	Glebe
Wentworth Park Field No. 4	9 Wentworth Park Road	Glebe
Turruwul Park Sportsfield	115 Rothschild Avenue	Rosebery
Waterloo Oval Sportsfield	1B Elizabeth Street	Waterloo

List of synthetic sporting fields in the City of Sydney local government area


The City provides a number of synthetic sporting fields. These all-weather fields help increase the capacity of our sports fields to meet the growing needs of our communities. Synthetic sporting fields in the City of Sydney local government area are listed below:

Sport field name	Address	Suburb
Alexandria Park Synthetic Field	Park Road	Alexandria
Gunyama Park Synthetic Field	17 Zetland Avenue	Zetland



Figure 1. Gunyama Park, Zetland synthetic playing field – Photo by Chris Southwood/City of Sydney





City Leisure Services

Fees and Charges 2022/23 Appendix 3

The City of Sydney acknowledges the Gadigal of the Eora Nation as the Traditional Custodians of our local area.



Contents

City of Sydney Aquatic and Leisure Centres	2
Overview Customers Access Memberships 360 Go (Multi Visit Passes 20 Visits) 360 Family Package 360 Swim Only Membership 360 Pro Health and Fitness Memberships 360 Active Health and Fitness Memberships Programs Hydrotherapy (Aquatic Therapy) Classes Swimming and Water Safety – Learn to Swim Exercise Physiology Services Facilities	2 3 5 5 5 5 6 6 7 7 8
City of Sydney Community Tennis Courts Customers City Access Card Holders	9 9 10
Perry Park Recreation Centre Customers Access City Access Card Holders Programs Services	11 11 11 11 12 12
City of Sydney Synthetic Sporting Fields Gunyama Park Aquatic and Recreation Centre, Zetland Getiela (Alexandria Park) Customers Programs Services	13 13 13 14 14 14
Cover Image: Prince Alfred Park pool, Surry Hills - Photo by Josef Nalevansky, City of	of Sydney

City of Sydney Aquatic and Leisure Centres

Overview

The City of Sydney manages 6 aquatic and leisure centres across its local government area, providing for the diverse health and fitness needs of our communities, and contributing to their quality of life.

The City of Sydney's 6 aquatic and leisure centres are:

Centres	Type of Facility	Suburb
Andrew (Boy) Charlton Pool	Outdoor	Sydney
Cook + Phillip Park Aquatic and Fitness Centre	Indoor	Sydney
Ian Thorpe Aquatic Centre	Indoor	Ultimo
Prince Alfred Park Pool	Outdoor	Surry Hills
Victoria Park Pool	Outdoor	Camperdown
Gunyama Park Aquatic and Recreation Centre	Indoor and outdoor	Zetland

Customers

Adult: any person over the age of 16 years who does not qualify for any concession categories outlined below.

Child: 3 – 16 years. (applies to swimming only).

Children under 3 years: free entry.

Companion card NSW holders: free entry.

Concession: children under 16, full time students, holders of Commonwealth health care cards, pensioner concession cards, seniors health cards, ImmiCards, Ex-carer allowance (child) health care cards, foster child health care cards, low income health care cards, NSW half-fare entitlement card for job seekers, Department of Veterans Affairs concession cards, or people with proof of receipt of centrelink payments. It does not include seniors card.

Spectator all ages: a person who is accompanying / watching a child who is participating in a structured program such as learn to swim, school carnival and parties. This includes siblings who may be required to accompany the adult but are not participating in the program and/or have no intention of using the facilities (ie: entering the water).

The City of Sydney implements supervision requirements which are consistent with the Royal Life Saving Society of Australia Guidelines for Safe Pool Operations and the 'Keep Watch' safety campaign.

- Supervisory adult: An adult accompanying a child under ten years of age for casual / recreational swimming. The supervisory adult must pay the adult fee.
- A child (5 9 years of age) must be accompanied by an adult (over 16 years of age) ready to enter the water. Therefore, the adult and child fees apply.
- A toddler (0 4 years) must be supervised by an adult (aged 16 years and over of age) who is always expected to accompany the toddler in the water and be within arm's reach. Therefore, the adult fee applies (the toddler enters free of charge).
- An adult accompanying a child over 10 years of age is required to pay the adult fee as their attendance is optional from a safety and supervision perspective.

Access

Casual Entry

Casual Pool Entry: entry includes use of the swimming pools, change facilities and showers.

Families (Casual Entry): entry for a maximum of 2 adults and 2 children to use the swimming pools, change facilities and showers.

Additional family member: access for an additional family member (beyond 2 adults and 2 children) when purchasing casual entry for a family. Fee is charged at the full casual rate for the category.

Swim / Steam / Sauna: entry includes use of the swimming pools, change facilities, showers, steam and sauna rooms (available at Ian Thorpe Aquatic Centre only).

Casual Health and Fitness Entry: entry includes the use of the swimming pools, change facilities and showers, and the health and fitness facilities.

Sports Hall Casual Entry: includes use of the sports hall, change facilities and showers (available at Cook + Phillip Park Aquatic and Fitness Centre only).

City Leisure Services

City Access Card Holders

City Access Card holders receive subsidised entry to the City's aquatic and fitness centres.

Please contact the City of Sydney for details on eligibility and how to apply (02 9265 9333 or council@cityofsydney.nsw.gov.au).

Aquatic: entry includes the use of the swimming pools, change facilities and showers.

Multi visit pass (10 visit): entry includes the use of the swimming pools, steam and sauna, change facilities and showers. This pass has no expiry.

Hydro class: entry includes use of the centres aquarobics classes along with access to the swimming pools, change facilities and showers.

City of Sydney aquatic club: entry to monthly race night, use of change facilities and showers.

Gym: entry includes use of the fitness centre, swimming pools, change facilities and showers.

Fitness class: entry includes access to group fitness classes, use of change facilities and showers.

Swimming lesson: entry includes one swimming lesson along with access to the swimming pools, change facilities and showers.

Non-Resident City Access Card Holders

Effective 1 July 2022 non City local government area residents will be able to access the benefits of the City Access Card as follows:

Aquatic: entry includes the use of the swimming pools, change facilities and showers.

Gym: entry includes use of the fitness centre, swimming pools, change facilities and showers.

These Access Card benefits will only be available during the quieter off-peak hours in our centres, which is weekdays between 8am and 3pm, and after 7pm, and on weekends after 1pm.

Memberships

There are no refunds for change of mind or circumstances and any remaining value is non-refundable.

Where a closure of a centre, or part of its facilities affects the pass owner's ability to use the facilities, for a period of more than 14 days, the expiration date for any valid pass will be extended by the closure duration.

360 Go (Multi Visit Passes 20 Visits)

This type of membership includes use of swimming pools, change facilities and showers, and the steam and sauna rooms (available at Ian Thorpe Aquatic Centre only).

It is does not include aquatic group exercise classes.

Indoor and outdoor options are available:

- Indoor: swim-only multi-visit pass, with access to all 6 centres
- Outdoor: swim-only multi-visit pass, with access to the 3 standalone outdoor pools

Please refer to the summary table in the Overview section of this appendix for details of which centres are included with each option.

360 Family Package

This package includes 2 adult participants with full access to the health and fitness facilities and swimming pools, and 2 children with access to 48 weeks of swimming lessons each year (but not including swimming squads). Please contact one of the City's aquatic and fitness centres for more details.

It includes adults and children booked into the 48-week Swimming and Water Safety program. One swimming lesson per week and unlimited swimming outside lesson time for each child or adult are included, and free entry for one supervising adult.

360 Swim Only Membership

Pro: entry includes unlimited use all pools for recreational swimming only, change facilities and showers.

Active: entry includes unlimited use of standalone outdoor pools for recreational swimming only, change facilities and showers.

360 Pro Health and Fitness Memberships

This type of membership type provides access to the City's 3 indoor aquatic and leisure centres only. Swim-only and Swim + Health and Fitness options are available. Please contact one of the indoor aquatic and fitness centres for more details.

Standard Package, Flexi Term: No contract. The package includes unlimited access to all 3 indoor aquatic and fitness centres, as well as access to change facilities and showers, and the health and fitness facilities during general operating times. It Includes all dry and aquatic programs

City Leisure Services

and services with the exception of learn to swim, personal training, creche and allied health services such as massage and physiotherapy. Please contact one of the City's aquatic and fitness centres for more details.

12 Plus + Package: A 12-month contract that is a discounted rate to the Flexi Term package. The package includes unlimited access to all 6 City of Sydney aquatic and leisure centres, as well as access to change facilities and showers, and the health and fitness facilities during general operating times. It includes all dry and aquatic programs and services except for learn to swim, personal training, creche and allied health services such as massage and physiotherapy. Please contact one of the City's aquatic and fitness centres for more details.

Teen Gym: This membership applies to 12 – 15-year olds only, to attend the fitness centres and participate in structured teen fitness classes. Please contact one of the City's aquatic and leisure centres for more details. This is not valid as part of the 360 Family Package.

360 Active Health and Fitness Memberships

This type of membership includes access to the City's 3 standalone outdoor aquatic and fitness centres. Swim-only and swim + Health and Fitness options are available. Please contact one of the City's outdoor aquatic and leisure centres for more details.

Standard Package, Flexi Term: No contract. This package includes unlimited access to the 3 outdoor City of Sydney aquatic and fitness centres – Victoria Park Pool, Andrew (Boy) Charlton Pool and Prince Alfred Park Pool, as well as access to change facilities and showers, and the health and fitness facilities at Victoria Park Pool during general operating times. It includes all dry and aquatic programs and services except for learn to swim, personal training, creche and allied health services such as massage and physiotherapy. Please contact one of the City's outdoor aquatic and leisure centres for more details.

12 Plus + Package: A 12-month contract that is a discounted rate to the Flexi Term package. This package includes unlimited access to all 6 City of Sydney aquatic and fitness centres, as well as access to change facilities and showers, and the health and fitness facilities during general operating times. It includes all dry and aquatic programs and services except for learn to swim, personal training, creche and allied health services such as massage and physiotherapy. Please contact one of the City's aquatic and leisure centres for more details.

Programs

Aquatic Programs

Aquarobics classes: entry includes use of the swimming pools, change facilities and showers, and one aquarobics class.

Aquarobics seniors: available under all valid concessions. Entry includes use of the swimming pools, change facilities and showers, and one aquarobics class. This program is available at the indoor aquatic and fitness centres only.

Aquarobic multi (10 visit): entry includes the use of the swimming pools, change facilities and showers and an aquarobics class.

This pass has a 12-month expiry from date of purchase. There are no refunds for change of mind or circumstances and any remaining value is non-refundable. Where a closure of a centre, or part of its facilities affects the pass owner's ability to use the entries, for a period of more than 14 days, the expiration date for any valid pass will be extended by the closure duration.

Hydrotherapy (Aquatic Therapy) Classes

Entry includes use of the swimming pools, change facilities and showers, and an aquarobics class. Available at indoor sites. These classes are available at the indoor aquatic and fitness centres only.

Swimming and Water Safety – Learn to Swim

(Direct debit and Up-front payment options)

This program applies to adults and children booked into the 48-week Swimming and Water Safety program. The program includes one swimming lesson per week and unlimited swimming outside lesson time for each child or adult and includes free entry for one supervising adult.

Private lessons:

- individual: 1 x 30-minute class
- double private: 2 children in 1 x 30-minute class

Exercise Physiology Services

These services are available at the three indoor aquatic and fitness centres

Department of Veterans Affairs

Individual session

This service includes initial and subsequent consultations for sessions of 60 minutes duration to approved DVA clients.

- Group session

This service is provided to two or more participants, up to a maximum of 12 participants.

Refer to: https://www.dva.gov.au/health-and-treatment/veteran-healthcare-cards/veteran-white-card for terms and conditions.

Workcover

A service provided to an injured worker on a one-to-one basis for a maximum one-hour session. Referred by medical practitioner.

National Disability Insurance Scheme (NDIS)

NDIS exercise physiologist – a 1-hour individualised session with NDIS clients to develop programs to improve their physical well-being

NDIS personal training – a 1 hour supervised session to implement programs developed by doctor or exercise physiologist

Private Health – Enhanced Primary Care Program

The Enhanced Primary Care (EPC) Program is a medicare-subsidised service consisting of 5 individual 1-hour sessions under the supervision of an exercise physiologist. Also available to clients with private health cover. (See Medicare – Enhanced Primary Care) – A doctor's referral is required.

City Leisure Services

Private session

One hour exercise physiology session provided to a person who has a chronic condition and complex care needs. May be under a shared care plan or under both a GP Management Plan and Team Care arrangements. Entitled to a maximum of 5 services in a calendar year.

Also available to private clients seeking the services of an exercise physiologist for treatment of existing injuries and not through a care plan.

Medicare – Enhanced Primary Care Program

The Enhanced Primary Care (EPC) Program is a medicare-subsidised service consisting of 5 individual 1 hour sessions under the supervision of an exercise physiologist. A doctor's referral required. This program includes, but is not limited to conditions such as:

- Diabetes
- Cardiovascular disease
- Cancer
- Osteoporosis
- Depression
- Musculoskeletal injuries / pain
- Fibromyalgia
- Decrease function / mobility

Facilities

Creche

Care provided within the centre to a child of the parent / guardian using the aquatic and fitness services. This facility is available at Gunyama Park Aquatic and Recreation Centre only, for children 8 weeks to 5 years old.

Meeting rooms

- Ian Thorpe Aquatic Centre small meeting room, capacity 8, chairs and table, no AV
- Gunyama Park Aquatic and Recreation Centre studio 1, capacity 20, chairs and tables, AV
- Gunyama Park Aquatic and Recreation Centre studio 2 and 3, capacity 60, chairs and tables,
 AV
- Gunyama Park Aquatic and Recreation Centre meeting room 1, capacity 12, chairs and table, AV
- Gunyama Park Aquatic and Recreation Centre meeting room 2, capacity 8, chairs and table,
 AV

City of Sydney Community Tennis Courts

The City of Sydney manages a number of community tennis facilities across the City of Sydney local government area, providing for the recreation needs of our communities, and contributing to their quality of life.

The City of Sydney provides these 6 community tennis facilities, providing access to 18 tennis courts:

Facility Name	Suburb
Alexandria Park Tennis Courts	Alexandria
Beaconsfield Park Tennis Courts	Beaconsfield
Prince Alfred Park Tennis Courts	Surry Hills
Rushcutters Bay Park Tennis Courts	Rushcutters Bay
St James Park Tennis Courts	Glebe
Turruwul Park Tennis Courts	Rosebery

Customers

Adult: any person over the age of 16 years who does not qualify for any concession categories outlined below.

Concession: children under 16, full time students, holders of Commonwealth health care cards, pensioner concession cards, seniors health cards, ImmiCards, Ex-carer allowance (child) health care cards, foster child health care cards, low income health care cards, NSW half-fare entitlement card for job seekers, Department of Veterans Affairs concession cards, or people with proof of receipt of centrelink payments.

City Access Card Holders

Holders receive subsidised entry to the City's aquatic and fitness centres.

Information regarding City Access Cards is available on the City's website:

https://www.cityofsydney.nsw.gov.au/facility-bookings-outdoorevents/apply-for-access-card

Or you can contact the City of Sydney for details on eligibility and how to apply:

Phone: (02 9265 9333

Email: council@cityofsydney.nsw.gov.au

Bookings are limited to 2 people per access card. One of the participants must be a holder of an access card. This will be checked to gain entry to the court.

Day: 7am – 5pm Monday to Friday

Evening: 5pm – 10pm Monday to Friday

Weekend: 7am – 10pm Saturday and Sunday



Figure 1. St James Park Tennis Courts, Glebe - Photo by Katherine Griffiths / City of Sydney

Perry Park Recreation Centre

The Perry Park Recreation Centre in Alexandria consists of 4 indoor multipurpose courts for sports such as netball, volleyball, futsal, badminton, basketball and multi-sports.

Customers

Adult: 16 years and over.

Concession: children under 16, full-time students, holders of Commonwealth health care cards, pensioner concession cards, seniors health cards, ImmiCards, Ex-carer allowance (child) health care cards, foster child health care cards, low income health care cards, NSW half-fare entitlement card for job seekers, Department of Veterans Affairs concession cards, or people with proof of receipt of centrelink payments.

Concession card holder must be present for booking. Maximum of 1 booking per concession card holder. This will be checked to gain entry to the court.

Schools: available for school sport and centre operated schools' programs tailored to school requirements. Includes equipment, use of change facilities and showers and staff provision for Centre operated programs.

Access

Casual entry: indoor courts available for casual basketball, netball and futsal use for a minimum of 30 minutes, during non-booked court times. Includes use of change facilities and showers.

Casual court hire: available for one off or irregular booking of indoor courts for individual or group use, full and half court hire per hour for futsal, netball, volleyball, badminton, basketball and multisports. Includes use of change facilities and showers.

Regular booking: any sporting group or organisation that hires court spaces on a weekly basis (minimum 10 consecutive weeks).

City Access Card Holders

City access card (student): full-time students aged 18 and under. Proof of enrolment may be required.

Applies to casual entry only.

Programs

Centre run programming: sports programs targeted at adults, children and concession groups (see adults, children and concession definitions above for more information). This includes use of change facilities and showers.

Sports competitions: Centre operated sports competitions for senior and junior teams – futsal, netball, volleyball and multisport. This includes change facilities and showers.

Services

Event hire: indoor available for sporting function / event hire, including use of change facilities and showers. Minimum of 2 indoor courts for a minimum of 5 hours per booking. Additional fees apply for cleaning, advertising, staff provision, equipment hire, bump in / bump out and cancellations. Please contact the centre for more details.

Equipment hire: for casual use, includes balls, badminton racquets, shuttlecocks and netball bibs for a minimum of 30 minutes.

Kiosk / merchandise sales: sale of packaged food and sport drinks or sports equipment (e.g. shin guards, sports tape) at Centre kiosk.




Figure 2. Indoor play at Perry Park Recreation Centre, Alexandria – Photo by Katherine Griffiths / City of Sydney

City of Sydney Synthetic Sporting Fields

The City provides a number of synthetic sporting fields. These all-weather fields help increase the capacity of our sports fields to meet the growing needs of our communities.

Gunyama Park Aquatic and Recreation Centre, Zetland

Fields: may be hired in full field configuration or half field configuration. Half field bookings will be charged at 50% of full field rates.

Peak and off peak time:

- Off peak hire time is up to 4pm, Monday to Friday
- Peak hire time is from 4pm on weekdays and all day on weekends

Sports lighting: This facility is payable by each booking, both half field and full field.

Field access: for periods where there are no field bookings, the field will be available for informal use. However, fields cannot be used for personal training with equipment.

Getiela (Alexandria Park)

This field is used in partnership with Alexandria Park School and is available for public use outside of school hours.

Public Availability Times:

- Monday to Friday from 6pm to 10pm
- Weekends & Public Holidays from 8am to 8pm
- School Holidays 8am to 10pm

Fields: may be hired in full field configuration or half field configuration. Half field bookings will be charged at 50% of full field rates.

Peak and off peak time:

- Off peak hire time is from 8am to 6pm School Holiday and Public Holidays
- Peak time is after 6pm Monday to Friday and all day on weekends
- Sports lighting: This facility is payable by each booking, both half field and full field.

Field access: There is no informal use of the field permitted. Field is only available for booked use only. Bookings must be made through Perry Park Recreation Centre.

Customers

Adult: 16 years and over.

Concession: children under 16, full time students, holders of Commonwealth health care cards, pensioner concession cards, seniors health cards, ImmiCards, Ex-carer allowance (child) health care cards, foster child health care cards, low income health care cards, NSW half-fare entitlement card for job seekers, Department of Veterans Affairs concession cards, or people with proof of receipt of centrelink payments.

Commercial hire: Hire groups or events such as businesses, corporations, and classes.

Please contact one of our centres for more details.

Schools within the Local Government Area (LGA): Government public schools that are situated within the City of Sydney LGA. Private schools are not included.

School outside the LGA: Government public schools that are situated outside the City of Sydney LGA.

School term sport: School sport activities that occurs on a set time and day through the school week for up to 2-3 hours.

Programs

Schools (Centre programming): available for school sport and centre operated schools programs tailored to school requirements. Includes equipment, use of change facilities and showers and staff provision for centre operated programs.

School holiday programming: Centre operated holiday camps and school holiday programs. Includes staff, equipment.

Sports competitions: Centre operated bi-annual sports competitions for senior and junior teams – soccer and other sports.

Group (16 years and over): Centre operated programs. Includes staff, equipment.

Concession group: Centre operated programs. Includes staff, equipment. (Must meet concession criteria above to access).

Services

Birthday parties: Centre operated, including staff supervision and structured activities (non-catered). Please contact the centre for more details.

Events: available for function / event hire, may include the use of change facilities and showers (booked through Alexandria Park Community School). Minimum 5 hours per booking. Additional fees apply for cleaning, advertising, staff provision, equipment hire, bump in / bump out and cancellations. Please contact Perry Park Recreation Centre for more details.

