


350 George Street, Sydney

Conservation Management Plan



Appendices K and L

Prepared for Strata Plan No. 86960

August 2020 • Issue A Project number 20 0023

TABLE OF CONTENTS

EXECUTIVE SUMMARY		v
1	INTRODUCTION	1
1.1	Purpose of the report	1
1.2	Report methodology and structure	1
1.3	Author identification	2
1.4	Limitations	2
1.5	Acknowledgements	2
1.6	Study area	2
1.7	Definitions	4
1.8	Abbreviations	5
2	HISTORICAL ANALYSIS	7
2.1	Introduction	7
2.2	Background to Location	7
2.3	Early Ownership and Subdivision	7
2.4	Equitable Life Assurance Society of the United States	14
2.5	The Sydney Equitable Building	15
2.6	Early Floor Plans	21
2.7	Changes to the Building	24
2.8	Owners and Occupants	28
2.9	Historical Themes	32
3	ANALYSIS OF PHYSICAL EVIDENCE	33
3.1	Introduction	33
3.2	Urban Context, Setting, Views and Vistas	33
3.3	Exterior	38
3.4	Interior	42
3.5	Moveable Heritage	62
3.6	Archaeological Potential	62
4	COMPARATIVE ANALYSIS	63
4.1		63
4.2	Background: the nineteenth century insurance industry in NSW	63
4.3	A construction boom	64
4.4	The Federation Romanesque style	68
4.5 4.6	Edward Raht and other Equitable Buildings	71 79
4.0 4.7	Viktor Tilgner's statuary Conclusion	80
5	ASSESSMENT OF CULTURAL SIGNIFICANCE	83
5.1		83
5.2	Previous assessments	83
5.3 5.4	Basis of Assessment	83 84
5.4 5.5	Assessment of significance	84
5.5 5.6	Statement of Cultural Significance Levels of significance	87
5.6 5.7	Curtilage	106
0.7	Ourmago	100

6	INFOR	MATION FOR CONSERVATION POLICIES	111
6.1	Introduction		
6.2	Heritage significance		
6.3	Physical Condition		
6.4		s requirements	112
6.5		oment opportunities and constraints	112
6.6		ry Heritage Context	112
6.7		tatutory considerations	118
6.8	Non-sta	atutory heritage considerations	120
7	CONSE	ERVATION POLICIES	123
7.1	Introdu	ction	123
7.2	Heritag	e management principles	123
7.3	Genera	I management policies	124
7.4	Signage	9	129
7.5	Heritag	e conservation	130
7.6	Propos	ed actions	138
8	BIBLIC	GRAPHY	149
APPEN	DIX A	SCHEDULE OF CONSERVATION WORKS	A-1
APPEN	DIX B	CONSERVATION OF PAVEMENT LIGHTS SCHEDULE	B-1
APPEN	DIX C	CYCLICAL MAINTENANCE SCHEDULE	C-1
APPEN	DIX D	SITE SPECIFIC POLICIES EXEMPTIONS	D-1
APPEN	DIX E	BUILDING AND INTERNAL FITOUT GUIDELINES	E-1
APPEN	DIX F	HERITAGE INVENTORY SHEETS	F-1
APPEN	DIX G	AUSTRALIAN TOWN AND COUNTRY JOURNAL	G-1
APPEN	DIX H	BUILDING & ENGINEERING JOURNAL ARTICLE	H-1
APPEN	DIX I	2011 INTERPRETATION STRATEGY	I-1
APPEN	DIX J	2012 SIGNAGE STRATEGY	J-1
APPEN	DIX K	350 GEORGE STREET EXTERNAL RETAIL SIGNAGE STRATEGY & TENENCY LOGO SPECIFICATIONS	K-1
APPEN	DIX L	2012 ARCHIVAL PHOTOGRAPHIC RECORD	L-1
APPEN	DIX M	350 GEORGE STREET BUILDING GUIDE	M-1
APPEN	DIX N	1983 BUILDING APPLICATION DRAWINGS	N-1

Document / Status Register				
Issue	Date	Purpose	Written	Approved
P1	01 May 2020	Draft issue for review	RL/SJZ/SV	MJ
P2	14 May 2020	Final draft issue for review	RL/SJZ/SV	MJ
P3	22 May 2020	Final draft issue to client	RL/SJZ/SV	MJ
А	25 August 2020	HFS Application	RL/SJZ/SV	MJ

APPENDIX K 350 GEORGE STREET EXTERNAL RETAIL SIGNAGE STRATEGY & TENENCY LOGO SPECIFICATIONS 350 George Street, Sydney • Conservation Management Plan



RETAIL SIGNAGE STRATEGY 350 GEORGE STREET

NOTHING IN THIS DOCUMENT OVER RIDES THE BY-LAWS OF THE BUILDING. THIS DOCUMENT IS TO BE USED AS A REFERENCE GUIDE ONLY. FOR FURTHER DETAILS REFER TO: BY-LAWS NO. 55 – 56.9 RETAIL LOT SIGNS The Executive Committee must be supplied with all signage specifications including type size style and design before approval will be given.

GEORGE STREET FACADE

- The framed sign boxes flanking the main Ground Floor entry doors will be retained for the use of 350 George identification signs. (ref. image 1)
- The painted number on the glass above the main entry doors is to be retained. (ref. image 1)

Below are the only sign options possible for the ground floor retail. GEORGE STREET GROUND FLOOR RETAIL SIGNAGE

LIGHTBOXES OVER ENRTY DOORS

- Lightboxes over the entry doors to Ground Floor tenancies to be used as tenancy identification.
- Lightboxes must have black Perspex backgrounds with computer cut vinyl lettering.
- Tenant's logo colours may be used here.
- Tenant's name and or logo only to be displayed.
- Artwork must be printed flat to background. i.e. no raised lettering. (ref. image 2 + 3)
 - Logos must be centered.
- Lightbox decal needs to match wrought iron cantilevered light box decal. (ref. image 2 + 3)

4 X WROUGHT IRON BRACKETS SUPPORTING CANTILEVERED LIGHT BOXES OVER FAÇADE AT THE GROUND FLOOR.

- Lightboxes must have black Perspex backgrounds with computer cut vinyl lettering.
- Tenant's logo colours may be used here.
- Tenant's name and or logo only to be displayed.
- Artwork must be printed flat to background i.e. no raised lettering.
 - Logos must be centered.
- Lightbox decal needs to lightboxes over entry door. (ref. image 4)



Image 1





mage 2



RETAIL SIGNAGE STRATEGY 350 GEORGE STREET

ANGEL PLACE RETAIL SIGNAGE

- Sign is to benefit Lot 113 only, located over doors to the entry.
 - Sign to be slim line.
- Size no larger than 750 mm wide x 300 mm wide.
- It is to connect to the existing steel collar. (ref. image 7)

ASH STREET RETAIL SIGNAGE

BRACKET SIGNS IDENTIFYING INDIVIDUAL TENANCIES

- -The signs must be located adjacent to the entry door of the Lot.
- Must be mounted above 2100 mm to the underside of the Sign.
- Must be no larger than 425 mm wide x 300 mm high.
- The design must be a contemporary interpretation of the George Street brackets.
- Must be hanging from a bracket which is no more than 565 mm wide and 505 mm high.
- The sign must be hanging from the bracket with a hanging space of no more than 75 mm.
- These signs will have external illumination.

(ref. image 8)

SIGNS OVER LOWER GROUND DOOR ENTRANCE

- Signs compromising individual letters to be located over the doors to the entries to the lower ground floor.
- Must be no larger than 1040 width x 715 mm height.
- Must be similar in appearance to the 350 George sign. (ref. image 9)

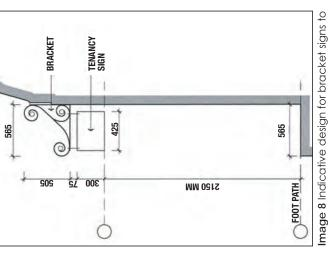
PROHIBITED SIGNS

- There are to be no: free standing, neon, lit, flashing, moving or banner signs at common area outside or inside of the retail entrance. Nor may they appear on or in front of retail windows.
- No signage is to appear directly on any glass doors, glass windows or glass panels of retail space. (ref. image 2 + 3 on previuos page)
- Signs that relate to any activity or product which does anything other than describe or relate to the business being conducted from the Retail Lot.



Image 7 Indicative design for signage to Lower Ground Floor. (Example shows Angel Place)





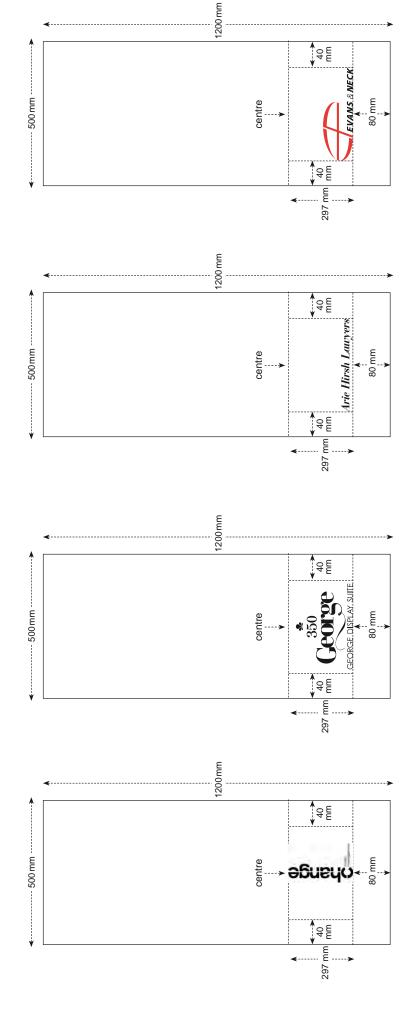
Ash Street.



TENANCY LOGOS AND LETTERING FOR GLASS SUITE DOORS

- Material:
 For lettering and simple logos Computer cut matte black vinyl

 More complicated logos Digital print onto clear vinyl at 500mm x1200mm. (The clear covers the entire window)
- Location: Logo and lettering must fit within 420mm x 297mm (A3) size
 Centred
 - Lowest point of lettering or logo must sit at 80mm from
 - the bottom of the glass panel
- Logo and lettering must be at least 40mm in from both the left and right sides of the glass panel.
- Colour: All text to be in black, accompanying logos may be in colour



W Property | 350 George Street | Signage Specifications | Agraphique 12-10-12

APPENDIX L 2012 ARCHIVAL PHOTOGRAPHIC RECORD

350 George Street, Sydney • Conservation Management Plan



tanner Architects

350 GEORGE STREET, SYDNEY ARCHIVAL PHOTOGRAPHIC RECORD



Prepared for Abwill 350 George Street Pty Ltd

December 2011

Issue A

DOCUMENT / STATUS REGISTER				
Issue	Date	Purpose	Written	Approved
А	09.12.2011	For Council Approval	CC	DE

TABLE OF CONTENTS

1	INTRODUCTION1
1.1	Background and Purpose of the Archival Recording1
1.2	Location1
1.3	Approved Works
1.4	Methodology2
1.5	Author Identification and Copyright
2	SUMMARY OF CULTURAL SIGNIFICANCE
2.1	Statement of Significance: State Heritage Register4
2.2	Statement of Significance: State Heritage Inventory
2.3	Statement of Cultural Significance: 2010 Conservation Management Plan4
3	HISTORICAL OVERVIEW
4	PHOTOGRAPHIC DOCUMENTATION8
4.1	Camera and Lens Specification
4.2	Image Format and Digital Image Management8
4.3	Photographic Catalogue
4.4	Distribution9

ATTACHMENT A - PHOTOGRAPHIC PLAN SHEETS
ATTACHMENT B - PHOTOGRAPHIC CATALOGUE SHEETS
ATTACHMENT C - THUMBNAIL IMAGE SHEETS
ATTACHMENT D - SELECTION OF IMAGES

1 INTRODUCTION

1.1 Background and Purpose of the Archival Recording

The former Societe General building at 250 George Street is owned by Abwill 350 George Street Pty Ltd. This archival photographic record has been prepared to meet Condition (6) Archival Recording of the Sydney City Council Development Approval D/2011/303.

(6) Archival Recording

An archival photographic recording of the building is undertaken prior to the commencement of works, in accordance with the Heritage Council document 'Photographic Recording of Heritage Items using Film or Digital Capture.' The original copy of the archival record shall be deposited with the Heritage Branch, an additional copy shall be provided to the City of Sydney Council.

This archival record was commissioned by Abwill 350 George Street Pty Ltd and undertaken by Tanner Architects in accordance with the guidelines published by the NSW Heritage Office.

1.2 Location

The subject property is located at 350 George Street, Sydney. It is also bounded by Ash Street and Angel Place (Figure 1). The real title of the property is Lot 1 Deposited Plan 115117.

350 George Street is listed in the NSW State Heritage Register, listing No 00234 (gazetted 2 April 1999) and is listed as a heritage item by the City of Sydney. It is included in Schedule 8 of the Sydney Local Environmental Plan 2005 (Item 126).

1.3 Approved Works

The proposed works are largely contained within the interior of the building. External works are minor in scope and intended to improve the amenity of the building while respecting its heritage significance and enhancing its contribution to an important part of the City of Sydney.

External works include the following:

- New door opening to the lower ground floor. This is to be located in the existing window opening on the southern end of the George Street façade;
- New escape doors in an existing window opening in the lower ground floor section of the Angel Place façade, which accompanies the reconfiguration of the existing internal fire escape stair in this section of the building;
- Reinstatement of other windows in the lower ground floor section of the Angel Place façade by the removal of opaque linings in front of the windows and installation of clear protective linings;
- Careful introduction of new fabric to balcony balustrades to achieve BCA compliance;
- New doors in existing openings in the lower ground floor section of the Ash Street elevation;
- Removal of a recent glass wall on the sixth floor of the building; construction of a new glazed wall on the western side of occupancy units and provision of an open terrace for each unit; and
- Replacement of existing external ground floor level signage on the George Street façade with appropriately designed new signage in the same locations and new signage for retail tenancies on the George Street façade and Ash Street elevation.

Internal works include the following:

- Strata subdivision of the entire building interior;
- Basement: demolition of later walls on the northern and southern sides of the basement, and reconfiguration of openings to the southern stair, basement floor plan.

- Lower Ground Floor: demolition of stair in the south eastern corner of the lower ground floor; reconfiguration of egress from the southern escape stair to Angel Place; new stairs giving access to Ash Street; formation of an accessible entry and installation of one wheelchair platform; and a stair to give the south western strata unit direct access to George Street;
- Reinstating early atrium door openings on the eastern and western sides of the first, second, third and fourth floors, and the western side of the fifth floor; and
- Rationalisation of sanitary facilities to provide toilets for male and female on each of the upper floors.

1.4 Methodology

The structure of this report and the undertaking of this photographic archival record has generally followed the 'Heritage Information Series: Photographic Recording of Heritage Items Using Film or Digital Capture'1994, revised 2006.

The photographic archival recording comprises the following sections:

- Section 1 Introduction (this section) includes the key background information relevant to the preparation of the archival recording.
- Section 2 The Summary of Cultural Significance
- Section 3 Historical Overview
- Section 4 the Archival Recording provides a summary of the archival recording.
- Attachment A contains photographic plan sheets.
- Attachment B contains photographic catalogue sheets.
- Attachment C contains thumbnail image sheets.
- Attachment D contains larger format prints of each image.

1.5 Author Identification and Copyright

This document was prepared by Cassandra Collins of Tanner Architects. Unless otherwise stated, all photos in the report were taken by Tanner Architects in 2011.

In accordance with the Development Consent Condition No. 6 Archival Recording, we confirm that the City of Sydney is granted a perpetual non-exclusive licence to make use of the copyright in all images supplied, including the right to make copies available to third parties.

Applicant:

Mr Michael Williams Abwill 350 George Street Pty Ltd

Photographer:

Cassandra Collins Tanner Architects

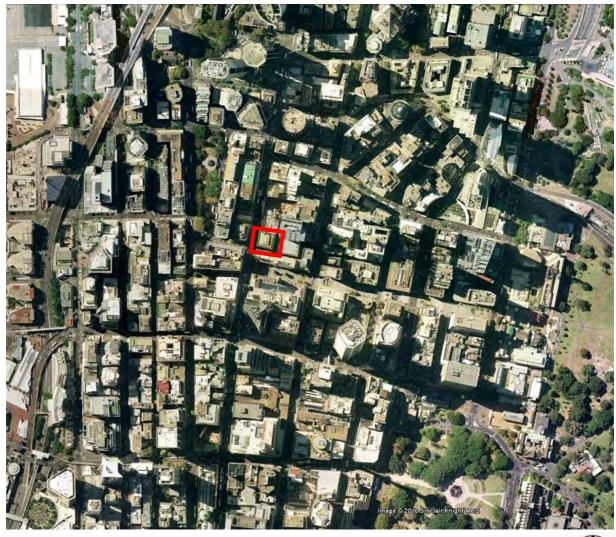


Figure 1

Location plan, not to scale. Source: Google Earth \bigcirc

2 SUMMARY OF CULTURAL SIGNIFICANCE

Heritage Inventory sheets for 350 George Street. The latter is similar to the statement of significance included in the City of Sydney's inventory sheet for the building. Both are transcribed below.

A Conservation Management Plan for 350 George Street was prepared in the office of City Plan Heritage. The report is dated June 2010 and includes a Statement of Cultural Significance for the building.

2.1 Statement of Significance: State Heritage Register

The building (1894) is a fine example of the Federation Romanesque style of architecture and as one of the earliest buildings in Australia to show the influence of this American Romanesque style. The building is associated with American architect, Edward Raht, acknowledged at the time for having introduced the Federation Romanesque style to Australia. Raht followed the originator of this style, American architect Henry Hobson Richardson. It was one of the first buildings to be constructed with external walls entirely of trachyte, which was more commonly used as a decorative stone in combination with other materials. It is a source of information about overseas construction techniques at the turn of the century, including terracotta floors and marble slab floors supported directly on steelwork. Constructed for the Equitable Life Assurance Society of the United States of America, the building is also an expression of the expansion of major American companies into the Australian insurance market in the late Victorian period. The building is significant as the site of the business office from which the pioneer Australian feminist and advocate for female suffrage, Maybanke Wolstenholme, ran her journal, The Woman's Voice, and the Women's Federation League, an organisation she established in April 1898. The League was the first organisation specifically formed to get women to take an active political role in the wider federation campaign in NSW. The building contains a remarkable steel-framed full-height atrium and fine examples of design and craftsmanship in marble, plaster, steel, bronze and glass. The building makes a major contribution to the streetscape of George Street and lower Martin Place.

2.2 Statement of Significance: State Heritage Inventory

Designed by architect Edward Raht, acknowledged at the time as having introduced to Australia the neo-Romanesque style of architecture which led to the Federation warehouse style. It was one of the first buildings to be constructed with external walls entirely of trachyte, which was more commonly used as a decorative stone in combination with other materials. The building has aesthetic significance as a unique example in Sydney of the American Romanesque style. Its trachyte facades and steel-framed full-height atrium are especially fine and rare elements. The building contains many excellent examples of design and craftsmanship in marble, plaster, steel, bronze and glass. The building has technical significance as a source of information about overseas construction techniques at the turn of the century, including terracotta floors and marble slab floors supported directly on steelwork.

2.3 Statement of Cultural Significance: 2010 Conservation Management Plan

The following Statement is contained in Section 6.3 of the Conservation Management Plan:

The subject building at 350 George Street, Sydney is of State significance as a fine and early example of Federation Romanesque architectural design influenced by American Romanesque. It is an important example of the work of the American based international architect Edward Raht in Sydney, who introduced this design style to Australia with this building. The six storey building contains a remarkable steel-framed full-height atrium accessed from a semi circular foyer with a fine example of staircase design and craftsmanship in marble, steel and bronze.

The building is also of State significance as one of the first Australia headquarters for an American company, the Equitable Life Assurance Company, which at the time of the building's construction in 1894 was the wealthiest life insurance company in the world. American and European style construction methods were

introduced to Australia via this building and were used and adapted for use in a number of contemporary and later constructed city commercial buildings. The use of trachyte stone for the construction, as opposed to simply decorative elements, was also a first for the subject site. Combined with its neighbouring commercial building at the Martin Place and George Street corner, which was also designed by Edward Raht, 350 George Street presents an architecturally strong and vibrant contribution to the central and historical area of George Street and Martin Place.

In addition to being associated with the significant 19th century architect Edward Raht, and the second president of the Equitable Life Assurance Society of the United States of America, Henry Hyde, the building is also significant as the site of the business office of a pioneer Australian feminist and advocate for female suffrage, Ms Maybanke Wolstenholme, ran both her journal, The Woman's Voice and the Women's Federation League, an organisation she established in April 1898 from an office on the third floor of the subject site. The Women's Federation League was the first organisation specifically formed to get women to take an active political role in the wider federation campaign in NSW.

There is likely to be remnant 'above ground archaeology', particularly at the basement level, which would relate to the original construction and earlier layout of the present building. The building has technical significance as a source of information about overseas construction techniques at the turn of the century, including terracotta floors and marble slab floors supported directly on steelwork.

3 HISTORICAL OVERVIEW

The site of 350 George Street is part of Allotment 3 of Section 37, which was bounded by George, Hunter, Pitt and King Streets and contained more than an acre of land. Allotment 3 was formally granted to James Chisholm on 13 November 1835, although he appears to have had possession of the land and developed it prior to that date.¹ By 1843 the George Street frontage of Allotment 3 was almost entirely developed. Sydney's post office had been constructed opposite Barrack Street.²

In April 1890 the Equitable Life Assurance Society of the United States, which had established an office in Australia in 1884, acquired a "site for offices" at a cost of £96,000.³ It consisted of Lots 2 to 6 of the subdivision of Chisholm's land and was occupied by a three storey building containing three tenancies and a two storey building containing two tenancies, separated by vacant land.⁴ Equitable Life erected an impressive new building on the site designed by its architect Edward Raht, who was sent to Australia to superintend the works. The corner-stone and foundation stone of the building were laid at the beginning of August 1892.⁵ The completed building was officially opened at a glittering ceremony attended by the Governor of New South Wales, Sir Robert Duff, Premier George Reid and numerous other dignitaries that was held on 3 January 1895.⁶

Contemporary observers were impressed by the building's trachyte and granite Romanesque style exterior, its central atrium and rich internal finishes.⁷ Equitable Life initially occupied the first floor of the building while the rest, including "two magnificent banking chambers" on the ground floor, was available for letting.

The building was acquired by the National Mutual Life Association of Australasia Limited in March 1923 after Equitable Life's Australian assets were transferred to this company. Equitable Life had discontinued acceptance of new Australian insurance business several years earlier.⁸ About eighteen months later National Mutual moved into 350 George Street.⁹

The building was subjected to modifications over the years as user needs changed. Alterations are known to have been undertaken as early as 1910.¹⁰ A strongroom was constructed within one of the basement levels in 1924 and an application was made to the City Council for the construction of a mezzanine floor during 1937. An air raid shelter was constructed in the basement during World War II then in 1945 it was demolished and a café installed in its place. The George Street entrance to the lower ground floor of the building was likely to have been modified at this time. In 1949 an application was lodged with Council for alterations to the attic floor, 1st, 2nd and 5th floors.¹¹ The Savarin Café occupied space in the basement until 1952 or 1953, after which time the northern half was remodelled for Australia's first Arthur Murray & Co. dance studio.¹² In October 1958 Concrete Constructions lodged an application for new lifts and lift enclosures, but it has not been ascertained if these works proceeded. Another application was lodged with the City Council for a mezzanine floor during 1960, suggesting the 1937 application may not have proceeded.¹³

¹ City of Sydney Archive: City Section Survey Plans, Section 37,1833; Graham Brooks and Associates Pty Ltd, Heritage Impact Assessment, Dymocks Booksellers, 350 George Street, Sydney (October 1999), p.5.

² William Henry Wells, Map of the City of Sydney, 1843 (Mitchell Library Z/M2 811.17/1843/2

³ The Advertiser, 22 April 1890, p.5. The formal transfer of title did not take place until December 1893 (Brooks, p.5) but

Equitable Life is listed as owner/landlord in the City of Sydney's property assessment records for 1891.

⁴ City of Sydney Archive, assessment book, Bourke Ward, 1891; Graham Brooks and Associates, p.5.

⁵ The Building and Engineering Journal, 6 August 1892 p.54.

⁶ The Sydney Morning Herald, 4 January 1895, p.3

⁷ The Building and Engineering Journal & Builders' News, 6 July 1895, p.215.

⁸ *The Sydney Morning Herald*, 7 March 1923, p.13.

⁹ The Sydney Morning Herald, 25 August 1924, p.11. National Mutual took up residence on 1 September 1924.

¹⁰ City of Sydney Archives CRS 710, Old Planning Street Cards, George Street.

¹¹ City of Sydney Archives CRS 533 Planning Street Cards, 350 George Street.

¹² The Australian Women's Weekly, 11 November 1953, p.34.

¹³ City of Sydney Archives CRS 533 Planning Street Cards, 350 George Street and 348-352 George Street.

National Mutual owned 350 George Street for about six decades before selling it to George Angel Investments Limited in 1982. A major refurbishment was documented by Kann Finch Architects the following year, and then in 1984 the building was acquired by Leighton Properties. 350 George Street was comprehensively renovated to achieve compliance with contemporary fire safety requirements. A branch of Dymock's Bookstore, which occupied the entire lower ground floor, was established during 1986, the same year the building was sold to the Australian National University. At that time it was leased to Société Generale Australia Limited.¹⁴ Although the lease extended to April 2006, Société Generale vacated the premises during 1999 and sublet the building. 350 George Street was purchased by Kador Group Holdings Pty Ltd, a Melbourne-based investment company, during 2002.

350 George Street was acquired by its current owner, Abwill 350 George Street Pty Ltd during the second half of 2010.

350 George Street is an imposing building with a basement, lower ground floor, ground floor and six upper levels. Its facades reflect the strong influence of the Romanesque style attributed to the prominent American architect Henry Hobson Richardson and taken up by other American architects during the 1870s and 1880s. The building is amongst the earliest in New South Wales to demonstrate the characteristics of the style, which include a solid, rather massive appearance, bold textures (in this case rusticated stone), arches, squat columns at openings and clusters of engaged columns. The structure of the building consists of load bearing external masonry walls with a steel framed atrium in its centre. The principal George Street and Angel Place facades are largely constructed of rock-faced Bowral trachyte relieved by polished surfaces. The George Street façade is dominated by a vast trachyte arch, above which is the statuary group symbolising Equitable Life. The main entrance to the building is located beyond the arch. An early description of the building indicates that there were openings on either side of the George Street façade giving access to the lower ground floor.¹⁵ Polished red granite is used to form piers on both facades and the colonnade extending from the second to the fourth floor of the George Street façade. The façade is recessed behind the colonnade and these levels have shallow balconies. The Ash Street elevation is constructed out of well-executed face brick trimmed with rock-faced granite, rising above a base of trachyte.

While the interior of the building has retained a relatively large amount of original fabric, it also bears the evidence of modifications made over the years, particularly during the 1980s. These works included reconstruction of significant elements such as the colourful glazed skylight above the atrium. The character of the "beautiful marble lined interior"¹⁶ as originally constructed is still in evidence: "The main hall is over 100 feet [30.48 metres] in height, surrounded by six tiers of galleried corridors and containing the grand staircase and the twin elevators. The framing of the staircase galleries is of wrought steel coated with silver and relieved with bronze gold."¹⁷

Although the grand staircase is still in place, the lifts were removed by the 1980s. New lifts and a stair core with an escape passage to Ash Street were constructed on the northern side of the building, along with toilets and plant rooms. Other works included infilling an earlier lift well at ground and lower ground floor levels, modifications to the gallery on the western side of the building, a new fire stair on the southern side of the building, a plant room and metal deck clad roof structures, upgrading of atrium walls to achieve compliant fire rating, false ceilings in upper level tenancy spaces and new concrete floor slabs in some parts of the building. The George Street entrance to the lower ground floor was modified and a display window installed at the southern end of the George Street façade. City of Sydney building records show that office areas have all been refurbished in the past.

¹⁴ Graham Brooks and Associates, p.16.

¹⁵ The Building and Engineering Journal & Builders' News, 6 July 1895, p.215.

¹⁶ Ibid.

¹⁷ Ibid.

4 PHOTOGRAPHIC DOCUMENTATION

4.1 Camera and Lens Specification

The photographs of 350 George Street, Sydney were taken using a 35mm digital SLR camera and lens that meets or exceeds the Heritage Branch requirements. The key specifications are:

Camera	Canon EOS 550D
Sensor Size 22.3mm x 14.9mm	
Resolution 18 megapixels	
ISO Range 100-12800	
Image Type RAW (with TIFF copies made off site)	
Lens Canon EFS 15-85mm	
Type Standard Zoom with Image Stabiliser	
Aperture Range f/3.5-5.6 IS USM	

4.2 Image Format and Digital Image Management

The photographs were taken at the highest possible resolution (18 megapixels) and were recorded in RAW format to capture the maximum amount of information. Copies in TIFF format were created using high quality conversion software, which also labelled and filed the captured images.

Each distributed copy of the photographic archival recording includes a copy of the images in TIFF format, with one copy of RAW images supplied to the City of Sydney Council (for inclusion in Council Archives). Each image is numbered for cross-referencing with the photographic plan and catalogue sheets and with the thumbnail image sheets (see below).

4.3 Photographic Catalogue

The format of the photographic archival recording is consistent with the condition of approval associated with Determination of D/2011/303. (350 George Street, Sydney) and the Heritage Branch guidelines and includes the following:

Attachment A

• Photographic plan sheets.

Attachment B

• Photographic catalogue sheets-detailing the content of each photograph.

Attachment C

• Thumbnail image sheets - showing each of the images and reference numbers.

Attachment D

• Large format photographic prints – with cross referenced numbers

4.4 Distribution

The photographic archival recording and associated materials is to be distributed as follows:

Party	Materials distributed
Heritage Branch, Office of Environment	Hard copy of archival recording
and Heritage	PDF copy of the report, RAW and TIFF images [on DVD]
City of Sydney Council (for inclusion in	Hard copy of archival recording
Council Archives);	PDF copy of the report, RAW and TIFF images [on DVD]
Abwill 350 George Street Pty Ltd	Hard copy of archival recording PDF copy of the report, RAW and TIFF images [on DVD]

A digital copy will also be retained by Tanner Architects as an additional archive copy.

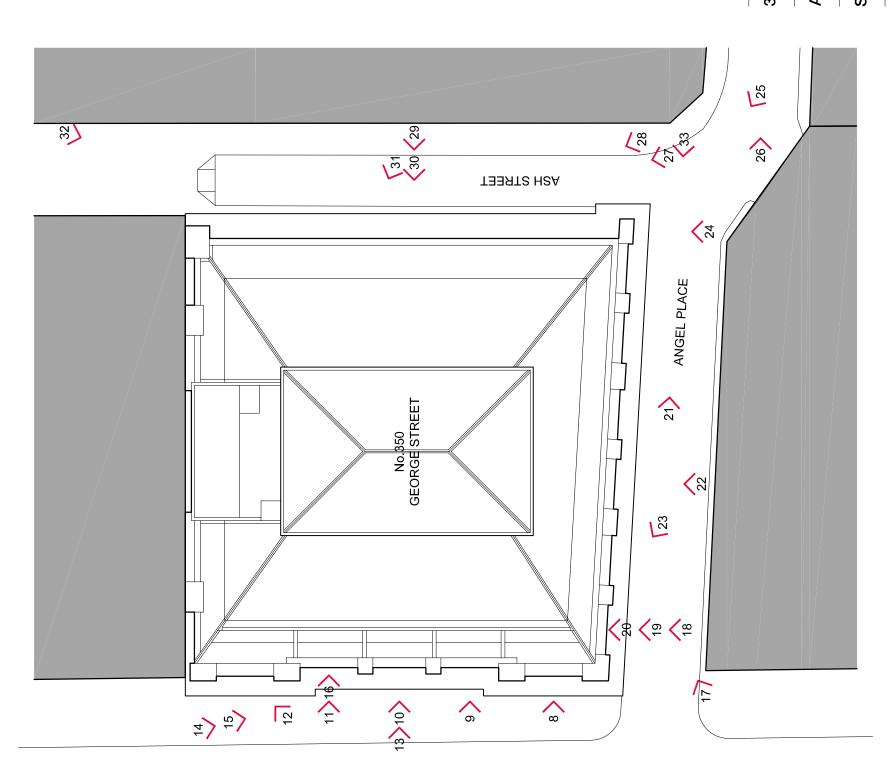
ATTACHMENT A – PHOTOGRAPHIC PLAN SHEETS

tanner Architects NSW Nominated Architects: Robert Denton 5782 Alex Kibble 6015

DWG No. AP-01 SITE PLAN


ARCHIVAL PHOTOGRAPHY

350 GEORGE STREET, SYDNEY



 $\left\{ \cdot \right\}$

GEORGE STREET



-



6

tanner Architects NSW Nominated Architects: Robert Denton 5782 Alex Kibble 6015

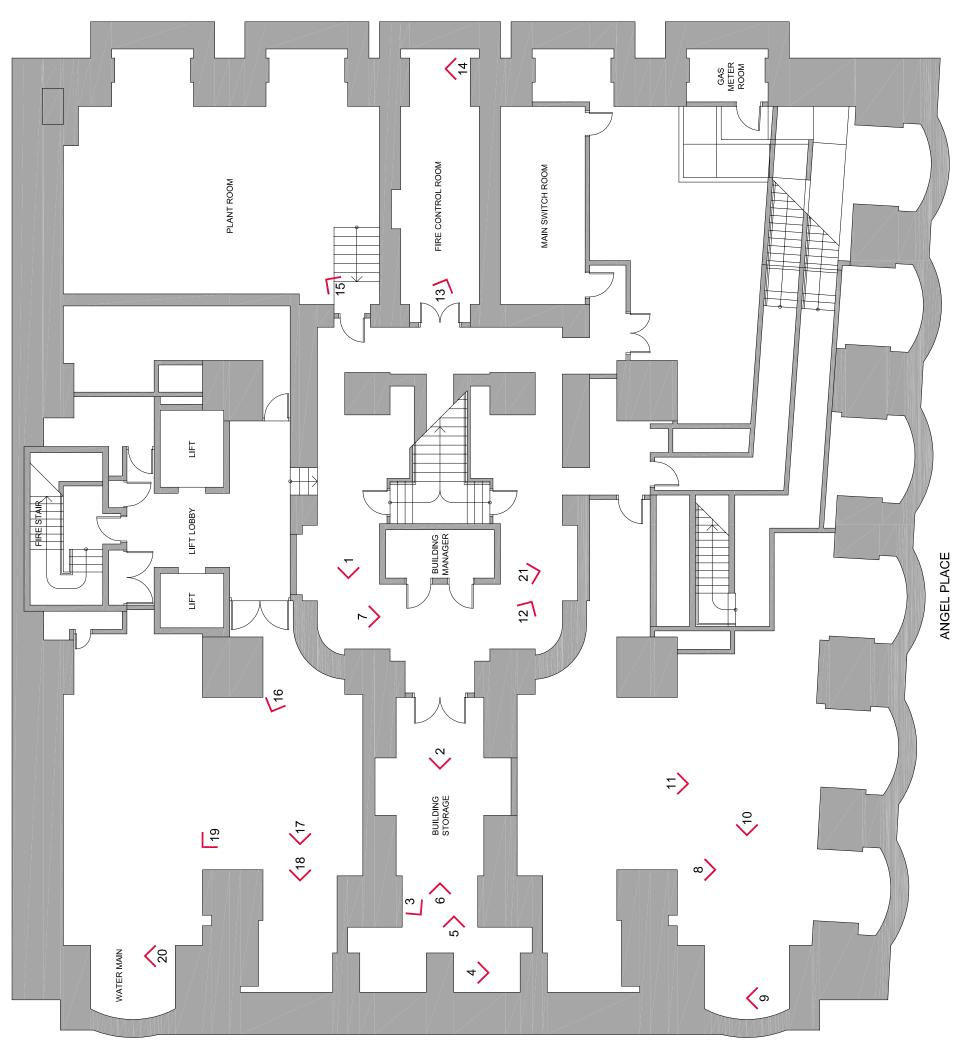
DWG No. AP-02 BASEMENT

ARCHIVAL PHOTOGRAPHY

350 GEORGE STREET, SYDNEY

E

TAAREET



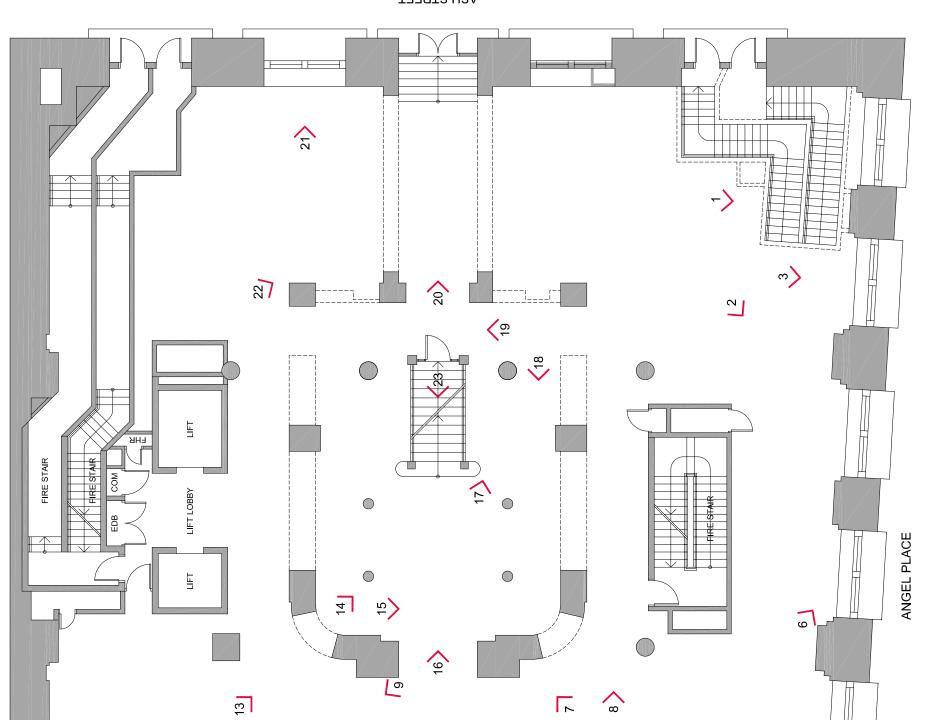


DWG No. AP-03 LOWER GROUND

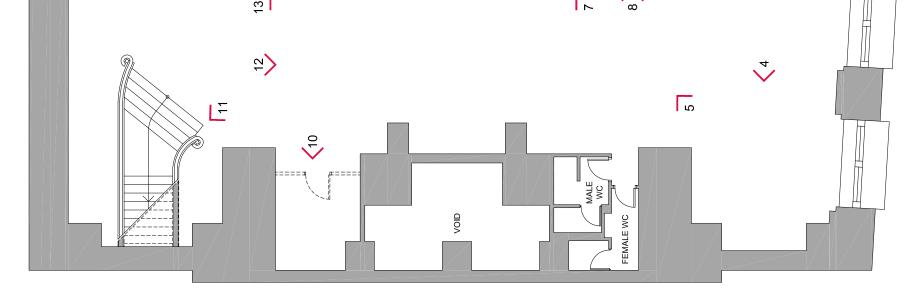
ARCHIVAL PHOTOGRAPHY

350 GEORGE STREET, SYDNEY

 $\overline{}$



ТЭЭЯТС НСА



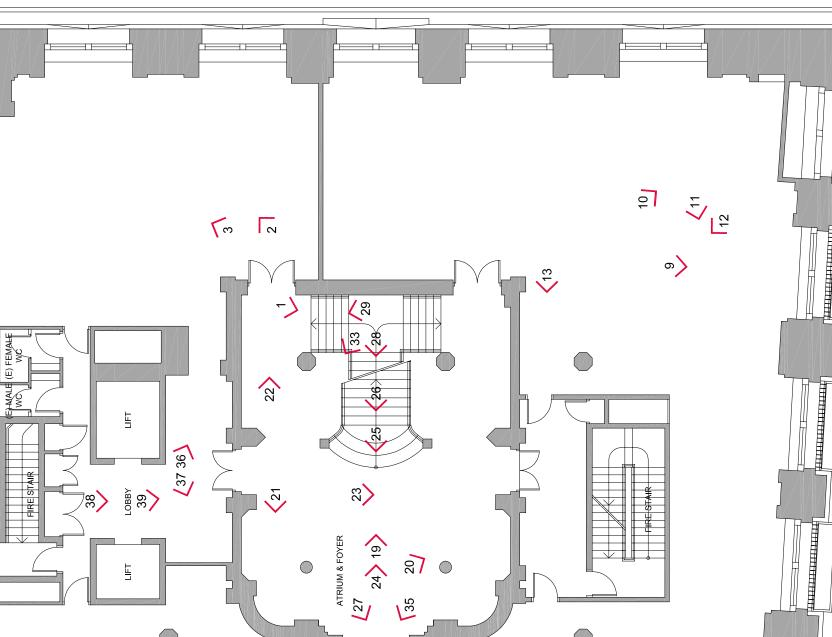
DWG No. AP-04 **GROUND FLOOR**

ANGEL PLACE

ARCHIVAL PHOTOGRAPHY

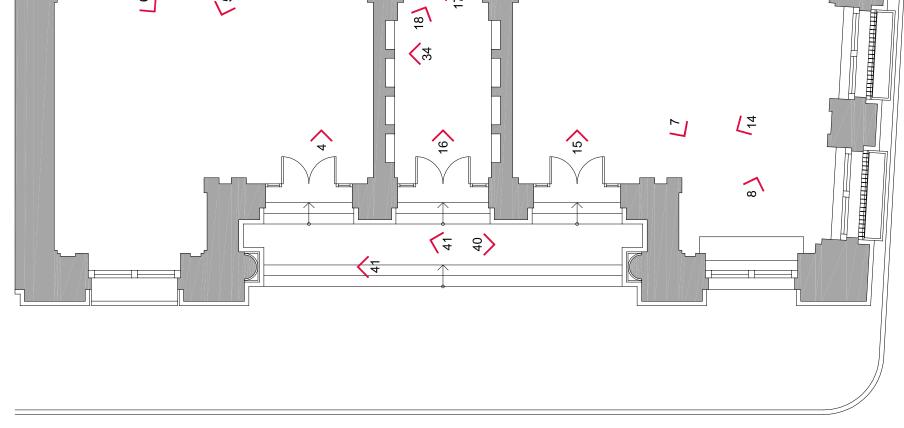
350 GEORGE STREET, SYDNEY





 \bigcirc

TAARTS HSA



17

₹ 2

6



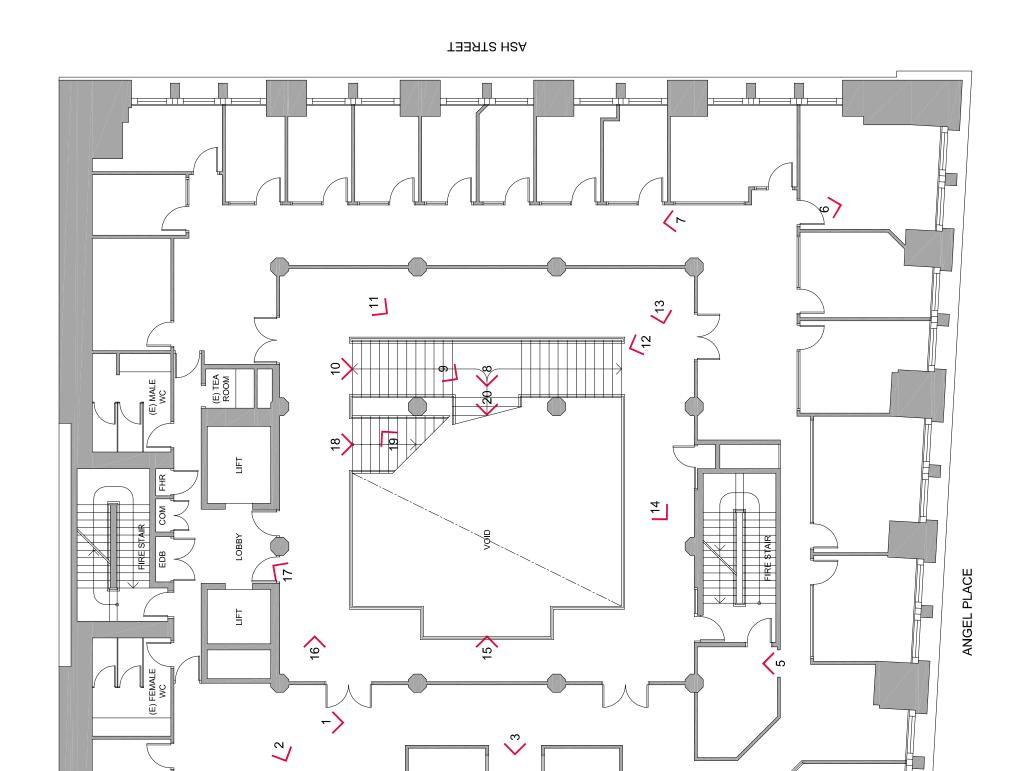
· · · E V

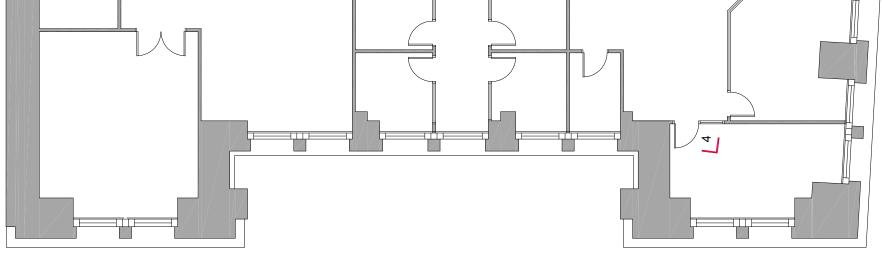
FIRST FLOOR DWG No. AP-05

ARCHIVAL PHOTOGRAPHY

350 GEORGE STREET, SYDNEY

E





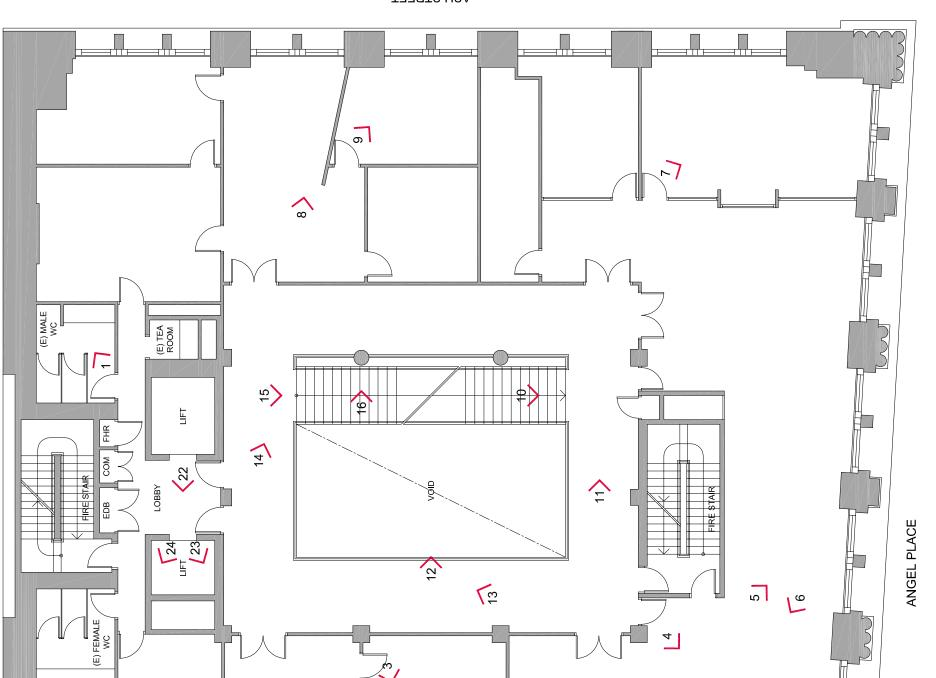


tanner Architects NSW Nominated Architects: Robert Denton 5782 Alex Kibble 6015

DWG No. AP-06 SECOND FLOOR

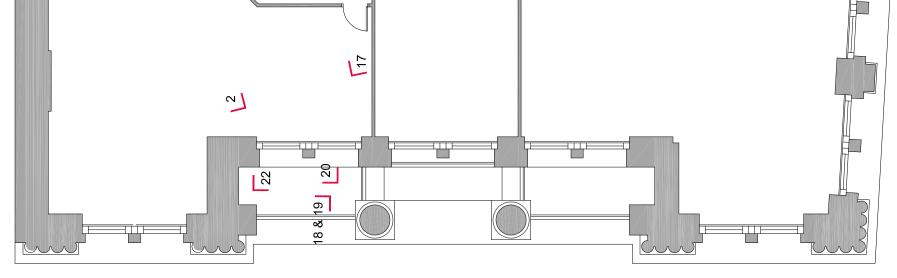
SALVAGED MATERIAL

350 GEORGE STREET, SYDNEY



ТЭЭЯТС НСА

E



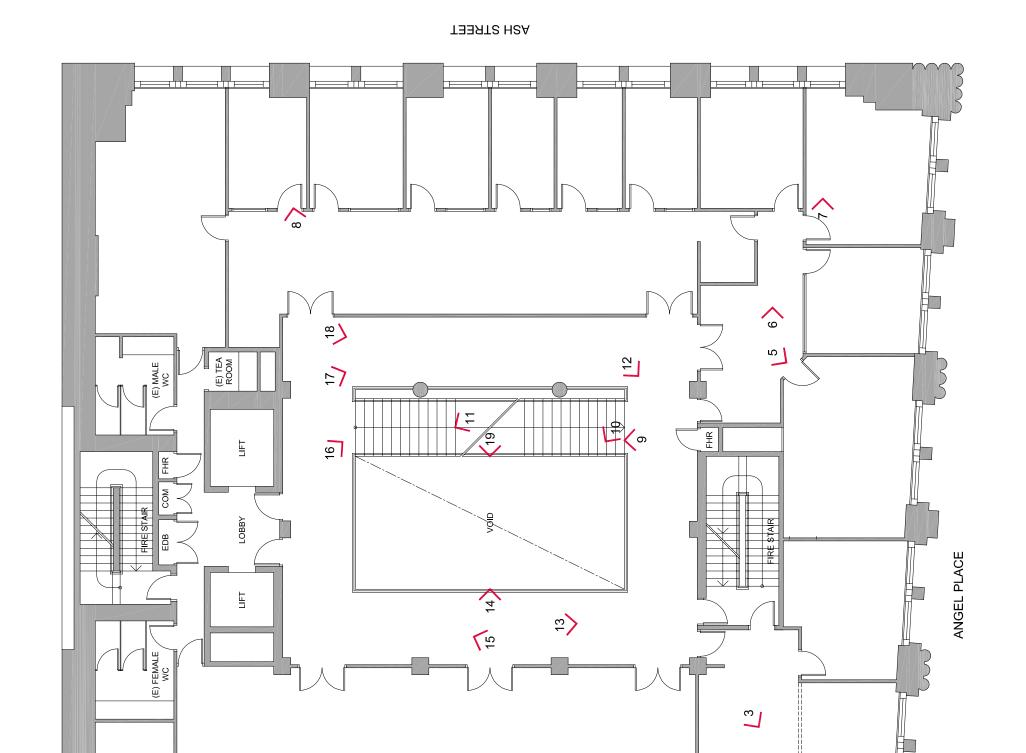
. . .

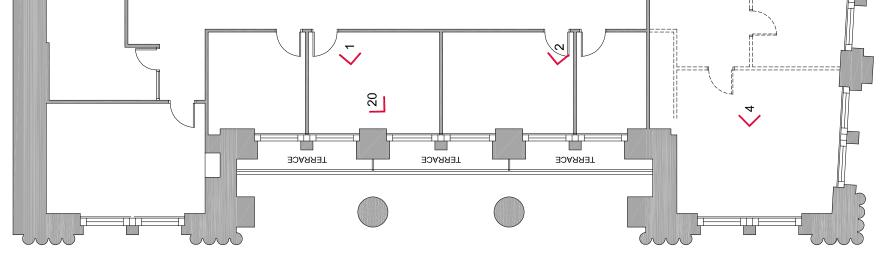
THIRD FLOOR DWG No. AP-07

ARCHIVAL PHOTOGRAPHY

350 GEORGE STREET, SYDNEY

E



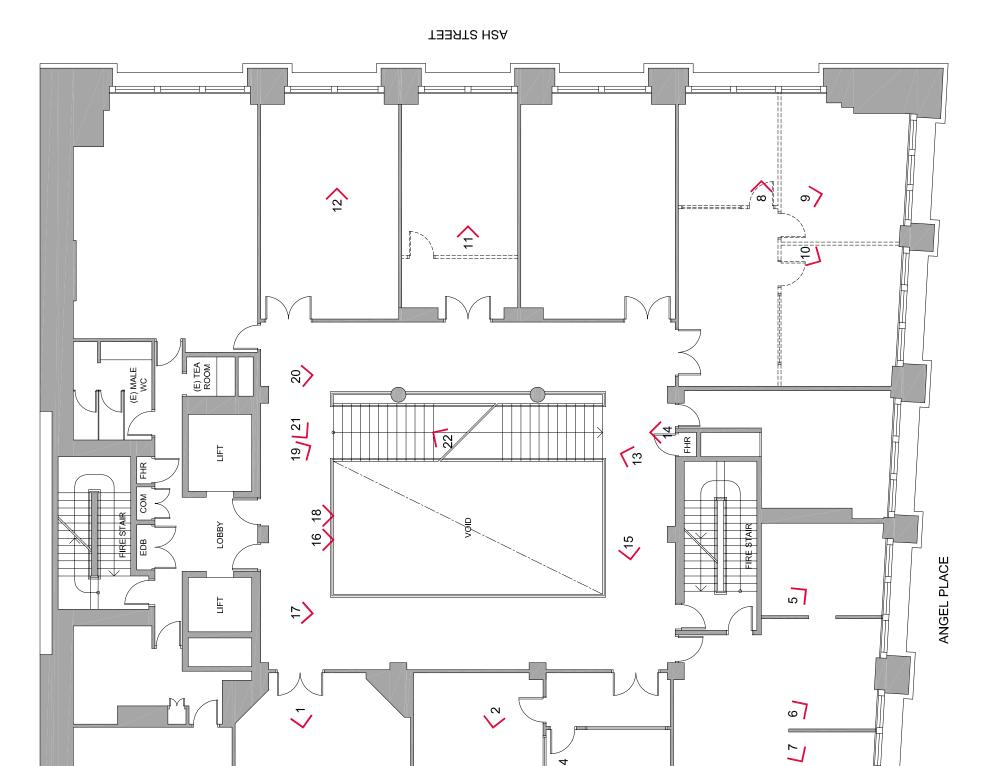


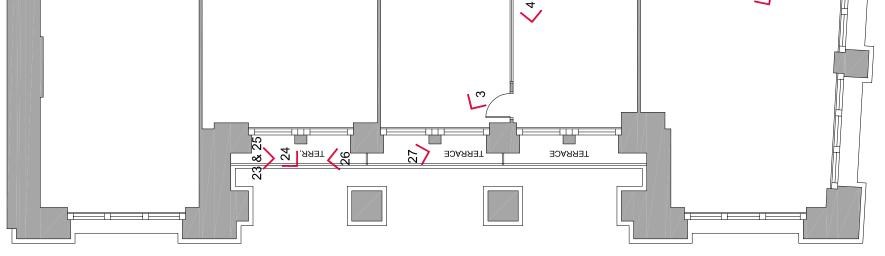
FOURTH FLOOR DWG No. AP-08

SALVAGED MATERIAL

350 GEORGE STREET, SYDNEY

E





.

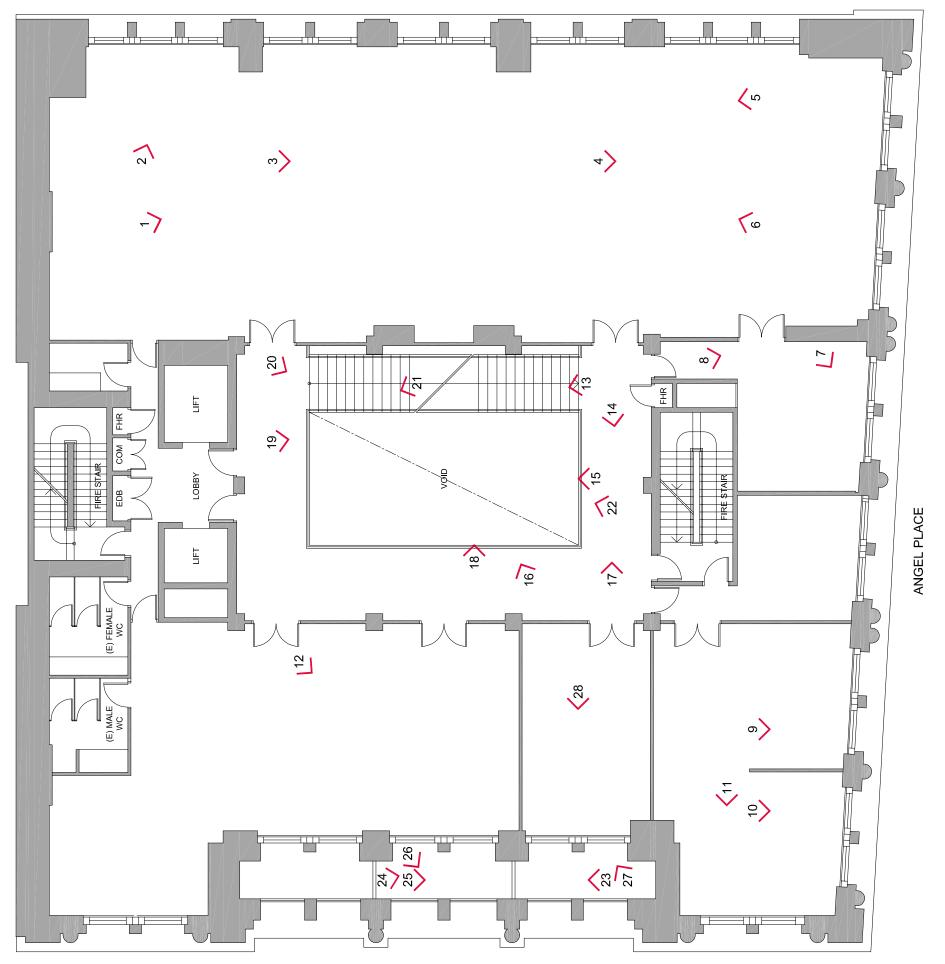
FIFTH FLOOR DWG No. AP-09

ARCHIVAL PHOTOGRAPHY

350 GEORGE STREET, SYDNEY

 \mathbf{E}

ТЭЭЯТС НСА

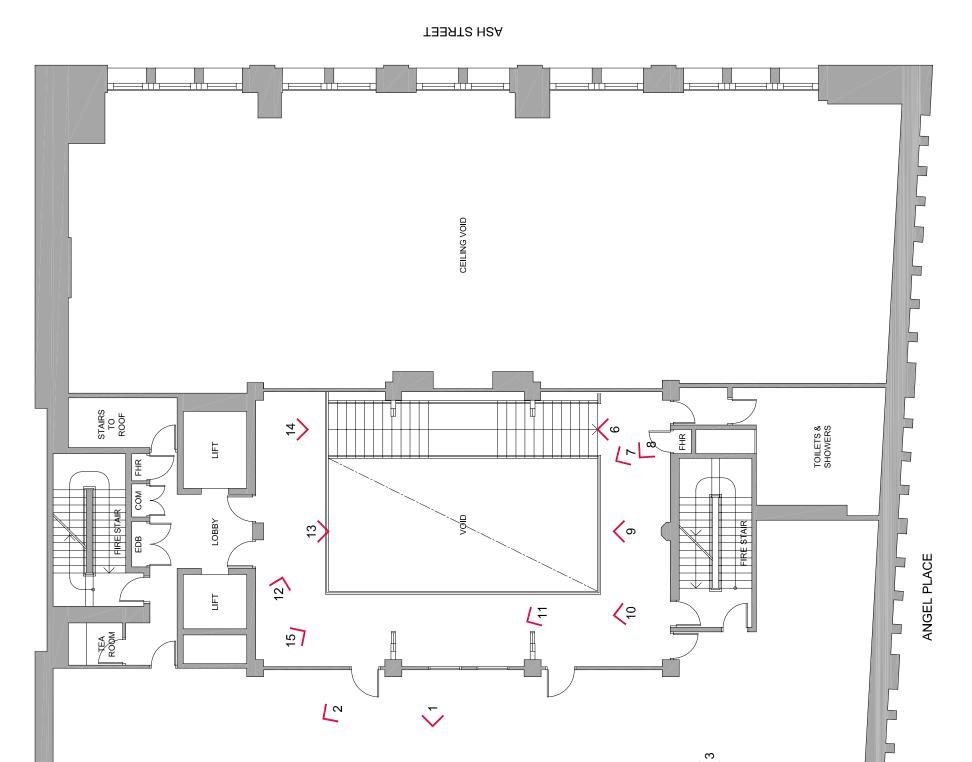


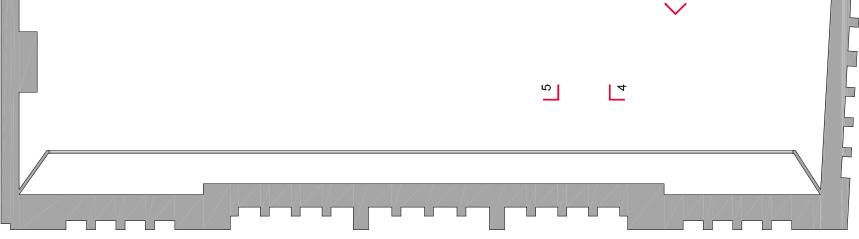
SIXTH FLOOR DWG No. AP-10

ARCHIVAL PHOTOGRAPHY

350 GEORGE STREET, SYDNEY

E





ATTACHMENT B – PHOTOGRAPHIC CATALOGUE SHEETS

Project		350 George Street, Sydr	ney		
Camera		Cannon E05 550D (EFS	15-85mm)		
Date Location		28 November 2011	Photographer Plan Reference	Cassandra Collins AP-01	
		Exterior			
Image	View	Description			
EX.01	SE	View south along George	Street of the George	Street façade and adjoining buildings.	
EX.02	SE	Detail, view south along George Street of the George Street façade and adjoining buildings.			
EX.03	E		et. The large bror	tages. Tenancies either side of mair nze statue 'Protection' by Vikto Tilgner	
EX.04	E	Lower section of the Geor Vikto Tilgner. Balconies o		etail of the bronze statue 'Protection' by	
EX.05	E	Upper section of the Gernard stonework.	eorge Street façade.	. Cornice detail, marble columns and	
EX.06	NE	North east corner of the b	uilding.		
EX.07	N	Recessed façade along George Street, trachyte and marble detailing. Squat columns with Romanesque capitals.			
EX.08	Е	Detail of pavement lights along George Street			
EX.09	E	Entrance to tenancy, stone steps to Ground floor level. Cast iron detail above entry door. Arched stonework opening.			
EX.10	E	Detail, main entrance on George Street. Mail boxes on the left hand side, arched stonework and polished trachyte detailing.			
EX.11	Е	Tenancy entrance, detail of squat column, polished trachyte with Romanesque capital.			
EX.12	NE	Street level access to tenancy below, previously Dymocks. Pavement lights covered over.			
EX.13	E	Looking up at the George street facade. Grand arch visible, window balconies also visible.			
EX.14	S	South along George Stree	et, original cast iron s	ignage on George Street façade.	
EX.15	-	Detail of cast iron tenancy signage on George Street façade.			
EX.16	-	View looking up at the window balconies from George Street, underside of Second floor balcony visible. Detailed cornice and rusticated stonework.			
EX.17	NE	Angel place laneway from George Street. Rusticated carved stonework with piers mounted with simple caps. Polished trachyte bases, cast iron railings to protect lower ground windows.			
EX.18	N	Detail of opening along Angel Lane into tenancy. Pavement light in the foreground, protective railing to Lower Ground.			
EX.19	N	Detail of the pavement lights, typical on Angel Lane and the protective railing to Lower Ground windows.			
EX.20	Ν	Looking down from street level to the Lower Ground pavement light well.			
EX.21	E	View down Angel Place fro	om George Street sh	nowing adjacent buildings.	
EX.22	Ν	View from Angel Place loc	king up at the façad	e. (southern perimetre of building).	
EX.23	W	View towards George Street from Angel Place. South west corner of the building.			

Project		350 George Street, Sydney				
Camera		Cannon E05 550D (EFS 15-85mm)				
Date		28 November 2011	Photographer	Cassandra Collins		
Locatio	n	Exterior	Plan Reference	AP-01		
Image	View	Description				
EX.24	Ν	South eastern corner of the	e building.			
EX.25	W	View from behind the building looking up towards George street along Angel Place. Building in context with neighbouring buildings.				
EX.26	E	View from the corner of As	h Street and Angel I	Place east along Angel Place.		
EX.27	NW	Corner of Angel Place and Street façade.	Ash Street. Rustic	cated stonework discontinues along Ash		
EX.28	NW	Entries along Ash Street. base. Emergency exit in th		çade is a light stonework with trachyte		
EX.29	W	Looking up at the eastern	façade (Ash Street)			
EX.30	W	Central access along Ash Street accommodates the Lower Ground tenancy.				
EX.31	NW	Detail of protective cast iron work along Ash Street.				
EX.32	S	View south along Ash Street showing the eastern façade and the relationship with the adjacent building.				
EX.33	W	View west along Angel place	ce towards George	Street. The building in context.		

Project		350 George Street, Sydney			
Camera Date		Cannon E05 550D (EFS 15-85mm)			
		28 November 2011	Photographer	Cassandra Collins	
Location		Basement	Plan Reference	AP-02	
Image	View	Description			
B.01	W	Internal circulation space	, concrete floor		
B.02	W	Basement store area, tow	vards George Street		
B.03	SW	Extruded terracotta brick above	s to arched openings	s. Pavement light well on George Street	
B.04	S	Looking up at the constonework painted over.		nt well above. Decorative rusticated	
B.05	Е	Hydraulic security gate al	oove.		
B.06	Е	Hydraulic security gate al	oove.		
B.07	S	Vaulted corridors.			
B.08	S	Pavement lights intact, or	riginal fabric revealed.		
B.09	Ν	Looking up the pavemen	t light well to George	Street.	
B.10	Ν	Looking up the pavemen	t light well to George	Street.	
B.11	W	Natural light beyond from	pavement light well o	on George Street. Storage area.	
B.12	S	Storage area, pavement	light in the backgrour	nd.	
B.13	Е	Internal circulation space	, vaulted corridors an	d concrete floor.	
B.14	Е	Fire control room, bricked	d in arched openings	on either side	
B.15	Ν	Looking up at the covere	d over pavement light	t well above.	
B.16	NE	Fire sprinkler tank.			
B.17	W	Storage area, looking towards George Street,			
B.18	W	Infilled pavement light well.			
B.19	W	Infilled pavement light well along George Street.			
B.20	-	Looking up into one of th	e infilled light wells al	ong the George Street perimetre.	
B.21	S	Bricked in vaulted arches	along Basement circ	culation space.	

Project		350 George Street, Sydr	пеу	
Camera	l	Cannon E05 550D (EFS	15-85mm)	
Date Location		28 November 2011	Photographer	Cassandra Collins
		Lower Ground	Plan Reference	AP-03
Image	View	ew Description		
LG.01	S		Street down to base	ment. Windows out to Angel Place.
LG.02	SE	Southern interior perimeter windows.	re, lightwells to Ang	el Place, decorative double sash timber
LG.03	S	Detail of decorative timbe Angel Place.	er windows with det	ailed timber panelling. Light wells from
LG.04	W	South western corner of pavement light. Original staircase.		Street level beyond. Infilled origina ces visible. Proposed location for new
LG.05	NE		ve column visible, as	e south western corner of the building. is original cornices now that suspended
LG.06	SE	Detail of window opening	to Angel Place and t	he lightwell. Pavement lights visible.
LG.07	NE	Detail of the original plaste	er cornice detail.	
LG.08	Е	Eastern view along centra	l circulation space.	
LG.09	NW	Stair entry from George Street level to Lower Ground via staircase.		
LG.10	W	Detail of infilled pavement	light well along Geo	rge Street perimetre.
LG.11	NW	View up staircase to Geor	rge Street, Previously	v Dymocks entry.
LG.12	S	General view south with s	uspended ceiling rer	noved to reveal services.
LG.13	SE	General view towards ea cornice detail visible.	astern perimetre.	Central decorative column and origina
LG.14	E		the entrance foyer o	e columns on the central Lower Ground n Ground Floor). Change of paint colour emoved.
LG.15	S	General view within the ce	entral circulation space	ce of the Lower Ground floor.
LG.16	E	View east up the centra Central stair leads to Grou		rative cast iron columns in foreground
LG.17	E	Detail of stair balustrade a	and column skirting a	ind cornice.
LG.18	W	General view in central c cornices.	circulation space, de	corative cast iron columns and origina
LG.19	Ν	Underside of stair leading up to Ground floor foyer.		
LG.20	E	Rear bi-fold security access doors to Ash Street, steep concrete stair access. Previous loading dock entry for tenant.		
LG.21	E	Timber windows to Ash Street, located either side of central bi-fold security door.		
LG.22	SE	General view along eas Suspended ceiling has be		netre showing access to Ash Street eals services.
LG.23	W	View from midway up sta detail as through out the k		back to the Lower Ground. Same stai

Project		350 George Street, Sydn	ey	
Camera		Cannon E05 550D (EFS 1	5-85mm)	
Date		28 November 2011	Photographer	Cassandra Collins
Location		Ground Floor	Plan Reference	AP-04
Image	View	Description		
GF.01	S	View from Ground Floor de	own stair to Lower (Ground.
GF.02	NE	View into tenancy, Ash Str and elaborate cornices on		g visible through windows. Marble piers nancies.
GF.03	NE	North eastern corner of the	e building. Marble pi	ers and elaborate cornices.
GF.04	E	in background. Extremely	/ decorative cornice	le of the building. Dark red marble dadc es, large Romanesque style column and ail tenancies on the Ground Floor.
GF.05	NW	Ugg Australia tenancy off arched windows to George		ark red marble piers, decorative timber
GF.06	SW	George Street entrance, streaks through it.	red marble piers,	the floors are white marble with grey
GF.07	SW		urniture under the tir	orge Street on the southern side of the mber arched windows. Dark red marble
GF.08	SE	Southern perimetre of the with red marble piers and		beauty salon. Timber arched windows
GF.09	S	View out to Angel Place from marble dado with black marble		etail of arched timber windows, dark rec
GF.10	SE	South eastern corner of bu	uilding interior. Deta	il of marble piers and elaborate cornice.
GF.11	W	Western view along interio	r perimetre, currentl	y a hair salon.
GF.12	NW	Column closest to the fire tenancies.	stair entry. Typical	cornice detail and capital to ground floor
GF.13	W	Fire stair entry from hair sa	lon.	
GF.14	NW	George Street entry to hair	salon tenancy.	
GF.15	Е	Curved wall detail in shop	tenancy with fire sta	ir in background. Marble piers visible.
GF.16	E	View from main George S above. Bronze cornice wit		towards central lobby. Coffered ceiling above each blind arch.
GF.17	NE	Concierge desk located i marble arch in entry.	n the north wester	n corner of the main lobby. Detail o
GF.18	SE			gh to main lobby. Decorative cast iror I view of main lobby and layout.
GF.19	E	Detail of grand central stair. Access to tenancies on either side of stair and access to Lower Ground behind and below. Marble stair, flooring, skirting and wall cladding all original.		
GF.20	SE	Fire stair access. Detailed cast iron ventilation grilles. Marble columns, piers, skirtings, flooring and wall cladding.		
GF.21	W	View towards George Str Cast iron decorative colum		tion, curved wall with red marble dado
GF.22	E	Tenancy door to suite from panels, typical throughout		y. Timber double doors with half glazed

Project		350 George Street, Sydi	ney	
Camera		Cannon E05 550D (EFS	15-85mm)	
Date Location		28 November 2011	Cassandra Collins	
		Ground Floor	Plan Reference	AP-04
Image	View	Description		·
GF.23	-	Looking up central full he		tive coloured glass on the ceiling. The runs the entire height of the building
GF.24	E	Looking towards the cern Eagles on the balustrad detailing the entire height	es, American detail	p to the decorative glass ceiling above ing. Marble and cast iron decorative
GF.25	W	Looking back from the ce skirting, walls and flooring		eorge Street. Red marble dado, marble
GF.26	W	Looking up at First floor atrium.	central circulation sp	ace. Arched partition walls enclose the
GF.27	SW			et, Bronze coffered ceiling with penden nedallions above each arch.
GF.28	W	Looking down from the ce	entral stair to the mai	in lobby on Ground Floor.
GF.29	E	Between ground and First Floor on the bifurcated staircase. Balustrade and newel wraps around decorative column.		
GF.30	W	View from central stair lar	iding down to south	western corner of main lobby.
GF.31	NW	Detail of balustrade wrap and marble details.	pped around central	stair column. Decorative timber, brase
GF.32	W	Looking up at the unde Brass and cast iron decor		ed stair wrapping around the column
GF.33	NW	View from central stair to	lift vestibule. Decora	tive brass, and cast detail to stairs.
GF.34	Ν	Detail of the plaques in th	e entrance lobby dire	ectly off George Street.
GF.35	NW	General view of the entral wall.	nce lobby directly off	George Street, plaques on the norther
GF.36	E	Lift vestibule off the cent with black marble skirting		oby, original red marble dado and piers red walls.
GF.37	W	Lift vestibule off the cent with black marble skirting		oby, original red marble dado and pier red walls.
GF.38	S	View from lift vestibule back towards central lobby. Original marble dado, piers, skirting and floors.		
GF.39	S	Detail view from lift vestibule back towards central lobby. Original marble dado, piers, skirting and floors.		
GF.40	S	Recessed façade entry along George Street. Polished trachyte bases and rusticated stonework.		
GF.41	Ν	Detail of the columns flan	king the recessed en	try on George Street.
GF.42	Ν	Detail of the postal box at	the main entry on G	eorge Street.

Project		350 George Street, Sy	dney	
Camera		Canon E05 550D (EFS	15-85mm)	
Date Location		28 November 2011	Photographer	Cassandra Collins
		First floor	Plan Reference	AP-05
Image	View	Description		
1F.01	S	· · · · · · · · · · · · · · · · · · ·	f the tenancies on the	first floor showing the inflled arches and
1F.02	SW			
1F.03	W	View from tenancy out t	o George Street. Glim	pse of the exterior central trachyte arch.
1F.04	SW	South western corner o	f the tenancy, column	details, original timber windows.
1F.05	Ν	Infilled arch separating decorative piers within t		central atrium circulation space. Origina
1F.06	SE			w casements incorporate air conditioning nt property on Angel Place visible.
1F.07	Ν	General internal view of timber framed window i		ce within the tenancy. The bays have or piers visible.
1F.08	W	View to first floor centra	l circulation space. St	air balustrade in the foreground.
1F.09	SW	View from stair to centra	al circulation space (ar	ound atrium).
1F.10	S	Top of the bifurcated st partitioned in.	air, detail of the centra	al piers and decorative arches. Tenancy
1F.11	SW	Illustrates the stair layo level.	out and central decora	ative piers and arches, exclusive to this
1F.12	Ν	Looking down at the foreground.	bifurcated stair, pie	er and arch decoration, newel in the
1F.13	W			ation space. Double, half glazed timbe enancies on each level. Fire stair entry
1F.14	SW			nd the central circulation space. Detail o s. Red marble dado and marble skirting:
1F.15	E	Looking back at the bifurcated staircase to first floor and the relationship with the stair leading to the second floor (typical from here on).		
1F.16	Е	Looking up at the steel framework supporting the floor around the central atrium space. Decorative bronze/cast iron detailing over.		
1F.17	NE	Access to sanitary facilities and lifts.		
1F.18	S	Looking up the stair leading to the second floor. Leads directly to the fire stair.		
1F.19	NE	Detail of the stair balust	rade.	
1F.20	W	Detail of the decorative	cast iron work, part of	the central stair.

Project		350 George Street, Sy	dney			
Camera		Cannon E05 550D (EF	S 15-85mm)			
Date Location		28 November 2011 Photographer Cassandra Collins				
		Second floor	Plan Reference	AP-06		
Image	View	Description				
2F.01	NE	Typical bathroom layout	and fittings throughou	ıt.		
2F.02	SE	Timber, double hung ca floor to ceiling.	asement windows with	n timber panelling between. Full height		
2F.03	SE			of the Protection statue dominates view or original plaster and cornice work.		
2F.04	SE	South eastern corner of	the tenancy. Adjacen	t tenancy on Angel Place visible.		
2F.05	SE	Floor to ceiling timber Adjacent to Angel Place		with concealed air conditioning units stail on the columns		
2F.06	W	View back through tena	ncy towards George S	Street, contemporary fit out.		
2F.07	SE	South eastern corner of	the building, plaster w	vall detail.		
2F.08	E	General view of tenanc packed in by contempo		n Street, timber floor to ceiling windows		
2F.09	SE	General view of tenanc packed in by contempo		n Street, timber floor to ceiling windows		
2F.10	S	Detail of the fire stair door, typical on each level. Timber doors, with half glazed panels and a highlight sash above.				
2F.11	E	Circulation space around the atrium on the second level. Red marble dado and black marble skirting typical. Elaborate cornices and piers evident. Exposed decorative steel structure of the stair case above.				
2F.12	E	View down to the stair Ground, First and Seco		e bifurcated layout of the stair betweer		
2F.13	NE	Internal central circulation	on space, red marble c	lados, black marble skirtings, stair detail		
2F.14	E	Double timber, half par Stair detail.	nel glazed door to ter	nancy, one single fixed highlight above		
2F.15	S	View from bottom of st internal piers and cornic	•	fire doors at top of stairs. Detail of the llustrade and newels.		
2F.16	E	Detail of the pier and c balustrade to the pier.	apital and cornice, typ	pical to the central atrium. Fixing of the		
2F.17	NW	View from tenancy out t windows – floor to ceilin		ag pole visible, double hung timber sash		
2F.18	S	View from the second the balustrade under the ce		glass light landing, decorative cast iror		
2F.19	S	View up the George Street façade, polished marble columns with the Romanesque capitals. Glass light landing on the fifth floor visible.				
2F.20	SW	Back view of the Protection statue on the George Street façade				
2F.21	NW	Detail of perforated grille	e on the window balco	ny.		
2F.22	W	Lift vestibule on second	floor.			
2F.23	W	Interior lift fitout, marble	timber and bronze.			

Project 350 George Street, Sydney				
Camera Cannon E05 550D (EFS 15-85mm)				
Date		28 November 2011	Photographer	Cassandra Collins
Location	ו	Second floor	Plan Reference	AP-06
Image View Des		Description		
2F.24	-	View of the lift interior ceiling, decorative glazing.		

Project		350 George Street, Syd	dney	
Camera		Cannon E05 550D (EFS	6 15-85mm)	
Date Location		28 November 2011	Photographer	Cassandra Collins
		Third floor	Plan Reference	AP-07
Image	View	Description	•	
3F.01	W	View from within a tenar	Double hung, timber	eorge Street perimeter. Decorative cas , floor to ceiling windows to access the orge Street frontage.
3F.02	W	Detail of view from tenar	ncy, exterior balustrad	e and polished marble column visible.
3F.03	SW	South western corner of sashes. Air conditioning		ber panels and windows, double hung g.
3F.04	W	Detail of timber panels a in panelling. View to Ge		nung sashes. Air conditioning concealed
3F.05	S	From tenancy out to A ceiling.	ngel Place, timber v	vindows with contemporary suspended
3F.06	E	General view of tenancy	fitout.	
3F.07	E	South eastern corner of the building interior, decorative plasterwork to the corner building structure.		
3F.08	E	Partitioned tenancies se Typical office layout.	parating timber pane	lling on the Ash street interior elevation
3F.09	Ν	View down the stair, lift I	obby and sanitary fac	ilities in the centre background.
3F.10	NW	Detail of newel on stair.		
3F.11	NW	View down to the secon	d level landing infilled	piers and arches from stair.
3F.12	SW	One tenancy door and glazed doors with decor		ard on the third floor, timber, half pane
3F.13	S	Pair of timber doors to fi	re stair and tenancy w	rith fixed glazed highlight above.
3F.14	Е	View up the central stair	and atrium, decorativ	e glazed ceiling.
3F.15	NNE	Detail of the marbles us with grey veined floor.	sed typically througho	ut, red dado, black skirting and a white
3F.16	SE	View up stair, decorative	e piers and cornices. E	Balustrade detail.
3F.17	S	Typical eastern and western internal elevation off the central atrium, red marble dado with black marble skirting.		
3F.18	S	View from the internal corridor, staircase hugging the decorative piers, shows relationships of the central piers with the staircase. Pendant lights visible.		
3F.19	W			ne western internal elevation adjacent to inue. Detail of the internal square piers.
3F.20	SW	View from tenancy out and the cast iron decora		ny, back of the Protection stature visibl

Project		350 George Street, Sydn	ley		
Camera		Cannon E05 550D (EFS -	15-85mm)		
Date		28 November 2011 Photographer Cassandra Collins			
Location		Forth floor	Plan Reference	AP-08	
Image	View	Description		•	
4F.01	W	· · ·	George Street, large	rusticated trachyte arch visible.	
4F.02	W	View from tenancy out to floor to ceiling windows –		rusticated trachyte arch visible. Timber dow balcony.	
4F.03	NW	View through George Stre balustrade. The large trac		window balcony, detail of the cast iror	
4F.04	W	View from tenancy out to floor to ceiling windows –		rusticated trachyte arch visible. Timber dow balcony.	
4F.05	NW	View from tenancy out to ceiling set back from the c		the trachyte arches visible. Suspended	
4F.06	SE	View from tenancy out to	Angel Place, top of t	he trachyte arches visible.	
4F.07	SW	South western corner of windows, trachyte arches		r, timber panelling on walls with timbe ough windows.	
4F.08	E	View from tenancy out to intricate timber panelling o		prickwork arches visible on this façade	
4F.09	SE	South eastern corner of the tenancy, timber panelling on window and wall surrounding windows, arched to accompany trachyte arch to Angel Place.			
4F.10	S	View from tenancy out to Angel Place, top of the trachyte arches visible. Suspended ceiling set back from the original cornice.			
4F.11	E	View from tenancy out to Ash Street, light brickwork arches visible on this façade, intricate timber panelling on wall and windows. Contemporary fitout. Original plaster wall detail.			
4F.12	E			prickwork arches visible on this façade s. Contemporary fit out. Original plaste	
4F.13	NW	View down the central atri	um stair.		
4F.14	-	Looking up at the undersid	de of the atrium circu	ulation platform.	
4F.15	S	Timber doors to tenancies	, decorative marble	interior.	
4F.16	S	General view across atriur	n void.		
4F.17	S	Detail of the central atrium	balustrade.		
4F.18	S	Looking up at the decorat	ive glazed ceiling ab	ove the central atrium space.	
4F.19	SW	Stair balustrade, pier and	cornice detail.		
4F.20	S	Internal elevation of partition	oned off tenancy from	n the central atrium space.	
4F.21	SW	Stair balustrade detail.			
4F.22	SW	Detail of stair connections and structure or the underside of the stair. Pier and cornice detail, sconce detail.			
4F.23	S	Window balcony on Geor Romanesque capitals visik		ve cast iron balustrade and partitioning	
4F.24	S	Looking down at George	Street helow, halcor	ny lights on second floor visible as is the	

Project		350 George Street, Sydney			
Camera		Cannon E05 550D (EFS 1	non E05 550D (EFS 15-85mm)		
Date		28 November 2011	Photographer	Cassandra Collins	
Locatio	n	Forth floor	loor Plan Reference AP-08		
Image	View	Description			
4F.25	S	Looking up at the balcony	light above, the deta	ail of the rusticated stonework detail.	
4F.26	N	Window balcony balustrade, junction with major structural exterior wall. Romanesque capital detail.			
4F.27	S	Smooth and rusticated t opening.	Smooth and rusticated trachyte on the George Street façade, Detail of window opening.		

Project		350 George Street, Sydn	ey		
Camera	l	Cannon E05 550D (EFS 1	15-85mm)		
Date Location		28 November 2011 Photographer Cassandra Collins			
		Fifth floor	Plan Reference	AP-09	
Image	View	Description			
5F.01	S			uth eastern corner of the fifth floor. Full sh Street elevation.	
5F.02	E	Ash Street internal elev Decorative dado and wall		plaster work on piers and cornices.	
5F.03	S	Looking up at the light fitti	ngs, pendents and t	he ceiling rose.	
5F.04	S	General view of the renov height floor to ceiling timbe		uth eastern corner of the fifth floor. Full sh Street elevation.	
5F.05	N	space with the ballroom.	Decorative plaster w ed arch. Double do	evation connecting the atrium circulation ork on piers. Row of pendant lights with ors, (timber with half panel glazed and a	
5F.06	N	Overall view of the Ash Str of pendant lights with ceilir		n, decorative plaster work on piers. Row	
5F.07	SW	View from tenancy out to A	Angel Place. Origina	al timber windows and panelling.	
5F.08	S	Double doors through to b	allroom space.		
5F.09	S	Refurbished contemporary	/ tenancy, original tir	mber windows.	
5F.10	S	Refurbished contemporary	/ tenancy, original tir	mber windows.	
5F.11	W	Refurbished contemporar Street.	y tenancy, original	timber windows. View out to George	
5F.12	SW	Tenancy, George Street windows.	façade visible in	background. Floor to ceiling timber	
5F.13	Ν	Looking down the central	stair.		
5F.14	W	Southern internal elevation	n of the central atriur	n space.	
5F.15	Ν	Looking up at the decoration	ive coloured glass c	eiling above.	
5F.16	NE	Central atrium stair adjace the sixth floor.	ent to the double he	ight space of the ballroom leading up to	
5F.17	Е	Double timber doors leadi	ng to the ballroom.		
5F.18	Е	Looking down the central	stair void to the Gro	und foyer below.	
5F.19	S	Looking up the central sta double height ballroom on		bove, the two flights are adjacent to the e wall.	
5F.20	SW	Looking up at the decorative glazed ceiling above the central atrium space.			
5F.21	NW	Single doors leading to the sanitary facilities and the lift vestibule at the northern end of the building.			
5F.22	NE	View up to the decorative ceiling above and the support arches.			
5F.23	Ν	Fifth floor balcony window George Street façade.	w, glass light landin	g. Uppermost balcony window on the	
5F.24	S	Floor to ceiling windows t rusticated trachyte on the		he window balcony. Both smooth and	

Project		350 George Street, Sydney				
Camera		Cannon E05 550D (EFS 15-85mm)				
Date		28 November 2011	Photographer	Cassandra Collins		
Location		Fifth floor	Plan Reference	AP-09		
Image	View	Description				
5F.25	S	Detail of the glass light landing to the window balcony.				
5F.26	SW	View from the window balcony on the George Street façade. Detail of the piers to the façade and the plain steel balustrade.				
5F.27	NE	Window opening to the tenancy adjacent to the window balcony. Frame detail.				
5F.28	W	View from the tenancy out towards George Street.				

Project Camera		350 George Street, Sydney Cannon E05 550D (EFS 15-85mm)				
						Date
Location		Sixth floor	Plan Reference	AP-10		
Image	View	Description				
6F.01	W	General view of tenancy adjacent to George Street elevation.				
6F.02	NW	General view of tenancy adjacent to George Street elevation.				
6F.03	W	General view of tenancy adjacent to George Street elevation.				
6F.04	NW	View through blinds to the parapet on George Street.				
6F.05	SW	View through blinds to the parapet on George Street.				
6F.06	N	View from the top of stair, detail of the structural arches that support the decorative ceiling.				
6F.07	NW	Looking up at the decorative ceiling and the support arches.				
6F.08	NW	Internal circulation space on the sixth floor.				
6F.09	Ν	Detail of the decorative glass ceiling above.				
6F.10	Ν	Timber door to access tenancy, decorative support arches for ceiling.				
6F.11	NW	Openings made from the central circulation space to tenancy spaces.				
6F.12	Е	Upper most extent of the central stair, lift vestibule to the left.				
6F.13	S	Detail of the decorative glazed ceiling above the central atrium and the associated support structure.				
6F.14	S	Detail of the decorative metal work on the support structure for the glazed ceiling.				
6F.15	SE	General view of the support structure for the glazed ceiling.				

ATTACHMENT C – THUMBNAIL IMAGE SHEETS





350GEORGE_EX.2.CR2



350GEORGE_EX.3.CR2



350GEORGE_EX.4.CR2



350GEORGE_EX.5.CR2



350GEORGE_EX.6.CR2

350GEORGE_EX.1.CR2



350GEORGE_EX.7.CR2









350GEORGE_EX.12.CR2



350GEORGE_EX.13.CR2



350GEORGE_EX.14.CR2









350GEORGE_EX.18.CR2





350GEORGE_EX.21.CR2





350GEORGE_EX.23.CR2 350GEORGE_EX.24.CR2







350GEORGE_EX.31.CR2













350GEORGE_EX.27.CR2 350GEORGE_EX.28.CR2 350GEORGE_EX.29.CR2 350GEORGE_EX.30.CR2



Societe Gen- 350 George St- Archival Photographic Record - 02 Basement





350GEORGE_B.2.CR2



350GEORGE_B.3.CR2







350GEORGE_B.5.CR2



350GEORGE_B.6.CR2







350GEORGE_B.9.CR2



350GEORGE_B.10.CR2





350GEORGE_B.12.CR2



350GEORGE_B.13.CR2





350GEORGE_B.20.CR2



350GEORGE_B.14.CR2 350GEORGE_B.15.CR2





350GEORGE_B.17.CR2



350GEORGE_B.18.CR2



350GEORGE_B.19.CR2



350GEORGE_B.21.CR2



350GEORGE_LG.1.CR2



350GEORGE_LG.2.CR2

350GEORGE_LG.3.CR2





350GEORGE_LG.4.CR2 350GEORGE_LG.5.CR2



350GEORGE_LG.6.CR2



350GEORGE_LG.7.CR2



350GEORGE_LG.8.CR2











350GEORGE_LG.12.C...





350GEORGE_LG.17.C... 350GEORGE_LG.18.C...











350GEORGE_LG.19.C...











350GEORGE_LG.20.C... 350GEORGE_LG.21.C... 350GEORGE_LG.22.C... 350GEORGE_LG.23.C...

Societe Gen- 350 George St- Archival Photographic Record - 04 Ground



350GEORGE_GF.2.CR2



350GEORGE_GF.3.CR2



350GEORGE_GF.4.CR2



350GEORGE_GF.5.CR2



350GEORGE_GF.9.CR2 350GEORGE_GF.10.C... 350GEORGE_GF.11.C...





350GEORGE_GF.12.C...



350GEORGE_GF.13.C...



350GEORGE_GF.8.CR2





350GEORGE_GF.14.C... 350GEORGE_GF.15.C... 350GEORGE_GF.16.C... 350GEORGE_GF.17.C... 350GEORGE_GF.18.C...







350GEORGE_GF.19.C...





350GEORGE_GF.20.C... 350GEORGE_GF.21.C... 350GEORGE_GF.22.C...







350GEORGE_GF.24.C...











350GEORGE_GF.35.C...





350GEORGE_GF.36.C...





350GEORGE_GF.31.C... 350GEORGE_GF.32.C... 350GEORGE_GF.33.C... 350GEORGE_GF.34.C...

350GEORGE_GF.27.C... 350GEORGE_GF.28.C... 350GEORGE_GF.29.C... 350GEORGE_GF.30.C...







Societe Gen- 350 George St- Archival Photographic Record - 04 Ground





350GEORGE_GF.38.C...









350GEORGE_GF.39.C... 350GEORGE_GF.40.C... 350GEORGE_GF.41.C... 350GEORGE_GF.42.C...

350GEORGE_GF.37.C...

Societe Gen- 350 George St- Archival Photographic Record - 05 First Floor





350GEORGE_1F.2.CR2



350GEORGE_1F.3.CR2



350GEORGE_1F.4.CR2















350GEORGE_1F.8.CR2 350GEORGE_1F.9.CR2 350GEORGE_1F.10.C... 350GEORGE_1F.11.C...



350GEORGE__1F.12.C...



350GEORGE_1F.13.C...





350GEORGE_1F.15.C... 350GEORGE_1F.16.C...







350GEORGE_1F.17.C... 350GEORGE_1F.18.C...



350GEORGE_1F.19.C...



350GEORGE__1F.14.C...



Societe Gen- 350 George St- Archival Photographic Record - 06 Second Floor











350GEORGE_2F.6.CR2

350GEORGE_2F.5.CR2













350GEORGE_2F.11.C...



350GEORGE_2F.12.C...







350GEORGE_2F.14.C... 350GEORGE_2F.15.C... 350GEORGE_2F.16.C... 350GEORGE_2F.17.C... 350GEORGE_2F.18.C...





350GEORGE_2F.22.C... 350GEORGE_2F.23.C... 350GEORGE_2F.24.C...









350GEORGE_2F.19.C... 350GEORGE_2F.20.C...





350GEORGE_2F.21.C...









Societe Gen- 350 George St- Archival Photographic Record - 07 Third Floor



350GEORGE_3F.1.CR2











350GEORGE_3F.6.CR2











350GEORGE_3F.12.CR2







350GEORGE_3F.15.CR2



350GEORGE_3F.16.CR2



350GEORGE_3F.17.CR2



350GEORGE_3F.18.CR2



350GEORGE_3F.19.CR2



350GEORGE_3F.20.CR2





350GEORGE_4F.1.CR2 350GEORGE_4F.2.CR2









350GEORGE_4F.6.CR2











350GEORGE_4F.11.C...



350GEORGE_4F.12.C...



350GEORGE_4F.14.C...

350GEORGE_4F.13.C...



350GEORGE_4F.15.C...



350GEORGE_4F.10.C...





350GEORGE_4F.17.C... 350GEORGE_4F.18.C...



350GEORGE_4F.19.C... 350GEORGE_4F.20.C...











350GEORGE_4F.23.C... 350GEORGE_4F.24.C...

Tanner Architects - December 2011





350GEORGE_4F.25.C... 350GEORGE_4F.26.C... 350GEORGE_4F.27.C...

















350GEORGE_5F.1.CR2

350GEORGE_5F.2.CR2

350GEORGE_5F.3.CR2

350GEORGE_5F.4.CR2

350GEORGE_5F.5.CR2

350GEORGE_5F.6.CR2





350GEORGE_5F.8.CR2



350GEORGE_5F.9.CR2 350GEORGE_5F.10.CR2 350GEORGE_5F.11.CR2






350GEORGE_5F.12.CR2



350GEORGE_5F.13.CR2





350GEORGE_5F.14.CR2



350GEORGE_5F.15.CR2







350GEORGE_5F.18.CR2



350GEORGE_5F.19.CR2



350GEORGE_5F.25.CR2









350GEORGE_5F.22.CR2 350GEORGE_5F.23.CR2 350GEORGE_5F.24.CR2



350GEORGE_5F.26.CR2





Societe Gen- 350 George St- Archival Photographic Record - 10 Sixth Floor







350GEORGE_6F.3.CR2



350GEORGE_6F.4.CR2



350GEORGE_6F.5.CR2











350GEORGE_6F.10.CR2 350GEORGE_6F.11.CR2 350GEORGE_6F.12.CR2



350GEORGE_6F.13.CR2



350GEORGE_6F.14.CR2



350GEORGE_6F.15.CR2

ATTACHMENT D – SELECTION OF IMAGE SHEETS



350GEORGE_EX.1.CR2



350GEORGE_EX.2.CR2



350GEORGE_EX.3.CR2



350GEORGE_EX.4.CR2



350GEORGE_EX.5.CR2



350GEORGE_EX.6.CR2



350GEORGE_EX.7.CR2




350GEORGE_EX.9.CR2



350GEORGE_EX.11.CR2



350GEORGE_EX.8.CR2



350GEORGE_EX.10.CR2



350GEORGE_EX.12.CR2



350GEORGE_EX.13.CR2



350GEORGE_EX.14.CR2



350GEORGE_EX.15.CR2



350GEORGE_EX.16.CR2



350GEORGE_EX.17.CR2




350GEORGE_EX.18.CR2



350GEORGE_EX.19.CR2



350GEORGE_EX.20.CR2



350GEORGE_EX.21.CR2



350GEORGE_EX.23.CR2



350GEORGE_EX.22.CR2



350GEORGE_EX.24.CR2



350GEORGE_EX.25.CR2



350GEORGE_EX.26.CR2



350GEORGE_EX.27.CR2



350GEORGE_EX.28.CR2



350GEORGE_EX.29.CR2



350GEORGE_EX.30.CR2



350GEORGE_EX.31.CR2



350GEORGE_EX.32.CR2



350GEORGE_EX.33.CR2



350GEORGE_B.1.CR2



350GEORGE_B.3.CR2



350GEORGE_B.5.CR2



350GEORGE_B.2.CR2



350GEORGE_B.4.CR2



350GEORGE_B.6.CR2



350GEORGE_B.7.CR2



350GEORGE_B.8.CR2



350GEORGE_B.9.CR2



350GEORGE_B.11.CR2



350GEORGE_B.10.CR2



350GEORGE_B.12.CR2



350GEORGE_B.13.CR2



350GEORGE_B.14.CR2



350GEORGE_B.15.CR2



350GEORGE_B.16.CR2



350GEORGE_B.17.CR2



350GEORGE_B.18.CR2



350GEORGE_B.19.CR2



350GEORGE_B.20.CR2



350GEORGE_B.21.CR2



350GEORGE_LG.1.CR2



350GEORGE_LG.2.CR2



350GEORGE_LG.3.CR2



350GEORGE_LG.4.CR2



350GEORGE_LG.5.CR2



350GEORGE_LG.6.CR2



350GEORGE_LG.7.CR2



350GEORGE_LG.8.CR2



350GEORGE_LG.9.CR2



350GEORGE_LG.10.CR2



350GEORGE_LG.11.CR2



350GEORGE_LG.12.CR2



350GEORGE_LG.13.CR2



350GEORGE_LG.15.CR2



350GEORGE_LG.17.CR2



350GEORGE_LG.14.CR2



350GEORGE_LG.16.CR2



350GEORGE_LG.18.CR2



350GEORGE_LG.19.CR2



350GEORGE_LG.20.CR2



350GEORGE_LG.21.CR2



350GEORGE_LG.22.CR2



350GEORGE_LG.23.CR2



350GEORGE_GF.1.CR2



350GEORGE_GF.3.CR2




350GEORGE_GF.5.CR2



350GEORGE_GF.2.CR2



350GEORGE_GF.4.CR2



350GEORGE_GF.6.CR2



350GEORGE_GF.7.CR2



350GEORGE_GF.9.CR2



350GEORGE_GF.11.CR2



350GEORGE_GF.8.CR2




350GEORGE_GF.10.CR2



350GEORGE_GF.12.CR2



350GEORGE_GF.13.CR2



350GEORGE_GF.15.CR2



350GEORGE_GF.17.CR2



350GEORGE_GF.14.CR2



350GEORGE_GF.16.CR2



350GEORGE_GF.18.CR2



350GEORGE_GF.19.CR2



350GEORGE_GF.21.CR2



350GEORGE_GF.23.CR2




350GEORGE_GF.20.CR2



350GEORGE_GF.22.CR2



350GEORGE_GF.24.CR2



350GEORGE_GF.25.CR2



350GEORGE_GF.26.CR2



350GEORGE_GF.27.CR2



350GEORGE_GF.29.CR2



350GEORGE_GF.28.CR2



350GEORGE_GF.30.CR2



350GEORGE_GF.31.CR2



350GEORGE_GF.33.CR2



350GEORGE_GF.35.CR2



350GEORGE_GF.32.CR2



350GEORGE_GF.34.CR2



350GEORGE_GF.36.CR2



350GEORGE_GF.37.CR2



350GEORGE_GF.39.CR2



350GEORGE_GF.41.CR2



350GEORGE_GF.38.CR2



350GEORGE_GF.40.CR2



350GEORGE_GF.42.CR2



350GEORGE_1F.1.CR2



350GEORGE_1F.2.CR2



350GEORGE_1F.3.CR2



350GEORGE_1F.5.CR2



350GEORGE_1F.4.CR2



350GEORGE_1F.6.CR2



350GEORGE_1F.7.CR2



350GEORGE_1F.8.CR2



350GEORGE_1F.9.CR2



350GEORGE_1F.10.CR2



350GEORGE_1F.11.CR2



350GEORGE_1F.12.CR2



350GEORGE_1F.13.CR2




350GEORGE_1F.14.CR2



350GEORGE_1F.15.CR2



350GEORGE_1F.16.CR2



350GEORGE_1F.17.CR2



350GEORGE_1F.18.CR2



350GEORGE_1F.19.CR2



350GEORGE_1F.20.CR2



350GEORGE_2F.1.CR2



350GEORGE_2F.2.CR2



350GEORGE_2F.3.CR2



350GEORGE_2F.4.CR2



350GEORGE_2F.5.CR2



350GEORGE_2F.6.CR2



350GEORGE_2F.7.CR2



350GEORGE_2F.8.CR2



350GEORGE_2F.9.CR2



350GEORGE_2F.10.CR2



350GEORGE_2F.11.CR2



350GEORGE_2F.12.CR2



350GEORGE_2F.13.CR2



350GEORGE_2F.15.CR2




350GEORGE_2F.17.CR2



350GEORGE_2F.14.CR2



350GEORGE_2F.16.CR2



350GEORGE_2F.18.CR2



350GEORGE_2F.19.CR2



350GEORGE_2F.20.CR2



350GEORGE_2F.21.CR2



350GEORGE_2F.23.CR2



350GEORGE_2F.22.CR2



350GEORGE_2F.24.CR2



350GEORGE_3F.1.CR2



350GEORGE_3F.2.CR2



350GEORGE_3F.3.CR2



350GEORGE_3F.4.CR2



350GEORGE_3F.5.CR2



350GEORGE_3F.6.CR2



350GEORGE_3F.7.CR2



350GEORGE_3F.8.CR2



350GEORGE_3F.9.CR2



350GEORGE_3F.10.CR2



350GEORGE_3F.11.CR2



350GEORGE_3F.12.CR2



350GEORGE_3F.13.CR2



350GEORGE_3F.15.CR2



350GEORGE_3F.17.CR2



350GEORGE_3F.14.CR2



350GEORGE_3F.16.CR2



350GEORGE_3F.18.CR2



350GEORGE_3F.19.CR2



350GEORGE_3F.20.CR2



350GEORGE_4F.1.CR2



350GEORGE_4F.2.CR2



350GEORGE_4F.3.CR2



350GEORGE_4F.5.CR2



350GEORGE_4F.4.CR2



350GEORGE_4F.6.CR2



350GEORGE_4F.7.CR2



350GEORGE_4F.8.CR2



350GEORGE_4F.9.CR2



350GEORGE_4F.11.CR2



350GEORGE_4F.10.CR2



350GEORGE_4F.12.CR2



350GEORGE_4F.13.CR2



350GEORGE_4F.14.CR2



350GEORGE_4F.15.CR2



350GEORGE_4F.17.CR2



350GEORGE_4F.16.CR2



350GEORGE_4F.18.CR2



350GEORGE_4F.19.CR2



350GEORGE_4F.20.CR2



350GEORGE_4F.21.CR2



350GEORGE_4F.22.CR2



350GEORGE_4F.23.CR2




350GEORGE_4F.24.CR2



350GEORGE_4F.25.CR2



350GEORGE_4F.26.CR2



350GEORGE_4F.27.CR2



350GEORGE_5F.1.CR2



350GEORGE_5F.2.CR2



350GEORGE_5F.3.CR2



350GEORGE_5F.4.CR2




350GEORGE_5F.5.CR2




350GEORGE_5F.6.CR2



350GEORGE_5F.7.CR2



350GEORGE_5F.9.CR2



350GEORGE_5F.11.CR2



350GEORGE_5F.8.CR2



350GEORGE_5F.10.CR2



350GEORGE_5F.12.CR2



350GEORGE_5F.13.CR2




350GEORGE_5F.14.CR2



350GEORGE_5F.15.CR2




350GEORGE_5F.16.CR2



350GEORGE_5F.17.CR2



350GEORGE_5F.18.CR2



350GEORGE_5F.19.CR2



350GEORGE_5F.20.CR2



350GEORGE_5F.21.CR2



350GEORGE_5F.23.CR2



350GEORGE_5F.22.CR2



350GEORGE_5F.24.CR2



350GEORGE_5F.25.CR2



350GEORGE_5F.27.CR2




350GEORGE_5F.26.CR2



350GEORGE_5F.28.CR2



350GEORGE_6F.1.CR2



350GEORGE_6F.2.CR2



350GEORGE_6F.3.CR2



350GEORGE_6F.5.CR2



350GEORGE_6F.4.CR2



350GEORGE_6F.6.CR2



350GEORGE_6F.7.CR2



350GEORGE_6F.8.CR2



350GEORGE_6F.9.CR2



350GEORGE_6F.11.CR2



350GEORGE_6F.10.CR2



350GEORGE_6F.12.CR2



350GEORGE_6F.13.CR2



350GEORGE_6F.14.CR2



350GEORGE_6F.15.CR2