Fees and charges

Pricing methodology

Council will charge a range of fees in 2023/24, as detailed within the Schedule of Fees and Charges section of this plan.

The legislative basis for these fees may be found in Section 608 of the *Local Government Act 1993*, which provides that council may charge and recover an approved fee for any service it provides, including the following:

- supplying a service, product or commodity
- giving information
- providing a service in connection with the exercise of Council's regulatory functions, including receiving an application for approval, granting an approval, making an inspection and issuing a certificate; and
- allowing admission to any building or enclosure.

Under the principle of "user pays", fees are introduced to offset the cost of service provision, or in the case of commercial activities, to realise a reasonable rate of return on assets employed by Council, in order to support the provision of services and to alleviate the burden that would otherwise be unfairly placed upon ratepayers.

Council has given due consideration to the following factors in determining the appropriate price for each fee:

- the cost of providing the service
- whether the goods or service are supplied under a commercial basis
- the importance of the service to the community
- the capacity of the user to pay
- the impact of the activity on public amenity
- competitive market prices; and
- prices dictated by legislation.

Council discloses its pricing policy by showing a pricing code against each individual fee within the Schedule of Fees and Charges, as:

Market – council provides a good or service in a competitive environment

Full cost – council intends to fully recover the direct and indirect cost of provision, plus any community cost

Partial cost – council intends to partially recover the costs of provision

Legislative – prices are dictated by legislation

Zero – council absorbs the full cost of delivery

Security deposit – refundable deposit against possible damage to council property.

All fees are quoted in "GST Inclusive" terms, as this is the relevant price to the customer. However it should be recognised that, within the Schedule of Fees and Charges, there are many fees that do not attract GST. These fees have either been specifically exempted by the GST legislation or have been included within the Division 81 determination as the Australian government has deemed that the customer does not actually receive a taxable supply in consideration for the fee. The latter excludes many fees for regulatory services that are not provided within a competitive environment, and other forms of information that are provided on a non-commercial basis.

In accordance with the Office of Local Government's guidelines on competitive neutrality, council has identified its Category 1 business (those with a turnover exceeding \$2 million) as parking stations. This business sets prices in line with market conditions and its results are disclosed, including tax equivalent payments and return on capital, in council's Annual Report.

Waiving, discounting or reducing fees

Section 610E of the *Local Government Act* 1993 allows council to waive payment of or reduce a fee in a particular case, if it is satisfied that the case falls within a category of hardship or any other category that council has determined it may consider in waiving payment, or reducing a fee.

Council has determined the following categories:

Hardship – where there is evidence that the payment of the fee or charge will impose unreasonable financial hardship on the

applicant(s), given their particular circumstances

Charity – where the applicant is a registered charity and the fee is for a service that will enable the provision of charitable services to the City of Sydney community

Not for profit – where the following conditions all apply:

- the applicant is an organisation that holds "not for profit" status; and
- the fee is for a service that will enable the achievement of the applicant's objectives and betterment for the City of Sydney community; and
- the payment of standard fees or charges would cause financial hardship for the applicant.

Commercial – where Council, or its contractor, operates a service and reduction of the fee is required to compete in the market

Non-provision of service – where Council is unable to provide a service or venue that has been previously agreed upon and an appropriate discount, fee waiver, refund or substitution is required as compensation

Filming related activities – when a production is completed within the local government area, if undertaken by an educational institution for a non-commercial purpose, or by a registered charity or not-for-profit organisation and where the primary purpose is for improvement/benefit to the City of Sydney community, or where the production's primary purpose is to highlight the City as a tourist destination

Aquatic, leisure and recreation centre special events – where Council, or its contractor, operates an aquatic, leisure or recreation centre and a reduction of fees is offered for community events, open days or other special or promotional events

Covid-19 recovery – in response to the Covid-19 pandemic as it evolves, where it is considered appropriate to facilitate recovery or revitalisation activities related to the Covid-19 pandemic.

Venue hire, and insurance fees will be waived upon application under this category for community hire of community spaces, where a group resides in or provides services largely to communities in the City of Sydney. This

includes incorporated associations and unincorporated associations whose membership base and purpose is within the City of Sydney Local Government Area. Government agencies, political parties, and groups who do not reflect the Inclusion and Equity principles in the City of Sydney's Community Strategic Plan and other City of Sydney plans such as our Reconciliation Action Plan and Inclusion (Disability) Plan are ineligible for this fee waiver.

Grants and sponsorships – where fee waiver or reduction form part of the financial assistance under an approved grant or sponsorship made under the Grants and Sponsorship Policy and in accordance with the terms of any agreement executed in accordance with that policy.

The following principles will be considered when applying any reduction or waiver of a fee or charge:

- compliance with statutory requirements
- fairness and consistency
- integrity
- equity and transparency
- commercial imperatives.

Some fees or services are prescribed by legislation or are regulatory in nature and a fee waiver or reduction is not available in connection with those fees

Council will directly, or through delegated authority, assess and make determinations on requests for reduction or waiver of fees in accordance with these principles.

On 21 November 2022, Council resolved to waive rental and other fees for the use of footway and roadway areas for outdoor dining until 30 June 2025.

These fees are shown as a zero fee in the Schedule of Fees and Charges attached to the Statement of Revenue Policy. Council anticipates reintroducing these fees in future years. Had these fees not been waived, the fees that would have applied are summarised in the tables below.

Rental and other fees for use of footway and roadway areas (outdoor dining)

Description	Pricing code	Unit of measure	\$ fee	GST
Zone 1 – Circular Quay, City Centre	Market	per m2/annum	730.00	0%
Zone 1A – Darlinghurst; Woolloomooloo; South Sydney (East)	Market	per m2/annum	355.00	0%
Zone 2 – Pyrmont; Ultimo; Chippendale; King Street, Newtown; and Glebe Point Road	Market	per m2/annum	260.00	0%
Zone 3 – South Sydney (South)	Market	per m2/annum	210.00	0%
Zone 4 – Glebe; Forest Lodge	Market	per m2/annum	155.00	0%
Zone 5 – Regent Street and Redfern Street, Redfern	Market	per m2/annum	185.00	0%
Zone 6 – Darlinghurst Road and William Street	Market	per m2/annum	270.00	0%
Zone 6A – Oxford Street	Market	per m2/annum	265.00	0%
Zone 7 – Various CBD Laneways	Market	per m2/annum	155.00	0%
Administration fee	Partial Cost	per application	350.00	0%
Security deposit – \$500.00 or 3 months licence fee, whichever is the greater	Security Deposit	per licence	Fee	0%
Extension of an existing approved Footway and Roadway Usage Area, for a trial period.	Zero	per application	0.00	0%
The extension must be granted by a Resolution of Council, and may be for a trial period of up to 12 months.				
Fee includes assessment, notification, and administration fees, and footway and roadway usage rental (for extended area only).				

Planning Assessments – application and other fees for footway and roadway usage (outdoor dining)

Description	Pricing code	Unit of measure	\$ fee	GST
Assessment for Footway and Roadway Usage – Fee	Partial cost	per application	300.00	0%
Notification for Footway and Roadway Usage – Fee	Partial cost	per application	150.00	0%
Extension of an existing approved Footway and Roadway Usage Area, for a trial period.	Zero	per application	0.00	0%
The extension must be granted by a Resolution of Council, and may be for a trial period of up to 12 months.				
Fee includes assessment, notification, and administration fees, and footway and roadway usage rental (for extended area only).				

Description	Page
ADDITIONAL CHARGES AT COMMUNITY FACILITIES	
ADDITIONAL CHARGES	68
AFTER SCHOOL CARE / VACATION CARE	
AFTER SCHOOL / VACATION CARE LATE FEES	97
KING GEORGE V (The Rocks) OUTSIDE SCHOOL HOURS CARE	97
OUTSIDE SCHOOL HOURS CARE - MISCELLANEOUS SERVICES	97
PYRMONT OUTSIDE SCHOOL HOURS CARE	97
ULTIMO OUTSIDE SCHOOL HOURS CARE	97
WOOLLOOMOOLOO OUTSIDE SCHOOL HOURS CARE	97
WOOLLOOMOOLOO OUTSIDE SCHOOL HOURS CARE	91
DANNED DOLES	
BANNER POLES PANNER POLE ADVERTISING	100
BANNER POLE ADVERTISING	100
BUILDING ACTIVITIES REQUIRING APPROVAL OF COUNCIL - S68 LGA 1993	16
ACTIVITIES REQUIRING APPROVAL OF COUNCIL - 300 LGA 1993 ACTIVITIES REQUIRING APPROVAL OF COUNCIL - under section 68 of the LGA Act 1993	16
ADVERTISING/NOTIFICATION FEES FOR COMPLYING DEVELOPMENT APPLICATIONS	14
AMENDMENT TO CONSTRUCTION CERTIFICATE OR COMPLYING DEVELOPMENT CERTIFICATE - under the EP&A Act 1979	14
AMENDMENTS TO APPROVALS ISSUED UNDER S68 LGA 1993	17
BUILDING INFORMATION CERTIFICATES - EP&A ACT 1979	12
COMPLIANCE COSTS - MONITORING OF ORDER AND COMPLIANCE	17
CONSTRUCTION CERTIFICATE OR COMPLYING DEVELOPMENT CERTIFICATE - under the EP&A Act 1979	
	13
FEES FOR COUNCIL ACTING AS PRINCIPAL CERTIFIER - EP&A ACT 1979	15
OTHER CERTIFICATES	17
RECORD SEARCH AND INFORMATION REQUESTS	17
REGISTRATION OF PRIVATELY CERTIFIED CONSTRUCTION / COMPLYING DEVELOPMENT / OCCUPATION /	15
SUBDIVISION CERTIFICATES	
CAR SHARING PROGRAM	
CAR SHARE PARKING	46
CAN SHANL PAINING	40
CITY LEISURE FACILITIES	
ALEXANDRIA PARK TENNIS COURTS	75
BEACONSFIELD PARK TENNIS COURTS	76
CYCLING	76
INDOOR AQUATIC FACILITIES	69
Cook & Phillip Park Pool, Ian Thorpe Aquatic Centre and Gunyama Park Aquatic & Recreation Centre	73
OUTDOOR AQUATIC FACILITIES Andrew (Per) Charlton Prince Alfred Park and Vieteria Park Peole	
Andrew (Boy) Charlton, Prince Alfred Park and Victoria Park Pools	77
PERRY PARK RECREATION CENTRE	77
PRINCE ALFRED PARK TENNIS COURTS	75
RUSHCUTTERS BAY PARK TENNIS COURTS & KIOSK	75
ST JAMES PARK TENNIS COURTS	76
TURRUWUL PARK TENNIS COURTS	76

Description	Page
CIVIC SPACES / SPORTS FIELDS / PARKS	
ADDITIONAL CHARGES - ALL LOCATIONS, EVENTS, USER CATEGORIES	85
CITY GREENING	87
City Farm, Urban Ecology, and Community Gardens.	
CIVIC SPACES (INCLUDES FOOTPATH / PEDESTRIANISED STREET SECTIONS) - HIRE CHARGES	78
ICONIC PARKS - HIRE CHARGES	79
LEVEL A SPORTING FIELDS	81
LEVEL B SPORTING FIELDS	81
NEIGHBOURHOOD PARKS - HIRE CHARGES	80
POCKET PARKS - HIRE CHARGES	80
SPORTING FIELDS - ADDITIONAL CHARGES (All user categories and event types)	85
SYNTHETIC SPORTING FIELDS	82
CLEANSING & WASTE	
CLEANSING & WASTE - PLANT AND LABOUR	53
DOMESTIC WASTE CHARGES	54
RESOURCE RECOVERY - DOMESTIC WASTE SERVICE	55
STORMWATER MANAGEMENT SERVICE CHARGE	54
COMMUNITY CENTRES	
SURRY HILLS LIBRARY & COMMUNITY CENTRE	63
COMMUNITY PROGRAMS & SERVICES	
CITY SPACES PROGRAMS AND ACTIVITIES	98
COMMUNITY BUS SCHEME	99
COMMUNITY SERVICES	
ACTIVITY / COMMUNITY CENTRE MEALS	98
MEALS ON WHEELS SERVICE	98

Description	Page
COMMUNITY VENUE HIRE	
DISCOUNTED HIRE RATES	59
STANDARD HIRE RATES	59
ABRAHAM MOTT CENTRE	60
ABRAHAM MOTT HALL	60
ALEXANDRIA TOWN HALL	59
BENLEDI COMMUNITY ROOM	60
BOOLER CENTRE	60
BROWN ST, NEWTOWN	60
CLIFF NOBLE CENTRE	60
DARLINGHURST COMMUNITY SPACE	61
EAST SYDNEY COMMUNITY ARTS CENTRE	61
ERSKINEVILLE TOWN HALL	59
GLEBE TOWN HALL	59
HAROLD PARK TRAMSHED COMMUNITY SPACE	61
HARRY JENSEN CENTRE	60
JOSEPH SARGEANT CENTRE	60
MARY MCDONALD CENTRE	60
PETER FORSYTHE AUDITORIUM	60
REDFERN OVAL COMMUNITY ROOM	60
REDFERN TOWN HALL	59
119 REDFERN ST REDFERN	61
REG MURPHY CENTRE	60
ROBYN KEMMIS RESERVE COMMUNITY SPACE	61
RON WILLIAMS CENTRE	60
ST HELENS CENTRE	60
SYDNEY PARK CYCLING CENTRE	61
SYDNEY PARK PAVILION (ALAN DAVIDSON FACILITY)	60
THE REX CENTRE	60
TOTE BUILDING COMMUNITY SPACE	60
WATERLOO TOWN HALL	59
ADDITIONAL CHARGES	61
PUBLIC LIABILITY INSURANCE (COMMUNITY VENUES)	62
CONSTRUCTION CHARGES FOR DRIVEWAYS, ROADWAYS, FOOTWAYS, KERB & GUTTERS WHERE WORKS	
ARE PERFORMED BY COUNCIL	
DRIVEWAY	38
FOOTWAY	38
KERB AND GUTTER	38
ROAD OPENING PERMITS	38
ROADWAY	38

Description	Page
CONSTRUCTION REGULATION	
BARRICADES	25
CRANE OPERATIONS	25
HOARDINGS AND HOISTING	24
HOISTING	24
OTHER PERFORMANCE BONDS	26
TEMPORARY FOOTPATH CROSSINGS	26
TEMPORARY WORKS	26
WASTE CONTAINERS ON THE PUBLIC WAY - section 68 of the LGA Act 1993	26
WORKS ZONES	27
CREATIVE PROGRAMS	
IDEAS LAB, DARLING SQUARE LIBRARY	92
PINE STREET CREATIVE ARTS CENTRE	90
DONATIONS OF TREE AND PARKS ASSETS	
DONATION OF TREES AND PARKS ASSETS	89
DRIVEWAY, ROADWAY, FOOTWAY AND KERB AND GUTTER CHARGES WHERE WORKS ARE PERFORMED BY	
THE APPLICANT OR THEIR CONTRACTOR	07
DRIVEWAY FEES	37
ROADWAY, FOOTWAY, KERB & GUTTER FEES	37
EARLY EDUCATION AND CARE CENTRES	- 00
BROUGHTON STREET KINDERGARTEN	96
EARLY EDUCATION AND CARE - LATE FEES	96
EARLY EDUCATION AND CARE - MISCELLANEOUS SERVICES EVELEIGH EARLY LEARNING AND PRESCHOOL	96 96
HILDA BOOLER KINDERGARTEN	96
	96
REDFERN OCCASIONAL CARE CENTRE	90
ELECTRIC VEHICLE CHARGING ON-STREET PARKING SPACES	40
ELECTRIC VEHICLE CHARGING ON-STREET PARKING SPACES	46
EVENTS	
EVENT PARTICIPATION	102
EVENT TICKETING	102
HIRE OF EVENT ASSETS	102
SALE OF EVENT ITEMS (INCLUDING BANNERS)	102
FILMING	
FILMING AND STILL PHOTOGRAPHY ON COUNCIL STREETS, PARKS AND OPEN SPACES	56
FILMING AND EVENTS AT COMMUNITY FACILITIES	
COMMERCIAL FILMING/PHOTOSHOOTS	68

Description	Page
FINANCE	
FINANCE CHARGES	104
INTEREST ON OVERDUE DEBTS	104
RATES & VALUATION CERTIFICATES	104
SECURITIES	104
HIRE OF COMMERCIAL VENUES AND MARKETS	
COMMERCIAL VENUES	58
MARKETS	58
PUBLIC LIABILITY INSURANCE (COMMERCIAL VENUES AND MARKETS)	58
HISTORY PUBLICATIONS	
SALE OF PUBLICATIONS	96
<u> </u>	
INFORMATION MANAGEMENT	
CITY RECORDS - FORMAL GIPAA APPLICATIONS	103
CITY RECORDS - INFORMAL GIPAA REQUESTS	103
SUBPOENA PROCESSING	103
COST OF WITHOUT CONTROL OF THE COST OST OF THE COST OS	100
LEGAL	
DOCUMENT PREPARATION	103
LIBRARY HIRE	
HIRE OF LIBRARY AS A VENUE	62
HIRE OF LIBRARY ROOMS	62
LIBRARY SERVICES	
LIBRARY MEMBERSHIP	93
LIBRARY PROGRAMS	95
LIBRARY SERVICES	94
MISCELLANEOUS SERVICES	95
MISCELLANEOUS INFRASTRUCTURE CHARGES	
MISCELLANEOUS INFRASTRUCTURE CHARGES	44
· <u> </u>	
PARKING STATIONS	
GOULBURN ST PARKING STATION	50
KINGS CROSS PARKING STATION	51
PLANNING AGREEMENTS	
VOLUNTARY PLANNING AGREEMENTS	9
TO TO THE TOTAL OF	

	Page
PLANNING ASSESSMENTS	
ACCESS TO CITY MODEL	7
ADVERTISING/NOTIFICATION FEES FOR DEVELOPMENT APPLICATIONS & RE-NOTIFICATION OF AMENDED	6
DEVELOPMENT APPLICATIONS	
AMENDED PLANS - MODIFICATION TO APPLICATION PRIOR TO DETERMINATION	6
APPLICATION FOR FOOTWAY AND ROADWAY USAGE (OUTDOOR DINING)	7
ASSESSMENT FEES FOR APPLICATIONS FOR WORKS UNDER SECTION 60 OF THE NSW HERITAGE ACT 1977	8
CERTIFICATES UNDER SECTION 88G of the CONVEYANCING ACT 1919	7
DEVELOPMENT APPLICATION 3D CAD MODELLING FEES	7
DEVELOPMENT APPLICATION EXEMPTION	6
DEVELOPMENT APPLICATION REGISTER - under EP&A Act, 1979 (s (section 4.58)	7
DEVELOPMENT APPLICATIONS	1
DEVELOPMENT APPLICATIONS - EXCEPTIONS	2
DEVELOPMENT LEVIES	7
DEVELOPMENT PLANS & STAGED DEVELOPMENT APPLICATIONS	5
DEVELOPMENT-RELATED CONSULTATION	8
EXTENSION OF EXPIRING CONSENTS - under the EP&A Act 1979 - (section 4.54)	5
INTEGRATED DEVELOPMENT OR DEVELOPMENT REQUIRING CONCURRENCE UNDER THE EP&A ACT 1979	6
LAND SUBDIVISION CERTIFICATE - EP&A Act 1979	7
MODIFICATION OF DA - EP&A Act 1979 - section 4.55(1), section 4.55(1A), section 4.56(1)	4
MODIFICATION OF DA - EP&A Act 1979 - sections 4.55(2) & 4.56(1)	4
REQUEST FOR REVIEW OF DETERMINATION - under Division 8.2 of the EP&A Act 1979	3
STRATA TITLE SUBDIVISION (Strata Schemes Acts)	6
PLANNING SUPPORT	
CERTIFICATE FEES	9
DEVELOPMENT APPLICATIONS & CONSTRUCTION CERTIFICATES REGISTERS	9
PROPERTIES, ROADS AND FOOTWAYS	
ACCESS to CITY OWNED CONDUITS, METER CABINETS OR STRUCTURES UNDER A FACILITIES ACCESS	30
AGREEMENT	
COMMERCIAL FILMING IN OR ON COUNCIL BUILDINGS	30
DISTRIBUTION OR DISPLAY OF ADVERTISING MATTER, OTHER MATERIALS AND ASSOCIATED STRUCTURES IN	30
A PUBLIC PLACE	
FILLER BOX / FILLER LINES	30
FOOTWAY AND ROADWAY USAGE APPROVALS (including outdoor eateries)	28
LICENCE FOR AIRSPACE ABOVE FOOTPATHS - (Verandahs and Balconies)	28
OWNERS CONSENT FOR DEVELOPMENT APPLICATION (DA) - ON COUNCIL OWNED LAND	30
ROAD CLOSURE AND SALE	28
ROAD LEASING AND STRATUM LEASING FEES - under sections 153,149 and 138 of the Roads Act 1993	29
LICENCE FEE FOR INSTALLATION of SERVICE PIPELINES, CONDUITS AND CABLES UNDER STRATA LICENCE	29
OR EASEMENT STREET VENDING CONSENT - under section 139 of the Roads Act 1993	
STREET VENDING CONSENT - under section 139 of the Roads Act 1993	29
PUBLIC DOMAIN CHARGES	
DETERMINATION OF PUBLIC DOMAIN LEVELS AND GRADIENTS	36
DETERMINATION OF PUBLIC DOMAIN PLANS	35
DEVELOPMENT SITES / S138 ROADS ACT APPROVALS	33
SECTION 138/139 ROADS ACT - INSTALLATION OF TEMPORARY GROUND ANCHORS IN THE ROAD RESERVE	36
STORMWATER DRAINAGE CONNECTIONS	36

Description	Page
RECREATION / COMMUNITY CENTRES	
JUANITA NIELSEN CENTRE	66
KING GEORGE V RECREATION CENTRE	67
PYRMONT COMMUNITY CENTRE	65
REDFERN COMMUNITY CENTRE	63
ULTIMO COMMUNITY CENTRE	64
REGULATORY	
BUSKING APPROVALS	23
CAT TRAP HIRE	21
COMPANION ANIMALS	22
ESSENTIAL SERVICES	21
HEALTH APPROVALS	19
HEALTH ENFORCEMENT	20
IMPOUNDED ANIMALS	21
INSPECTION FEES	18
PREMISES NUMBERS	23
PUBLIC HEALTH ACT NOTIFICATIONS	20
REPLACEMENT PERMITS	23
STREET TREE PLANTING FOR DEVELOPMENT	23
SUPPLY OF INFORMATION	21
TREE INSPECTIONS	23
UNATTENDED PROPERTY IN PUBLIC SPACES	21
RESIDENT PARKING	
RESIDENT PARKING PERMITS	47
RESTORATION CHARGES FOR DRIVEWAYS, ROADWAYS, FOOTWAYS, KERB & GUTTERS WHERE WORKS ARE	
PERFORMED BY COUNCIL	
DECORATIVE PAVING	43
DRIVEWAY	41
FOOTWAY	41
KERB & GUTTER	42
ROADWAY	39
ROAD OPENING PERMITS	
ROAD OPENING PERMITS	45
ROADS MANAGEMENT	
ACTIVITIES REQUIRING APPROVAL OF COUNCIL - under section 116(2) of the Roads Act 1993	32
MISCELLANEOUS	32
OVERSIZE AND OVER MASS VEHICLE ACCESS	32
TEMPORARY ROAD CLOSURE FOR STREET EVENTS	31
TEMPORARY ROAD CLOSURES FOR CONSTRUCTION WORKS AND MOBILE CRANES	31
USER PAYS SIGNPOSTING (excluding Works Zones)	31

Description	Page
STRATEGIC PLANNING	
HERITAGE FLOOR SPACE	10
PLANNING CONTROLS	10
POLICY DOCUMENTS	10
PUBLICATIONS AND INFORMATION	10
REQUEST TO PREPARE A PLANNING PROPOSAL	10
SUSTAINABILITY	
BUILDING UPGRADE FINANCE	105
GREEN VILLAGES	105
TICKET PARKING	
TICKET PARKING CHARGES	52
URBAN ANALYTICS	
ECONOMIC DEVELOPMENT	11

Description Pricing Unit of \$ Fee GST Code Measure

PLANNING ASSESSMENTS

Note: If two or more fees are payable, the fee is a total of those fees. Item numbers refer to Schedule 4 of the Environmental Planning and Assessment Regulation 2021

DEVELOPMENT APPLICATIONS

DEVELOPMENT APPLICATIONS				
Scale Fee - based on Estimated Cost of Work (Item 2.1)				
Up to \$5,000				
Fee	Legislative	per application	129.00	0%
\$5,001 - \$50,000				
Fee	Legislative	per application	198.00	0%
Additional Charge	Legislative	per \$1k	3.00	0%
\$50,001 - \$250,000				
Fee	Legislative	per application	380.00	0%
PlanFirst Fee	Legislative	per application	32.00	0%
Additional charge over \$50,000	Legislative	per \$1k	3.00	0%
Additional Charge over \$50,000 - PlanFirst	Legislative	per \$1k	0.64	0%
\$250,001 - \$500,000				
Fee	Legislative	per application	1,196.00	0%
PlanFirst Fee	Legislative	per application	160.00	0%
Additional Charge over \$250,000	Legislative	per \$1k	1.70	0%
Additional Charge over \$250,000 - PlanFirst	Legislative	per \$1k	0.64	0%
\$500,001 - \$1,000,000				
Fee	Legislative	per application	1,721.00	0%
PlanFirst Fee	Legislative	per application	320.00	0%
Additional Charge over \$500,000	Legislative	per \$1k	1.00	0%
Additional Charge over \$500,000 - PlanFirst	Legislative	per \$1k	0.64	0%
\$1,000,001 - \$10,000,000				
Fee	Legislative	per application	2,418.00	0%
PlanFirst Fee	Legislative	per application	640.00	0%
Additional Charge over \$1M	Legislative	per \$1k	0.80	0%
Additional Charge over \$1M - PlanFirst	Legislative	per \$1k	0.64	0%
More than \$10,000,000				
Fee	Legislative	per application	12,165.00	0%
PlanFirst Fee	Legislative	per application	6,400.00	0%
Additional Charge over \$10M	Legislative	per \$1k	0.55	0%
Additional Charge over \$10M - PlanFirst	Legislative	per \$1k	0.64	0%

DDAET COLLEGIA		0114 D 0 E 0 000 (000 4
DRAFISCHEDUI	F ()F FFFS & (CHARGES 2023/2024

BITAL I CONEDULE OF TELO	X OTIAILO			
Description	Pricing Code	Unit of Measure	\$ Fee	GST
PLANNING ASSESSMENTS				
Note: If two or more fees are payable, the fee is a total of those fees Planning and Assessment Regulation 2021	s. Item numbe	rs refer to Schedule 4	of the Environ	mental
DEVELOPMENT APPLICATIONS - EXCEPTIONS				
(a) Application that involves works to a dwelling-house with				
an estimated cost of construction of \$100,000 or less (Item 2.3)				
Note: Fee must not exceed DA Scale Fee				
Fee			500.00	00/
Fee	Legislative	per application	532.00	0%
Plan First Fee		***		201
Applications under \$50,000	Legislative	per \$1k	0.00	0%
Applications over \$50,000	Legislative	per \$1k	0.64	0%
(b) Application exclusively for sustainable installations				
less than \$2M (e.g.: rainwater tanks, solar panels,				
greywater treatment systems)	7		0.00	00/
Fee - currently waived by the City	Zero	per application	0.00	0%
Plan First Fee - based on cost of works, as per regular scale of DA fees above	Partial Cost	ree	Fee	0%
(c) Development for the purpose of one or more				
advertisements (Item 2.2)				
Use the greater of the DA Scale Fee or the fee below:				
Fee	Legislative	per application	333.00	0%
Additional fee in excess of one advertisement	Legislative	per advertisement	93.00	0%
(d) Change of Use - no building work (Item 2.7)				
Fee	Legislative	per application	333.00	0%
(e) Designated Development Item 3.3)				
(Same as DA scale fee above, plus additional fee)				
Additional Fee	Legislative	per application	1,076.00	0%
(f) Subdivision of Land (Items 2.5 and 2.6)				
Note: if two or more fees are payable, the fee is a total				
of those fees				
Land Subdivision				
Base Fee	Legislative	per application	386.00	0%
Additional Charge	Legislative	per new lot	53.00	0%
Strata Subdivision				
Base Fee	Legislative	per application	386.00	0%
Additional Charge	Legislative	per new lot	65.00	0%
(g) State Significant Development (SSD)				
Applicable to the assessment of State Significant Development applications delegated from the Department of Planning, Industry and Environment.				
Fee	Legislative	per application	Fee	0%
Fees are calculated accordance with Part 15, Division 1AA	_09.014.110	Per approaction	1 00	0 70

of the Environmental Planning & Assessment Regulation 2000 - Fees for State significant development and State significant

infrastructure.

Fees 2 Fees and Charges 2023/24

DRAFT SCHEDULE OF FEES & CHARGES 2023/2024						
Description	Pricing	Unit of	\$ Fee	GST		
PLANNING ASSESSMENTS	Code	Measure				
Note: If two or more fees are payable, the fee is a total of those fees	Item numbe	ers refer to Schedule	4 of the Environ	mental		
Planning and Assessment Regulation 2021	. nom nambo	ro refer to correduce	, 4 of the Environ	montai		
REQUEST FOR REVIEW OF DETERMINATION -						
under Division 8.2 of the EP&A Act 1979						
(a) Application - Change of use (not involving the erection of						
a building, the carrying out of work or the demolition of a work						
or building) (Item 7.1)			440.00	00/		
Fee	Legislative	per application	142.00	0%		
(b) Application that involves works to a dwelling-house with						
an estimated cost of construction of \$100,000 or less (Item 7.2) Fee	Legislative	per application	222.00	0%		
(c) Any other application (item 7.3)	Legisialive	рег аррисации	222.00	0 70		
Estimated Cost:						
Up to \$5,000						
Fee	Legislative	per application	64.00	0%		
\$5,001 to \$250,000	9	F				
Fee	Legislative	per application	100.00	0%		
Additional Fee by which the estimated cost exceeds \$5,000	Legislative	per \$1k or part	1.50	0%		
\$250,001 to \$500,000	Ü					
Fee	Legislative	per application	585.00	0%		
Additional Fee by which the estimated cost exceeds \$250,000	Legislative	per \$1k or part	0.85	0%		
\$500,001 to \$1,000,000						
Fee	Legislative	per application	833.00	0%		
Additional Fee by which the estimated cost exceeds \$500,000	Legislative	per \$1k or part	0.50	0%		
\$1,000,001 to \$10,000,000						
Fee	Legislative	per application	1,154.00	0%		
Additional Fee by which the estimated cost exceeds \$1M	Legislative	per \$1k or part	0.40	0%		
More than \$10,000,000						
Fee	Legislative	per application	5,540.00	0%		
Additional Fee by which the estimated cost exceeds \$10M	Legislative	per \$1k or part	0.27	0%		
Request for review of decision to reject a development application under Division 8.2 of the EP&A Act 1979						
(Section 8.2(1)(c) (applications) (Item 7.4)						
(a) If the estimated cost of the development is	Legislative	per application	64.00	0%		
less than \$100,000	209.0.0	po. appau	000	• 70		
(b) If the estimated cost of the development is	Legislative	per application	175.00	0%		
between \$100,000 and \$1M						
(c) If the estimated cost of the development is more than \$1M	Legislative	per application	292.00	0%		
Request for review of modification application under						
Division 8.2 of the EP&A Act 1979						
Section 8.2(1(b) applications) (Item 4.2)			_	00/		
50% of the fee that was payable in respect of the application	Legislative	per application	Fee	0%		
that is the subject of review						
Additional fee where the application is required to be notified or advertised under an environmental planning instrument or						
a development control plan for all applications made under						
Division 8.2 of the EP&A Act 1979 (Item 7.7)						
(a) all applications required to be notified by letter	Legislative	per application	550.00	0%		
• • • • • • • • • • • • • • • • • • • •	-	÷ •				

DRAFT SCHEDULE OF FEES 8	& CHARG	ES 2023/2024	1	
Description	Pricing Code	Unit of Measure	\$ Fee	GST
PLANNING ASSESSMENTS				
Note: If two or more fees are payable, the fee is a total of those fees Planning and Assessment Regulation 2021	s. Item numbe	rs refer to Schedule	e 4 of the Environ	mental
MODIFICATION OF DA - EP&A Act 1979 - section 4.55(1), section	<u>L</u>			
4.55(1A), section 4.56(1)				
S4.55(1) - (Minor error, Misdescription or Miscalculation) (Item 4.1)				
Fee (no fee charged if agreed Council error)	Legislative	per application	83.00	0%
S4.55(1A) & S4.56(1) - (Minor Environmental Impact) (Item 4.2)	Logicianvo	por application	00.00	0,0
Fee = 50% of original DA application fee, up to maximum fee of \$754.00	Legislative	per application	Fee	0%
S4.55 (1A) - (Change to Plan of Management) (Item 4.2) Note: Applies to small retail premises, or licensed premises with a capacity of 120 persons or less				
Fee = 50% of original application fee, up to a maximum fee of \$360.00	Legislative	per application	Fee	0%
MODIFICATION OF DA - EP&A Act 1979 - sections 4.55(2) & 4.56(1) Note: Fees for section 4.55 modifications are based on the original application for which consent was given				
(a) Application - original scale fee less than \$100 (Item 4.2) Fee = 50% of Original Application Fee	Legislative	per application	Fee	0%
(b) Application - change of use (no building works) (Item 4.2) Fee = 50% of Original Application Fee	Legislative	per application	Fee	0%
(c) Application involves works to a dwelling-house with an estimated cost of construction of \$100,000 or less (Item 4.4)	l i - l - ki		000 00	00/
Fee	Legislative	per application	222.00	0%
(d) Application - extension of hours only (Item 4.2) Note: Applies to small retail premises, or licensed premises with a capacity of 120 persons or less.	Louislativo		F	00/
Fee = 50% of original application fee, up to a maximum fee of \$360.00	Legislative	per application	Fee	0%
(e) Application – modify entertainment sound management conditions only (Item 4.2) Note: applies to licensed premises with a capacity of 120 persons or less, and dedicated live music venues with a capacity of 250 persons or less (subject to the relevant sound management provisions of the DCP)				
Fee = 50% of original application fee, up to a maximum fee of \$360.00	Legislative	per application	Fee	0%

DRAFT SCHEDULE OF FEES	& CHARG	ES 2023/2024		
Description	Pricing Code	Unit of Measure	\$ Fee	GST
PLANNING ASSESSMENTS		Modelio		
Note: If two or more fees are payable, the fee is a total of those fee Planning and Assessment Regulation 2021	s. Item numbe	ers refer to Schedule	4 of the Environ	mental
MODIFICATION OF DA - EP&A Act 1979 -				
sections 4.55(2) & 4.56(1)				
(f) All other cases (Item 4.5)				
Estimated Cost:				
Up to \$5,000				
Fee	Legislative	per application	64.00	0%
\$5,001 to \$250,000	Logicianio	por approauon	01.00	0,0
Fee	Legislative	per application	99.00	0%
Additional Fee where the estimated cost exceeds \$5,000	Legislative	per \$1k or part	1.50	0%
\$250,001 to \$500,000	Legislative	per with or part	1.00	0 70
Fee	Legislative	per application	585.00	0%
Additional Fee where the estimated cost exceeds \$250,000	Legislative	per \$1k or part	0.85	0%
\$500,001 to \$1,000,000	Legisialive	per pik or part	0.65	0 70
Fee	Logialativa	nor application	833.00	0%
	Legislative	per application per \$1k or part	0.50	0%
Additional Fee where the estimated cost exceeds \$500,000	Legislative	per pik or part	0.50	0 70
\$1,000,001 to \$10,000,000	l anialativa		4 454 00	00/
Fee	Legislative	per application	1,154.00	0%
Additional Fee where the estimated cost exceeds \$1M More than \$10,000,000	Legislative	per \$1k or part	0.40	0%
Fee	Legislative	per application	5,540.00	0%
Additional Fee where the estimated cost exceeds \$10M	Legislative	per \$1k or part	0.27	0%
Additional fee where the application is required to be notified or advertised under an environmental planning instrument or a development control plan for applications made under s4.55(2) or 4.56(1) of the EP&A Act 1979 (Item 4.6)				
(a) all applications required to be notified by letter only	Legislative	per application	630.00	0%
EXTENSION OF EXPIRING CONSENTS - under the EP&A Act				
1979 - (section 4.54)	F. II O4		050.00	00/
Fee	Full Cost	per application	250.00	0%
DEVELOPMENT PLANS & STAGED DEVELOPMENT APPLICATIONS				
Development Plan/Stage 1 Development Application -				
60% of DA Fee (Item 2.1)				
Fee	Legislative	per application	Fee	0%
Applications resulting from approved Stage 1 DA or Development Plan (Item 2.1)				
Fee = 40% of DA fee	Legislative	per application	Fee	0%
The total combined fees payable for staged development applications must equal the fee payable as if a single application was required.				

DRAFT SCHEDULE OF FEES & CHARGES 2023/2024					
Description	Pricing	Unit of	\$ Fee	GST	
Description	Code	Measure	φiee	931	
PLANNING ASSESSMENTS					
Note: If two or more fees are payable, the fee is a total of those fees	. Item numbe	rs refer to Schedule	4 of the Environ	mental	
Planning and Assessment Regulation 2021 INTEGRATED DEVELOPMENT OR DEVELOPMENT REQUIRING					
CONCURRENCE UNDER THE EP&A ACT 1979					
Note: a Development can be both Integrated and Required Concurre	ence				
Fee to Concurrence Authority (paid via NSW Planning Portal)					
(Item 3.2)					
Fee	Legislative	per authority	374.00	0%	
Additional fee to Council (Item 3.1)					
Fee	Legislative	per application	164.00	0%	
Additional fee for each Approved Body (paid via NSW Planning Portal) (Item 3.1)					
Fee	Legislative	per application	374.00	0%	
1 66	Legislative	per application	374.00	0 70	
ADVERTISING/NOTIFICATION FEES FOR DEVELOPMENT APPLICATIONS & RE-NOTIFICATION OF AMENDED					
DEVELOPMENT APPLICATIONS					
Notification Fee (Item 3.8 and 4.6)					
(a) Applications notified by letter only		per application	630.00	0%	
(b) Application for Outdoor Dining	Partial Cost	per application	150.00	0%	
Designated Development (Item 3.5)					
Fee	Legislative	per application	2,596.00	0%	
Advertising of Integrated Development (Item 3.6 and 4.6)	l a mialativa		550.00	00/	
Fee Advertising of Development Plan/Stage 4 DA (Item 4 6)	Legislative	per application	550.00	0%	
Advertising of Development Plan/Stage 1 DA (Item 4.6) Fee	Legislative	per application	550.00	0%	
Notification or Advertising of Development Applications	Logicianvo	por application	000.00	0 70	
over \$10 million (Item 3.8)					
Fee	Legislative	per application	1,200.00	0%	
AMENDED DI ANS MODIFICATION TO ADDI ICATION					
AMENDED PLANS - MODIFICATION TO APPLICATION PRIOR TO DETERMINATION					
Amendment - 50% of the original DA fee	Partial Cost	per application	Fee	0%	
DEVELOPMENT APPLICATION EXEMPTION					
Heritage Works					
Works to Single Dwelling	Partial Cost	per application	100.00	0%	
Other	Partial Cost	per application	280.00	0%	
STRATA TITLE SUBDIVISION (Strata Schemes Acts)					
Application fee					
plus additional fee					
Fee	Market	per application	660.00	10%	
Additional Fee per Lot					
1-10 lots	Market	per lot	660.00	10%	
11-50 lots (fee per lot, plus total fee for 10 lots)	Market	per lot	500.00	10%	
More than 50 lots (fee per lot, plus total fee for 50 lots)	Market	per lot	250.00	10%	
Certificate of Conversion	Manul		550.00	4007	
Fee Tormination of Strate Schome	Market	per application	550.00	10%	
Termination of Strata Scheme Fee	Market	nor application	050.00	100/	
Fee Re-execution of Strata Plan	Market	per application	850.00	10%	
Fee - minimum fee (five sheets) - \$500.00	Market	per sheet	100.00	0%	
Execution of Section 88B Instruments and Dealing forms	Market	poi 01100t	100.00	J /0	
Section 88B Instrument approval	Market	per application	420.00	0%	
11 ***					

DRAFT SCHEDULE OF FEES & CHARGES 2023/2024					
Description	Pricing Code	Unit of Measure	\$ Fee	GST	
PLANNING ASSESSMENTS	- 14		Asthe Fasine		
Note: If two or more fees are payable, the fee is a total of those fees Planning and Assessment Regulation 2021	s. Item numbel	rs reter to Schedule	e 4 of the Environ	imentai	
LAND SUBDIVISION CERTIFICATE - EP&A Act 1979					
Land Subdivision - Road Dedication to Council Only	7	P C	0.00	00/	
Fee Land Subdivision - Other	Zero	per application	0.00	0%	
Application Fee, plus additional fee	Market	per application	700.00	0%	
Additional Fee		рег аррисания		• 70	
For each new lot - waived for minor boundary adjustments between single dwellings	Market	per lot	700.00	0%	
Re-execution of Subdivision Plan				201	
Fee - Minimum Fee (five sheets) \$500.00	Market	per sheet	100.00	0%	
DEVELOPMENT LEVIES As per contributions plans adopted by Council Contributions plans set out how contributions required under Sections 7.11 and 7.12 of the Environmental Planning and Assessment Act 1979 and Section 61 of the City of Sydney Act 1988 are levied.					
Fee	Full Cost	Per Plan	Fee	0%	
CERTIFICATES UNDER SECTION 88G of the CONVEYANCING ACT 1919 S88G Certificate Fee S88G Certificate (requiring inspection) Fee	Legislative Legislative	per certificate	10.00 35.00	0%	
DEVELOPMENT APPLICATION REGISTER -	Legislative	per certificate	33.00	070	
under EP&A Act, 1979 (section 4.58)					
Viewing	_		2.22	00/	
Fee	Zero	per viewing	0.00	0%	
DEVELOPMENT APPLICATION 3D CAD MODELLING FEES Development applications requiring 3D models 3D Modelling Fee	Partial Cost	per application	1,300.00	0%	
ACCESS TO CITY MODEL					
Access to City Model for commercial photography Fee	Full Cost	per hr or part	120.00	0%	
APPLICATION FOR FOOTWAY AND ROADWAY USAGE OUTDOOR DINING) Assessment for Footway and Roadway Usage					
Fee	Zero	per application	0.00	0%	
Notification for Footway and Roadway Usage					
Fee Extension of an existing approved Footway and Roadway Usage Area, for a trial period.	Zero	per application	0.00	0%	
The extension must be granted by a Resolution of Council, and may be for a trial period of up to 12 months. Fee includes assessment, notification, and administration fees, and footway and roadway usage rental (for extended area only).	Zero	per application	0.00	0%	

DRAFT SCHEDULE OF FEES & CHARGES 2023/2024					
Description	Pricing Code	Unit of Measure	\$ Fee	GST	
PLANNING ASSESSMENTS					
Note: If two or more fees are payable, the fee is a total of those fees Planning and Assessment Regulation 2021	. Item numbe	rs refer to Schedule	4 of the Environ	mental	
DEVELOPMENT-RELATED CONSULTATION					
DA Related Professional Advice, Research & Analysis					
Consultation - per Council Officer	Full Cost	per hr or part	235.00	10%	
Design Advisory Panel					
Pre-Lodgement Consultation with Design Advisory Panel Residential Subcommittee	Market	per application	1,080.00	10%	
ASSESSMENT FEES FOR APPLICATIONS FOR WORKS UNDER SECTION 60 OF THE NSW HERITAGE ACT 1977 The estimated cost of carrying out an activity is the reasonable cost (estimated on the basis of prices current when the application is made) of carrying out the activity as referred to in the application					
Scale Fee - based on estimated cost of activity					
Up to \$100,000					
Owner-occupied private dwelling	Legislative	per application	150.00	0%	
Property other than owner-occupied private dwelling	Legislative	per application	300.00	0%	
\$100,000 to \$500,000	J				
Fee	Legislative	per application	400.00	0%	
Additional Charge over \$100,000	Legislative	per \$100k or part thereof	25.00	0%	
\$500,000 to \$1,000,000		•			
Fee	Legislative	per application	500.00	0%	
Additional Charge over \$500,000	Legislative	per \$100k or	100.00	0%	
• • •	J	part thereof			
\$1,000,000 to \$2,000,000					
Fee	Legislative	per application	1,000.00	0%	
Additional Charge over \$1M	Legislative	per \$100k or	50.00	0%	
•	· ·	part thereof			
\$2,000,000 to \$5,000,000					
Fee	Legislative	per application	1,500.00	0%	
Additional Charge over \$2M	Legislative	per \$100k or	33.33	0%	
-	-	part thereof			
\$5,000,000 to \$10,000,000					
Fee	Legislative	per application	2,500.00	0%	
Additional Charge over \$5M	Legislative	per \$100k or	10.00	0%	
-		part thereof			
More than \$10,000,000					
Fee	Legislative	per application	3,000.00	0%	
Additional Charge over \$10M	Legislative	per \$100k or part thereof	10.00	0%	

DRAFT SCHEDULE OF FEES & CHARGES 2023/2024				
Description	Pricing Code	Unit of Measure	\$ Fee	GST
PLANNING SUPPORT				
CERTIFICATE FEES				
Section 10.7(2) - EP&A Act 1979				
Fee	Legislative	per certificate	62.00	0%
Section 10.7(2) and (5) - EP&A Act 1979				
Fee	Legislative	per certificate	156.00	0%
Additional fee for 24 hr production				
available through Town Hall House only				
Fee	Full Cost	per certificate	151.00	0%
Copy of S10.7 Certificate				
Fee	Legislative	per certificate	21.00	0%
Certificate as to orders (former s121ZP EP&A Act 1979,				
s735A LGA Act 1993)				
Fee	Partial Cost	per certificate	133.00	0%
DEVELOPMENT APPLICATIONS & CONSTRUCTION				
CERTIFICATES REGISTERS				
Hardcopy/Printout				
Current Year - monthly issue	Full Cost	per issue	62.00	0%
Current Year - 26 fortnightly issues (annual subscription)	Full Cost	annual	443.00	0%
PLANNING AGREEMENTS				
VOLUNTARY PLANNING AGREEMENTS				
Administration Costs Reimbursement				
Reimbursement of costs associated with the preparation and	Partial Cost	per agreement	880.00	0%
execution of a Planning Agreement		-		
Reimbursement of costs associated with the preparation and execution of a Deed of Variation of a Planning Agreement	Partial Cost	per agreement	440.00	0%

DRAFT SCHEDULE OF FEES	& CHARG	ES 2023/2024	1	
Description	Pricing	Unit of	\$ Fee	GST
STRATEGIC PLANNING	Code	Measure		
HERITAGE FLOOR SPACE				
Registration of Heritage Floor Space				
(including final inspection)				
Fee	Full Cost	per transaction	820.00	0%
Transaction (change of owner/sale)				
Fee	Full Cost	per transaction	498.00	0%
Heritage Floor Space Application Fee to be charged for the assessment of an application for the awarding of heritage floor space that is not accompanied by a development application. This fee is applicable to applications for the awarding of heritage floor space of greater than 500 square metres only				
Application Fee	Partial Cost	per application	12,305.00	0%
REQUEST TO PREPARE A PLANNING PROPOSAL Major Application				
Fee	Partial Cost	each	161,900.00	0%
Minor Application				
Fee	Partial Cost	each	19,600.00	0%
PLANNING CONTROLS Reports, Studies and Reviews Miscellaneous Reports, Studies and Reviews	Partial Cost	each	39.00	0%
Sydney LEP & DCP Sydney LEP and Sydney DCP 2012 documents are available for sale to ratepayers at a 50% discount				
Sydney LEP 2012	Full Cost	each	240.00	0%
Sydney DCP 2012	Full Cost	each	440.00	0%
Both Sydney LEP 2012 and Sydney DCP 2012	Full Cost	each	630.00	0%
Sydney LEP 2012 (without maps)	Full Cost	each	50.00	0%
Sydney DCP 2012 (without maps)	Full Cost	each	255.00	0%
Sydney LEP 2012 or Sydney DCP 2012 - A3 Maps All Other LEPs (text), Draft LEPs, DCPs, Miscellaneous Planning Codes, Policies etc.	Full Cost	per map	190.00	0%
Fee	Market	each	38.00	0%
PUBLICATIONS AND INFORMATION Certified Copy of Document				
Map or Plan (s10.8(2), EP&A Act 1979) Individual Colour Zoning or Other Maps	Legislative	each	56.00	0%
A3 size (On Application)	Market	per map	25.00	0%
A1 size (On Application)	Market	per map	50.00	0%
POLICY DOCUMENTS City of Sydney Development Contributions Plan 2015, Central Sydney Development Contributions Plan 2020, or Central Sydney Development Contributions Plan 2013.	E II O		05.00	501
Fee Other Contributions Blanc	Full Cost	each	35.00	0%
Other Contributions Plans Fee	Full Cost	each	35.00	0%

DRAFT SCHEDULE OF FEES & CHARGES 2023/2024					
Description	Pricing Code	Unit of Measure	\$ Fee	GST	
URBAN ANALYTICS					
ECONOMIC DEVELOPMENT					
Data Requests (Information from existing databases)					
Viewing	Zero	per page	0.00	0%	
Photocopying - A4 copies	Market	per page	2.00	0%	
City of Sydney Floor Space and Employment Census					
Summary (printout)	Partial Cost	each	69.00	0%	
Summary (Discount rate for residents, pensioners and students)	Partial Cost	each	36.00	0%	
Standard Reports	Partial Cost	each	30.00	0%	
Standard Reports (Discount rate for residents, pensioners and students)	Partial Cost	each	15.00	0%	
Customised Reports					
For each customised report over 1,000 records, a data preparation time charge, and a charge based on the number of records will apply. The charge based on the number of records is cumulative per organisation, per financial year.					
Preparation Time					
Customised Reports (per hour of preparation time)	Market	per hour	202.00	0%	
Customised Reports (Discount rate for residents, pensioners and students)	Market	per hour	67.00	0%	
Between 1,000 records and 1,999 records (5 Fields)					
Fee	Market	per record	6.50	0%	
Between 2,001 records and 11,999 records (5 Fields)					
Fee plus	Market	per application	13,000.00	0%	
Per record - over 2,000 records, up to 12,000 records	Market	per record	2.60	0%	
More than 12,000 records (5 Fields)					
Fee plus	Market	per application	39,000.00	0%	
Per record - over 12,000 records	Market	per record	0.50	0%	
Data Mapping					
Data Mapping	Market	each	60.00	0%	
City Business Workshops					
In the event of the City of Sydney organising a City Business workshop, the direct costs associated with this workshop may be charged to the organisation or workshop attendee					
Tigliet Foo	Maulcat		0.00 400.00	400/	

Ticket Fee

per person

Market

0.00 - 100.00

10%

DRAFT SCHEDULE OF FEES & CHARGES 2023/2024				
Description	Pricing Code	Unit of Measure	\$ Fee	GST
BUILDING				
BUILDING INFORMATION CERTIFICATES - EP&A ACT 1979				
Note: includes initial inspection				
s6.26 - Class I and X Buildings				
Fee	Partial Cost	per dwelling	250.00	0%
Additional Inspection Fee (capped at 1 inspection fee)	Partial Cost	per application	90.00	0%
s6.26 - Other Classes				
Less than 200 m2 floor area	Partial Cost	per application	250.00	0%
Additional Inspection Fee (capped at 1 inspection fee)	Partial Cost	per application	90.00	0%
Greater than 200 m2, and up to 2,000 m2 floor area				
Fee	Partial Cost	per application	250.00	0%
Additional charge over 200 m2	Partial Cost	per m2	0.50	0%
Additional Inspection Fee (capped at 1 inspection fee)	Partial Cost	per application	90.00	0%
Greater than 2,000 m2 floor area				
Fee	Partial Cost	per application	1,165.00	0%
Additional charge over 2,000 m2	Partial Cost	per m2	0.07	0%
Additional Inspection Fee (capped at 1 inspection fee)	Partial Cost	per application	90.00	0%
Part of Building Only				
With external wall only involving more than 1 building inspection	Partial Cost	per application	250.00	0%
Additional Inspection Fee (capped at 1 inspection fee)	Partial Cost	per application	90.00	0%
Where a Building Information Certificate Application				
involves Unauthorised Works (not exceeding				
application fee for a DA and CC)				
Note: The applicable Development Application fees				
and/or Construction Certificate fees are payable for				
unauthorised works - refer to the relevant fee within				
the Schedule of Fees and Charges				
Construction Certificate Fee (refer to the Schedule of Fees	Market	per application	Fee + GST	10%
and Charges for Construction Certificate Applications)				
Development Application Fee (refer to the Schedule of Fees	Legislative	per application	Fee	0%
and Charges for Development Applications)				

\$10,001 - \$100,000 Fee	DRAFT SCHEDULE OF FEES & CHARGES 2023/2024				
BUILDING COMSTRUCTION CERTIFICATE OR COMPLYING DEVELOPMENT CERTIFICATE - Under the EP&A Act 1979 Class 1a & 1b Residential Buildings Cost of Work Up to \$5,000 to \$10,000 Market per application 1,040,00 10% \$10,000 to \$10,000 Market per application 1,040,00 10% \$10,000 to \$250,000 Market per application 1,040,00 10% \$100,000 to \$250,000 Market per application 1,836.00 10% Additional fee for amounts greater than \$250,000 Market per application 1,836.00 10% Additional fee for amounts greater than \$250,000 Market per application 1,836.00 10% Additional fee for amounts greater than \$250,000 Market per application 1,836.00 10% Additional fee for amounts greater than \$250,000 Market per \$1k 3.74 10% Class 2-9 Buildings and other infrastructure Works, Signs and Subdivision Works (all class 10's) not related to Residential Dwellings Cost of Work Up to \$10,000 Market per application 1,040.00 10% Additional charge over \$10,000 Market per application 1,040.00 10% Additional charge over \$10,000 Market per application 1,040.00 10% Additional charge over \$100,000 Market per application 1,893.00 10% Additional charge over \$500,000 Market per application 3,968.00 10% Additional charge over \$100,000 Market per application 3,968.00 10% Additional charge over \$500,000 Market per application 5,876.00 10% Additional charge over \$10 Market per application 5,876.00 10% Additional charge over \$10 Market per application 5,876.00 10% Additional charge over \$10 Market per application 5,876.00 10% Additional charge over \$10 Market per application 5,876.00 10% Additional charge over \$10 Market per application 5,876.00 10% Additional charge over \$10 Market per application 68.00 10% Additional charge over \$10 Market per application 68.00 10% Additional charge over \$10 Market per application 168.00 10%	Description	Duia!	Unit of	¢ F	COT
SULIDING CONSTRUCTION CERTIFICATE OR COMPLYING DEVELOPMENT CERTIFICATE - under the EP&A Act 1979	Description	_		ֆ гее	GSI
Comparison Continue Continu	BUILDING				
Class 1a & 1b Residential Buildings					
Class 1a & 1b Residential Buildings					
Cost of Work Up to \$5,000					
Up to \$5,000 to \$10,000	——————————————————————————————————————				
\$5,000 to \$10,000 \$10,000 to \$100,000 Market per application 1,040.00 10% \$100,000 to \$250,000 Exceeding \$250,000 Base Fee plus Additional fee for amounts greater than \$250,000 Additional charge over \$10,000 Market per application 1,836.00 10% Construction Certificates with Performance Solution Assessment in excess of 3 Hours Assessment in excess of 3 Hours Assessment of Unauthor/ised Works outside scope of DA & CC Fee Market per application 7,75.00 10% Market per application 1,836.00 10% Market per application 1,836.00 10% Market per application 1,836.00 10% Market per application 1,040.00 10% Market per s1k 8.84 10% Market per application 1,893.00 10% Market per application 3,968.00 10% Market per application 3,968.00 10% Market per s1k 5.01 10% Market per application 5,876.00 10% Market per s1k 2.61 10% Market per application 5,876.00 10% Market per s1k 2.61 10% Market per application 5,876.00 10% Market per s1k 2.61 10% Market per application 5,876.00 10% Market per s1k 2.61 10% Market per application 5,876.00 10% Market per s1k 2.61 10% Mark		Market	nor application	655.00	10%
\$10,000 to \$100,000					
\$100,000 to \$250,000 Exceeding \$250,000 Base Fee plus Additional fee for amounts greater than \$250,000 Class 2-9 Buildings and other Infrastructure Works, Signs and Subdivision Works (all class 10's) not related to Residential Dwellings Cost of Work Up to \$10,000 Fee Market Additional charge over \$10,000 Fee Additional charge over \$10,000 Fee Additional charge over \$100,000 Fee Market Additional charge over \$100,000 Fee Market Mark					
Exceeding \$250,000 Base Fee plus					
Base Fee plus		Warket	per application	1,000.00	1070
Additional fee for amounts greater than \$250,000 Class 2-9 Buildings and other Infrastructure Works, Signs and Subdivision Works (all class 10's) not related to Residential Dwellings Cost of Work Up to \$10,000 Fee Market Mar	_	Market	ner application	1 836 00	10%
Class 2-9 Buildings and other Infrastructure Works, Signs and Subdivision Works (all class 10's) not related to Residential Dwellings Cost of Work Up to \$10,000	•				
Signs and Subdivision Works (all class 10's) not related to Residential Dwellings Cost of Work Up to \$10,000		Market	ροι ψικ	0.7 1	1070
Not related to Residential Dwellings					
Cost of Work Up to \$10,000					
\$10,001 - \$100,000 Fee					
Fee	Up to \$10,000	Market	per application	1,040.00	10%
Additional charge over \$10,000 Fee	\$10,001 - \$100,000				
\$100,001 to \$500,000 Fee	Fee	Market	per application	1,040.00	10%
Fee Market per application 1,893.00 10% Additional charge over \$100,000 Market per \$1k 5.01 10% \$500,001 to \$1,000,000 Fee Market per application 3,968.00 10% Additional charge over \$500,000 Market per \$1k 3.72 10% Exceeding \$1,000,000 Fee Market per application 5,876.00 10% Additional charge over \$1M Construction Certificates with Performance Solution Assessment in excess of 3 Hours Applications which require referral to Fire and Rescue NSW (FRNSW) will incur an administration fee and a FRNSW fee. Fee Administration Fee - Referral to FRNSW Assessment of Unauthorised Works outside scope of DA & CC Fee Market per hour 246.00 10% Assessment of Unauthorised Works outside scope of DA & CC Fee Market per hour 246.00 0% Class 10a & 10b Buildings (associated with Class 1 dwellings only)	Additional charge over \$10,000	Market	per \$1k	8.84	10%
Additional charge over \$100,000 \$500,001 to \$1,000,000 Fee	\$100,001 to \$500,000				
\$500,001 to \$1,000,000 Fee Market per application 3,968.00 10% Additional charge over \$500,000 Market per \$1k 3.72 10% Exceeding \$1,000,000 Fee Market per application 5,876.00 10% Additional charge over \$1M Market per \$1k 2.61 10% Construction Certificates with Performance Solution Assessment in excess of 3 Hours Applications which require referral to Fire and Rescue NSW (FRNSW) will incur an administration fee and a FRNSW fee. Fee Market per hour 246.00 10% Assessment of Unauthorised Works outside scope of DA & CC Fee Market per hour 246.00 0% Class 10a & 10b Buildings (associated with Class 1 dwellings only)	Fee	Market	per application	1,893.00	10%
Fee Market per application 3,968.00 10% Additional charge over \$500,000 Market per \$1k 3.72 10% Exceeding \$1,000,000 Fee Market per application 5,876.00 10% Additional charge over \$1M per \$1k 2.61 10% Construction Certificates with Performance Solution Assessment in excess of 3 Hours Applications which require referral to Fire and Rescue NSW (FRNSW) will incur an administration fee and a FRNSW fee. Fee Market per hour 246.00 10% Assessment of Unauthorised Works outside scope of DA & CC Fee Market per hour 246.00 0% Class 10a & 10b Buildings (associated with Class 1 dwellings only)	Additional charge over \$100,000	Market	per \$1k	5.01	10%
Additional charge over \$500,000 Exceeding \$1,000,000 Fee Market per application 5,876.00 10% Additional charge over \$1M Performance Solution Assessment in excess of 3 Hours Applications which require referral to Fire and Rescue NSW (FRNSW) will incur an administration fee and a FRNSW fee. Fee Market per hour 246.00 10% Administration Fee - Referral to FRNSW Market per application 168.00 10% Assessment of Unauthorised Works outside scope of DA & CC Fee Market per hour 246.00 0% Class 10a & 10b Buildings (associated with Class 1 dwellings only)	\$500,001 to \$1,000,000				
Exceeding \$1,000,000 Fee Market per application 5,876.00 10% Additional charge over \$1M Market per \$1k 2.61 10% Construction Certificates with Performance Solution Assessment in excess of 3 Hours Applications which require referral to Fire and Rescue NSW (FRNSW) will incur an administration fee and a FRNSW fee. Fee Market per hour 246.00 10% Assessment of Unauthorised Works outside scope of DA & CC Fee Market per hour 246.00 0% Class 10a & 10b Buildings (associated with Class 1 dwellings only)	Fee	Market	per application	3,968.00	10%
Fee Market per application 5,876.00 10% Additional charge over \$1M Market per \$1k 2.61 10% Construction Certificates with Performance Solution Assessment in excess of 3 Hours Applications which require referral to Fire and Rescue NSW (FRNSW) will incur an administration fee and a FRNSW fee. Fee Market per hour 246.00 10% Administration Fee - Referral to FRNSW Market per application 168.00 10% Assessment of Unauthorised Works outside scope of DA & CC Fee Market per hour 246.00 0% Class 10a & 10b Buildings (associated with Class 1 dwellings only)	Additional charge over \$500,000	Market	per \$1k	3.72	10%
Additional charge over \$1M	Exceeding \$1,000,000				
Construction Certificates with Performance Solution Assessment in excess of 3 Hours Applications which require referral to Fire and Rescue NSW (FRNSW) will incur an administration fee and a FRNSW fee. Fee Market per hour 246.00 10% Administration Fee - Referral to FRNSW Market per application 168.00 10% Assessment of Unauthorised Works outside scope of DA & CC Fee Market per hour 246.00 0% Class 10a & 10b Buildings (associated with Class 1 dwellings only)	Fee	Market			10%
Assessment in excess of 3 Hours Applications which require referral to Fire and Rescue NSW (FRNSW) will incur an administration fee and a FRNSW fee. Fee Market per hour 246.00 10% Administration Fee - Referral to FRNSW Market per application 168.00 10% Assessment of Unauthorised Works outside scope of DA & CC Fee Market per hour 246.00 0% Class 10a & 10b Buildings (associated with Class 1 dwellings only)	Additional charge over \$1M	Market	per \$1k	2.61	10%
Applications which require referral to Fire and Rescue NSW (FRNSW) will incur an administration fee and a FRNSW fee. Fee Market per hour 246.00 10% Administration Fee - Referral to FRNSW Market per application 168.00 10% Assessment of Unauthorised Works outside scope of DA & CC Fee Market per hour 246.00 0% Class 10a & 10b Buildings (associated with Class 1 dwellings only)					
(FRNSW) will incur an administration fee and a FRNSW fee. Fee Market per hour 246.00 10% Administration Fee - Referral to FRNSW Market per application 168.00 10% Assessment of Unauthorised Works outside scope of DA & CC Fee Market per hour 246.00 0% Class 10a & 10b Buildings (associated with Class 1 dwellings only)					
Fee Market per hour 246.00 10% Administration Fee - Referral to FRNSW Market per application 168.00 10% Assessment of Unauthorised Works outside scope of DA & CC Fee Market per hour 246.00 0% Class 10a & 10b Buildings (associated with Class 1 dwellings only)					
Administration Fee - Referral to FRNSW Market per application 168.00 10% Assessment of Unauthorised Works outside scope of DA & CC Fee Market per hour 246.00 0% Class 10a & 10b Buildings (associated with Class 1 dwellings only)				040.00	400/
Assessment of Unauthorised Works outside scope of DA & CC Fee Market per hour 246.00 0% Class 10a & 10b Buildings (associated with Class 1 dwellings only)			•		
outside scope of DA & CC Fee Market per hour 246.00 0% Class 10a & 10b Buildings (associated with Class 1 dwellings only)		Market	per application	168.00	10%
Fee Market per hour 246.00 0% Class 10a & 10b Buildings (associated with Class 1 dwellings only)					
Class 10a & 10b Buildings (associated with Class 1 dwellings only)		Market	ner hour	246.00	0%
(associated with Class 1 dwellings only)		Warket	pernoui	240.00	0 70
	-				
Cost of Work	•				
Up to \$10,000 Market per application 667.00 10%		Market	per application	667.00	10%
• • • • • • • • • • • • • • • • • • • •	•				10%
		Market			10%
Construction Certificate or	-			,	
Complying Development Certificate					
- Sustainable Installations					
Applications exclusively for sustainable installations	Applications exclusively for sustainable installations				
less than \$2 million (e.g.: rainwater tanks, solar panels,					
greywater treatment systems)					
Fee (Council Fees Waived) Zero per application 0.00 0%	Fee (Council Fees Waived)	Zero	per application	0.00	0%

DRAFT SCHEDULE OF FEES	S & CHAR	GES 2023/2024		
Description	Pricing Code	Unit of Measure	\$ Fee	GST
BUILDING		mououro		
CONSTRUCTION CERTIFICATE OR				
COMPLYING DEVELOPMENT CERTIFICATE -				
under the EP&A Act 1979				
Consultancy Services				
BCA Reports Consultancy Fee - Review Prior to DA	Market	per hour	246.00	10%
Submission/BCA Upgrade Reports or where				
applications are required to be reviewed before determining an application for occupation certificate				
	Maulcat		200.00	400/
Other Building Related Consultancies or where older applications are required to be reviewed	Market	per inspection	380.00	10%
or unforeseen additional consultancy contingency				
fees & charges outside Principal Certifier functions				
AMENDMENT TO CONSTRUCTION CERTIFICATE OR				
COMPLYING DEVELOPMENT CERTIFICATE -				
under the EP&A Act 1979 Where additional cost of amended works				
can be established				
Up to \$10,000				
Fee	Market	per application	597.00	10%
\$10,001 to \$100,000	Markot	por application	007.00	1070
Fee	Market	per application	597.00	10%
Additional charge over \$10,000	Market	per \$1k	8.83	10%
\$100,001 to \$500,000		' '		
Fee	Market	per application	1,410.00	10%
Additional charge over \$100,000	Market	per \$1k	5.02	10%
\$500,001 to \$1,000,000				
Fee	Market	per application	3,510.00	10%
Additional charge over \$500,000	Market	per \$1k	3.72	10%
Exceeding \$1,000,000				
Fee	Market	per application	5,424.00	10%
Additional charge over \$1,000,000	Market	per \$1k	2.61	10%
Where additional cost of amended works				
cannot be established		P. P.	507.00	400/
Fee	Market	per application	597.00	10%
Additional fee where assessment is in excess of 2 hours	Market	per hour	246.00	10%
ADVERTISING/NOTIFICATION FEES FOR COMPLYING				
DEVELOPMENT APPLICATIONS				
Notification Fee (Clause 130AB - Complying Development				
& Fire Safety Regulation)				
Application that involves a new dwelling or an addition to	Market	per application	308.00	10%
an existing dwelling on land in a residential zone				

DRAFT SCHEDULE OF FEES	& CHARG	ES 2023/2024		
Description	Pricing Code	Unit of Measure	\$ Fee	GST
BUILDING				
FEES FOR COUNCIL ACTING AS PRINCIPAL CERTIFIER -				
EP&A ACT 1979 Where Construction Certificate/Complying Development				
Certificate issued by Council				
Inspection fees				
Residential Dwellings (Class 1a & 1b)	Market	per inspection	260.00	10%
Mandatory Inspection prior to issuing of CC or CDC	Market	per inspection	260.00	10%
(Existing Buildings Class 1a & 1b)				
Class 10 & 10b Buildings & Signs	Market	per inspection	260.00	10%
Class 2-9 Buildings	Market	per inspection	385.00	10%
Class 5 & 6 Inspections - Food Shops	Market	per inspection	385.00	10%
Mandatory Inspection prior to issuing of CC or CDC (Existing Buildings Class 2-9)	Market	per inspection	385.00	10%
Application for Occupation Certificate				
Based on cost of works				
Occupation Certificate				
Up to \$100,000	Market	per application	265.00	10%
Between \$100,000 and \$500,000	Market	per application	759.00	10%
Greater than \$500,000	Market	per application	1,508.00	10%
Final Inspection Development Consent where no CC or CDC				
has been issued, including change of use				
Assessment Fee - Review DA File	Market	per hour	246.00	0%
Residential Dwellings (Class 1a & 1b)	Market	per inspection	260.00	10%
Class 2-9 Buildings	Market	per inspection	385.00	10%
Premium Inspection Fee			005.00	400/
Over and above the mandatory requirements	Market	per inspection	385.00	10%
Inspection of Unauthorised Works outside scope of DA & CC (Classes 1 & 10)	Market	per inspection	260.00	10%
Inspection of Unauthorised Works outside scope of DA & CC (Class 2-9)	Market	per inspection	385.00	10%
Re-inspection due to work incomplete				
Fee	Market	per inspection	385.00	10%
Multiple Unit Inspection Fee				
(in addition to critical stage inspections) 6 items or more	Dorticl Coot	nor itom	67.00	10%
Less than 6 items	Partial Cost	per hr or part	385.00	10%
Appointment of Principal Certifier where	Partial Cost	per ni oi part	363.00	1070
Construction Certificate /				
Complying Development Certificate				
issued by Private Certifier				
Review of Construction Certificate				
Fee	Market	per hour	246.00	0%
Inspection Fees				
Residential Dwellings - Class 1a & 1b	Market	per inspection	354.00	10%
Residential Dwellings - Class 10 & 10b Buildings & Signs	Market	per inspection	354.00	10%
Class 2-9 Buildings	Market	per inspection	421.00	10%
REGISTRATION OF PRIVATELY CERTIFIED CONSTRUCTION /				
COMPLYING DEVELOPMENT / OCCUPATION / SUBDIVISION CERTIFICATES				
Registration Fee				
Fee	Legislative	per certificate	36.00	0%

DRAFT SCHEDULE OF FEES	S & CHAR	GES 2023/2024		
Description	Pricing Code	Unit of Measure	\$ Fee	GST
BUILDING				
ACTIVITIES REQUIRING APPROVAL OF COUNCIL -				
under section 68 of the LGA Act 1993				
S68D (1-6) Community Land or Temporary Structures				
erected on land under the control of Council				
Assessment Fee	Market	per approval	396.00	0%
Additional fee where assessment is in excess of 2 hours	Market	per hour	246.00	0%
Inspection Fee (minimal structures 1-3)	Market	per inspection	374.00	0%
Inspection Fee (moderate structures 4-6)	Market	per inspection	744.00	0%
Inspection Fee (multiple structures greater than 6)	Market	per inspection	1,113.00	0%
S68E (1-2) Public Roads - items placed on, in or above a public road				
Assessment Fee	Market	per application	395.00	0%
Additional fee where assessment is in excess of 2 hours	Market	per hour	246.00	0%
Inspection Fee	Market	per inspection	374.00	0%
S68F(5) - Install or Operate Amusement Devices		' '		
Commercial Organisations				
Application Fee, up to maximum fee	Market	per amusement device	347.00	0%
Maximum fee	Market	per application	1,180.00	0%
Inspection Fee	Market	per inspection	374.00	0%
Non-Profit Organisations		poopoo	000	0.70
Application Fee, up to maximum fee	Market	per amusement	181.00	0%
		device		
Maximum fee	Market	per application	412.00	0%
Inspection Fee	Market	per inspection	199.00	0%
ACTIVITIES REQUIRING APPROVAL OF COUNCIL -				
S68 LGA 1993 S68C(6) - Approval for Installation of				
On Site Sewer Management Systems				
Infrastructure Cost				
Not exceeding \$10,000	Market	per application	337.00	0%
\$10,000 to \$100,000	Market	per application	467.00	0%
\$100,000 to \$500,000	Market	per application	875.00	0%
\$500,000 to \$1,000,000	Market	per application	2,082.00	0%
Exceeding \$1,000,000	Market	per application	3,299.00	0%
S68C(6) - Approval to Operate	Market	рег аррисации	3,299.00	0 70
On Site Sewer Management Systems				
Additional Cost of Work				
Not Exceeding \$10,000	Market	per application	270.00	0%
\$10,000 to \$100,000			336.00	0%
	Market Market	per application per application		
\$100,000 to \$500,000	Market Market	• • •	739.00	0% 0%
\$500,000 to \$1,000,000	Market	per application	1,865.00	0%
Exceeding \$1,000,000	Market	per application	3,137.00	0%

DRAFT SCHEDULE OF FEES 8	& CHARG	ES 2023/2024		
Description	Driging	Unit of	¢ Eoo	GST
Description	Pricing Code	Unit of Measure	\$ Fee	<u> </u>
BUILDING				
ACTIVITIES REQUIRING APPROVAL OF COUNCIL -				
S68 LGA 1993				
S68C(6) - On Site Sewer Management Systems				
Amended Applications	NA		400.00	00/
Infrastructure Cost less than \$100,000 (Minor Amendment)	Market	per application	133.00	0%
Infrastructure Cost less than \$100,000 (Major Amendment)	Market	per application	335.00	0%
Infrastructure Cost between \$100,000 and \$500,000 (Minor Amendment)	Market	per application	198.00	0%
Infrastructure Cost between \$100,000 and \$500,000 (Major Amendment)	Market	per application	403.00	0%
Infrastructure Cost between \$500,000 and \$1,000,000 (Minor Amendment)	Market	per application	335.00	0%
Infrastructure Cost between \$500,000 and \$1,000,000 (Major Amendment)	Market	per application	468.00	0%
Infrastructure Cost greater than \$1,000,000 (Minor Amendment)	Market	per application	468.00	0%
Infrastructure Cost greater than \$1,000,000 (Major Amendment)	Market	per application	610.00	0%
Inspection Fee (fee for service)	Market	per hour	116.00	0%
AMENDMENTS TO APPROVALS ISSUED UNDER S68 LGA 1993				
Assessment Fee	Market	per assessment	395.00	0%
Additional fee where assessment is in excess of 2 hours	Market	per hour	246.00	0%
COMPLIANCE COSTS - MONITORING OF ORDER AND				
COMPLIANCE				
Compliance Costs associated with the monitoring				
and/or compliance of an POEO Act Order				
Compliance Cost Notices -	Legislative	per officer	Fee	0%
S104 Protection of the Environment Operations Act 1997			_	201
Monitoring of clean up notice and/or prevention/prohibition notice	Legislative	per officer	Fee	0%
Additional Fees Incurred (cost to the City)	Market	per investigation	Fee	0%
Compliance Costs associated with the monitoring		1 3		
and/or compliance of an EP&A Act Order				
Compliance Cost Notices - Sch 5 item EP&A Act 1979	Legislative	per notice	Fee	10%
Cost Compliance Inspection Fee		per inspection	59.50	10%
Cost Compliance Referral fee	Partial Cost	per referral	178.00	10%
Cost Compliance (Notice of Intention) fee	Partial Cost	per notice	119.00	10%
Cost Compliance (Order) fee	Partial Cost	•	59.50	10%
OTHER CERTIFICATES				
Swimming Pool Barrier Certificates				
Application for Exemption from barrier (s22 Swimming Pools Act)	Legislative	per certificate	250.00	0%
Swimming Pool Barrier (Initial Inspection)	Legislative	per inspection	150.00	10%
Swimming Pool Barrier (Initial Inspection) Swimming Pool Barrier (Follow up Inspection)	Legislative	per inspection	100.00	10%
RECORD SEARCH AND INFORMATION REQUESTS				
Building Information Certificate				
Copy of existing certificate	Legislative	per document	13.00	0%

DRAFT SCHEDULE OF FEES 8	& CHARG	ES 2023/202	4	
Description	Pricing Code	Unit of Measure	\$ Fee	GST
REGULATORY				
INSPECTION FEES Note: Minimum inspection time of half an hour. Additional time is charged on a pro-rata basis.				
Hairdressing Shops/Beauty Salons/Skin Penetration Inspection Fee (applies to routine beauty/skin penetration premises, justified beauty/skin penetration complaints). Also includes re-inspection of initial inspection where the result is non-compliant or takes > 10 minutes, and subsequent Improvement notice re-inspection after initial re-inspection	Partial Cost	per half hour	116.00	0%
Sex Industry Premises				
Fee Places of Shared Accommodation	Partial Cost	per half hour	116.00	0%
Fee	Partial Cost	per half hour	116.00	0%
Places of Shared Accommodation -		•		
operated by registered charities Fee	Zero	per half hour	0.00	0%
Boarding House Act Inspection	Zeio	per riali rioui	0.00	0 70
Fee	Partial Cost	per inspection	116.00	0%
Food Premises	D (1.10)		440.00	00/
Inspection Fee (applies to routine food premises inspections, justified food premises complaints, high risk temporary, and mobile food vending vehicles with high or moderate inspection result)	Partial Cost	per half hour	116.00	0%
Reinspection Fee (fixed, mobile and temporary premises) - where inspection takes <10 minutes and is compliant. Includes reinspection of initial inspection, subsequent Improvement Notice reinspections after initial reinspection, prohibition order	Zero	per half hour	0.00	0%
Reinspection Fee (fixed, mobile and temporary premises) - where result in non-compliant or inspection takes >10 minutes. Includes reinspection of initial inspection, subsequent Improvement Notice reinspections after initial reinspection, prohibition order	Partial Cost	per half hour	160.00	0%
Temporary Food Administration Fee				
(fee based on one initial inspection of each registered temporary food premises within any financial year) Standard Administration Fee				
Note: this fee is based on one initial inspection of each registered temporary food premises within any financial year.				
Temporary Food Premise - High Risk	Partial Cost	•	235.00	0%
Temporary Food Premise - Low Risk Charitable/Not for Profit	Partial Cost Zero	per stall	170.00 0.00	0% 0%
Administration Fee - Late Submission of Temporary Food	2010	por otali	0.00	070
Application				
Note: temporary food applications are required 10 working days before the event. If the application is not received in time, this fee will apply.				
Fee - up to 3 temporary food event stalls		per application	265.00	0%
Fee - more than 3 but not more than 7 temporary food event stalls			707.00	0%
Fee - more than 7 but not more than 20 temporary food event stalls	Partial Cost	per application	1,769.00	0%
Fee - more than 20 temporary food event stalls	Partial Cost	per application	2,000.00	0%

DRAFT SCHEDULE OF FEES 8	& CHARG	ES 2023/2024		
Description	Pricing Code	Unit of Measure	\$ Fee	GST
REGULATORY				
INSPECTION FEES				
Sampling of Food Premises for Bacteriological Analysis				
Fee	Partial Cost	per sample	116.00	0%
Swimming/Spa Pools inspection (inspection includes chemical test of water)				
Fee	Partial Cost	per half hour	116.00	0%
Sampling of Pool Water for Bacteriological Analysis	D (1.10)		110.00	00/
Fee	Partial Cost	per sample	116.00	0%
Food Administration Fee				
Fee includes one inspection				
Up to and including 5 food handlers	Legislative	per premises	380.00	0%
Up to and including 5 food handlers (5 star Scores on Doors business)	Legislative	per premises	255.00	0%
Up to and including 5 food handlers (low risk handlers)	Legislative	per premises	89.00	0%
More than 5 but not more than 50 food handlers	Legislative	per premises	720.00	0%
More than 5 but not more than 50 food handlers (5 star Scores on Doors business)	Legislative	per premises	483.00	0%
More than 50 food handlers	Legislative	per premises	2,120.00	0%
More than 50 food handlers (5 star Scores on Doors business)	Legislative	per premises	1,450.00	0%
Charitable/Not for Profit	Zero	per premises	0.00	0%
Environmental Auditing/Inspection Fee (includes audit inspections of underground petroleum storage tanks)				
Fee	Full Cost	per inspection	235.00	0%
Water Cooling, Evaporative Cooling and Warm Water Systems				
Cooling Water System Sampling Fee	Partial Cost	per sample	116.00	0%
Inspection fee - cooling water system	Partial Cost	per inspection, per cooling water system	249.00	0%
Audit Certificate Submission fee	Full Cost	per certificate	108.00	0%
Risk Management Plan Certificates Submission Fee	Full Cost	per certificate	108.00	0%
HEALTH APPROVALS				
Mobile Food Vending Approval Fees				
Food Truck Application Fee	Full Cost	per application per annum	600.00	0%
Food Van Application Fee	Full Cost	per application per annum	400.00	0%
Temporary Health Inspection (includes hair/beauty, skin penetration premises) Short Term Event				
Commercial	Full Cost	per stall	78.00	0%
Community	Partial Cost	•	28.00	0%
Charitable/Not for Profit	Zero	per stall	0.00	0%
Administration Fee - Late Submission of Skin Penetration Applications		•		
Please note: applications are required 10 working days before the event. If the application is not received in time, an administration fee, based on the number of stalls per event application, will apply.				
Administration Fee	Partial Cost	per stall, per event application	88.00	0%

DRAFT SCHEDULE OF FEES (& CHARG	ES 2023/2024		
Description	Pricing Code	Unit of Measure	\$ Fee	GST
REGULATORY				
PUBLIC HEALTH ACT NOTIFICATIONS				
Skin Penetration Premises				
Fixed premises, Mobile premises and Temporary skin penetration stalls are required to submit a notification, and this fee is applicable. However, this fee is not applicable to notifications received for mobile skin premises, if the occupier of the premises does not reside in the City of Sydney local government area.				
Fee	Legislative	per notification	100.00	0%
Water Cooling, Evaporative Cooling and Warm Water Systems	· ·	·		
Fee	Legislative	per notification	115.00	0%
Public Swimming Pools and Spa Pools				
Fee	Legislative	per notification	100.00	0%
HEALTH ENFORCEMENT				
Notices or Orders				
Administrative Fee - Part 4	Legislative	per notice	785.00	0%
Protection of the Environment Operations Act 1997				
Issue Improvement Notices (Food Act) - includes initial re-inspection	Legislative	per notice	330.00	0%
Issue Improvement Notices and Prohibition Orders -	Legislative	per notice	560.00	0%
Regulated Systems	· ·	·		
Issue Improvement Notices and Prohibition Orders -	Legislative	per notice	270.00	0%
Swimming Pools, Spa's and Skin Penetration				
Re-Inspection Fee subject to Prohibition Order (minimum charge: half hour; maximum charge: 2 hours)	Legislative	per hour	250.00	0%

DRAFT SCHEDULE OF FEES 8	& CHARG	ES 2023/2024		
Description	Pricing Code	Unit of Measure	\$ Fee	GST
REGULATORY		ououi o		
SUPPLY OF INFORMATION				
Notices or Orders				
Viewing	Zero	per page	0.00	0%
Photocopying - A4 size	Full Cost	per page	2.00	0%
Inspection History Data - Current Proprietors Only In relation to Food Premises, Hairdressing Shops, Beauty Salons, Premises used for Skin Penetration procedures, Places of Shared Accommodation.				
Viewing	Zero	per page	0.00	0%
Photocopying - A4 size	Full Cost	per page	2.00	0%
Food Hygiene Education Course				
No charge for this course - not accredited trainers	_			
Fee	Zero	per person	0.00	10%
Fire Safety and Egress Notices	_			201
Viewing	Zero	per page	0.00	0%
Photocopying - A4 copies	Full Cost	per page	2.00	0%
Enquiry re Fire Safety of Property Requiring Inspection	Dorticl Cost	nor application	E20 00	100/
Fee Fire Safety - Stay of Penalty Infringement Application (re: Annual Fire Safety Statement)	Partial Cost	per application	530.00	10%
Fee	Full Cost	per application	455.00	0%
ESSENTIAL SERVICES Annual Fire Safety Statement Inspection of premises regarding Annual Fire Safety Statement Annual Fire Safety Statement Administration fee	Partial Cost Market	per certificate per statement	208.00 85.00	10% 0%
UNATTENDED PROPERTY IN PUBLIC SPACES				
Class 1 unattended items				
Personal items				
Transportation, Storage and Serving of Notice Class 2 unattended items Shared device	Legislative	per item	114.00	0%
Transportation, Storage and Serving of Notice	Legislative	per item	228.00	0%
Class 3 unattended items Motor Vehicles	Logislative	peritem	220.00	070
Transportation and Serving of Notice	Legislative	per item	390.00	0%
Storage fee	Legislative	per day	11.00	0%
IMPOUNDED ANIMAL O				
IMPOUNDED ANIMALS				
Cost of Release	Full Cost	nor animal	Fee	0%
As per contract	Full Cost	per animal	гее	U 70
CAT TRAP HIRE Security Deposit				
Fee	Security Deposit	per hire	100.00	0%
Trap Hire Fees	7	man hine	0.00	400/
Pensioner	Zero	per hire	0.00	10%
Resident 1 to 7 days	Market	nor hire	15.00	10%
8 or more days	Market	per hire per day	8.00	10%
o or more days	iviai N o l	per uay	0.00	10 /0

DRAFT SCHEDULE OF FEES 8	& CHARG	ES 2023/2024	l.	
Description	Pricing	Unit of	\$ Fee	GST
REGULATORY	Code	Measure		
COMPANION ANIMALS				
Animal Registrations (Companion Animals Act 1998)				
Applies to all dogs and cats born, bought or sold from 1 July 1999				
Entire Animal (not desexed)				
Registration Fee - Dog - not desexed	Legislative	per animal	234.00	0%
Registration Fee - Cat - not desexed	Legislative	per animal	59.00	0%
Note: for cats not desexed, and over 4 months of age, an annual permit fee applies, in addition to the registration fee - please refer to Annual Animal Permit fees outlined below.				
Entire Animal - not desexed on veterinary recommendation				
A letter recommending exemption from desexing prior to registration is required from a veterinarian.				
Registration Fee - Dog - not desexed (per recommendation)	Legislative	per animal	69.00	0%
Registration Fee - Cat - not desexed (per recommendation)	Legislative	per animal	59.00	0%
Desexed Animal				
Registration Fee - Desexed Dog	Legislative	per animal	69.00	0%
Registration Fee - Desexed Cat	Legislative	per animal	59.00	0%
Reduced Fees for desexed animals purchased from				
an eligible pound or shelter:				
Registration Fee - Dog	Legislative	per animal	0.00	0%
Registration Fee - Cat	Legislative	per animal	0.00	0%
Reduced Fees for Recognised Breeders:				201
Registration Fee - Dog	Legislative	per animal	69.00	0%
Registration Fee - Cat	Legislative	per animal	59.00	0%
Reduced Fees for Eligible Pensioners: Reduced fees are available for eligible pensioners where an animal is either desexed, or a letter recommending exemption from desexing prior to registration is provided by a veterinarian				
Desexed Animal - First Animal	Zero	per animal	0.00	0%
Desexed Animal - Additional	Partial Cost	•	10.00	0%
Assistance Animal	Legislative	per animal	0.00	0%
Non-Resident Pensioners	Ü	•		
Desexed Animal - Legislated Registration Fee applies Late Fees	Legislative	per animal	29.00	0%
Where registration fee is not paid within legislated 28 days	Legislative	per animal	19.00	0%
Annual Animal Permits	_			
Late Fees Where permit fee is not paid within legislated 28 days	Legislative	per animal	19.00	0%
Cats Exemptions apply for all cats registered by 21 July 2020. From 22 July 2020, exemptions apply for all cats kept for breeding purposes by members of recognised breeding bodies, and cats which cannot be desexed for medical reasons.				
Annual Permit Fee - Cat not desexed by 4 months of age	Legislative	per animal	85.00	0%
Dogs				
Annual Permit Fee - Dog of restricted breed	Legislative	per animal	206.00	0%
Annual Permit Fee - Dog declared dangerous	Legislative	per animal	206.00	0%
Certificates of Compliance				
Certificate of Compliance - Enclosures	Legislative	per certificate	150.00	0%
Reviews Review of Menacing/Dangerous Dog Declaration	Partial Cost	per declaration	350.00	0%

DRAFT SCHEDULE OF FEES	& CHARG	ES 2023/2024		
Description	Pricing	Unit of	\$ Fee	GST
	Code	Measure		
REGULATORY				
COMPANION ANIMALS				
Desexing Fees				
Available to Eligible Pensioners, and Health Care Card Holders				
Subsidised Cat Desexing (male/female)	Partial Cost	•	54.00	10%
Subsidised Dog Desexing (male)	Partial Cost	. •	140.00	10%
Subsidised Dog Desexing (bitch)	Partial Cost	per dog	192.00	10%
BUSKING APPROVALS				
Permit Fees				
Annual permit (expiry 12 months from date applied for)	Market	per permit	47.00	0%
Quarterly permit (3 monthly)	Market	per permit	13.00	0%
Special busking permit safety review	Market	per permit	105.00	0%
REPLACEMENT PERMITS				
Replacement permit - 12 month permit	Market	per permit	6.00	0%
Replacement permit - 3 month permit	Market	per permit	6.00	0%
PREMISES NUMBERS				
Application fee for premises numbers other than those				
assigned				
CBD	Full Cost	per permit	240.00	0%
Non-CBD	Full Cost	per permit	170.00	0%
TREE INSPECTIONS				
Application for tree removal, inspection/approval				
Fee	Partial Cost	per approval	95.00	0%
STREET TREE PLANTING FOR DEVELOPMENT				
400 litre trees (supply, plant and establishment maintenance)				
Fee	Market	each	2,800.00	0%
200 litre trees (supply, plant and establishment maintenance)			_,000.00	0.0
Fee	Market	each	2,000.00	0%
100 litre trees (supply, plant and establishment maintenance)			_,000.00	0.0
Fee	Market	each	1,500.00	0%
			1,000.00	0,0

DRAFT SCHEDULE OF FEES	& CHAR	GES 2023/2024		
Description	Pricing Code	Unit of Measure	\$ Fee	GST
CONSTRUCTION REGULATION				
HOISTING				
Application, Amendment and Approval to extend an approval				
for hoisting over roads using site-based devices				
Application Fee	Full Cost	per application	395.00	0%
HOARDINGS AND HOISTING				
Application, Amendment and Approval to extend an approval				
for the erection of a hoarding on the public way				
Type A Hoarding Application	Full Cost	per application	395.00	0%
Type B Hoarding Application	Full Cost	per application	776.00	0%
Amendment and extension of an approval	Full Cost	per application	395.00	0%
Refunding of a fee prior to the expiry of an approval	Full Cost	per application	395.00	0%
Inspection Fee (including pre-approval or site establishment	Market	per inspection	374.00	0%
inspection fee, inspection of graphics)	Markot	por mopodion	07 1.00	070
Neighbour notification for hoardings over laneways or referral	Full Cost	per application	260.00	0%
to another authority (TransDev, Light Rail)				
"A" Type Hoardings				
Without Traffic Barrier				
Outside City Centre	Full Cost	lineal mt/week	8.65	0%
City Centre	Full Cost	lineal mt/week	11.65	0%
With Traffic Barrier Along the Kerb line				
Outside City Centre	Full Cost	lineal mt/week	10.14	0%
City Centre	Full Cost	lineal mt/week	14.46	0%
"B" Type Hoardings (including Cantilevered Hoardings)	i dii Ooot	iiilodi iili wook	1 1.10	0 70
Without Sheds				
Outside City Centre	Full Cost	lineal mt/week	11.65	0%
City Centre	Full Cost	lineal mt/week	16.38	0%
With Single Storey Site Sheds or Storage of Materials on Decks -	i un cost	iiileai iiil/week	10.50	0 70
Single row sheds				
Outside City Centre	Full Cost	lineal mt/week	17.08	0%
City Centre	Full Cost	lineal mt/week	31.34	0%
With Single Storey Site Sheds or Storage of Materials on Decks -	i un cost	iiileai iiil/week	31.54	0 70
Double row sheds				
Outside City Centre	Full Cost	lineal mt/week	34.16	0%
City Centre	Full Cost	lineal mt/week	62.71	0%
With Double Storey Site Sheds - Single row sheds	i dii Ooot	iiilodi iili wook	02.71	0 70
Outside City Centre	Full Cost	lineal mt/week	33.18	0%
City Centre	Full Cost	lineal mt/week	46.70	0%
With Double Storey Site Sheds - Double row sheds	i un cost	micai mil/week	+0.70	0 70
	Full Cost	lineal mt/week	66.46	0%
Outside City Centre	Full Cost	lineal mt/week	93.94	0%
City Centre	ruii Cost	iiileai iiil/week	ჟა.ყ 4	U 70

DRAFT SCHEDULE OF FEES	& CHARC	GES 2023/2024		
Description	Pricing Code	Unit of Measure	\$ Fee	GST
CONSTRUCTION REGULATION				
HOARDINGS AND HOISTING				
Hoarding Occupation Fee - forming a work/storage compound area - refer to the map in the City's				
Hoarding and Scaffolding Guidelines				
Zone 1 - City Centre	Market	per m2/week	15.52	0%
Zone 2 - All other areas (non-City Centre)	Market	per m2/week	7.76	0%
Performance Bond for Hoarding on Footway Minimum \$10,000 / Maximum \$100,000				
"A" Type Hoardings				
Granite paving (without protective coverings)	Security Deposit	per sq mt of coverage	723.00	0%
"B" Type Hoardings				
Non-granite paving	Security Deposit	per lineal mt	1,440.00	0%
Granite paving	Security Deposit	per sq mt of coverage	723.00	0%
BARRICADES				
Placement on Footway				
Fee	Market	per week or part thereof	104.00	0%
Emergency Barricades and Lights				
Initial attendance (call-out)	Full Cost	each	360.00	0%
Time charge on site	Full Cost	per hour	71.40	0%
CRANE OPERATIONS				
Approval to stand and operate a mobile crane, cherry-picker, concrete boom pump, travel tower, boom lift, scissor lift etc				
Usage Fee	Market	per day or part thereof	205.00	0%
Usage Fee for the City's contractors	Market	per year or part thereof	205.00	0%
Fee to amend application	Market	per day or part thereof	205.00	0%
Hoisting activity over roadway from site installed devices,				
cranes, personnel hoist, materials hoist, swinging stage, master climber etc				
Fee	Market	per application	395.00	0%
Crane and Other Road Operations - Involving Temporary Partial Road Closure				
Major road lane closure - per lane	Market	per day or part thereof	1,331.00	0%
Minor road lane closure - per lane	Market	per day or part thereof	665.00	0%
Minor road lane closure - single residential dwelling only	Market	per day or part thereof	229.00	0%

DRAFT SCHEDULE OF FEES	& CHARG	ES 2023/2024	4	
Description	Pricing Code	Unit of Measure	\$ Fee	GST
CONSTRUCTION REGULATION		······································		
TEMPORARY FOOTPATH CROSSINGS				
Standard Footway Crossing or Standard Conduit Ramp (in accordance with the City's specification and constructed to the City's satisfaction)				
Fee	Market	per week or part thereof	104.00	0%
Standard Footway Crossing or Standard Conduit Ramp - for purpose of cleaning grease traps (in accordance with the City's specification and constructed to the City's satisfaction)				
Per week or part thereof	Partial Cost	per approval	94.00	0%
Per month or part thereof		per approval	166.00	0%
Per year or part thereof	Partial Cost	per approval	629.00	0%
TEMPORARY WORKS Hoarding Occupation Fee - forming a work/storage compound area - refer to the map in the City's Hoarding and Scaffolding Guidelines				
Zone 1 - City Centre	Market	per m2/week	15.52	0%
Zone 2 - All other areas (non-City Centre)	Market	per m2/week	7.76	0%
Mobile scaffolds, concrete line pumps, ladders,		•		
abseil/rope access etc				
Fee	Market	per week or part thereof	104.00	0%
Fee to amend application	Market	per week or part thereof	104.00	0%
Loading/Unloading - single residential properties only	Market	per week or part thereof	307.00	0%
OTHER PERFORMANCE BONDS Trees impacted by development (as required under a development or building application, or as advised by the City Greening and Leisure unit)				
Security Deposit	Security Deposit	per tree	2000.00 - 20000.00	0%
WASTE CONTAINERS ON THE PUBLIC WAY -				
section 68 of the LGA Act 1993				
Applies to single residential dwellings				
Confiscation/Storage/Release Fee				
Small licenced bins 2.5m x 1.5m x 1m	Market	per container	1,050.00	0%
All other sizes exceeding above dimensions:	Market	per container	1,576.00	0%

DRAFT SCHEDULE OF FEES 8	& CHAR	GES 2023/2024		
Description	Pricing Code	Unit of Measure	\$ Fee	GST
CONSTRUCTION REGULATION				
WORKS ZONES				
See Ticket Parking Section for Parking Meter Space Removal Fees				
Deposit				
Project valued up to \$100,000	Security Deposit	per frontage	14,200.00	0%
Project valued over \$100,000	Security Deposit	per frontage	29,400.00	0%
Fees				
Application Fee (non refundable)	Full Cost	per application	1,860.00	0%
Invoice Amendment Fee (non refundable)	Full Cost	per invoice amendment	179.00	0%
Consultant Advice				
Fee (recovery of the City's costs plus 10% administration fee)	Full Cost	per occasion	Fee	0%
Core Area Works Zones All streets within area bounded by Alfred Street, Macquarie Street then Elizabeth Street to Eddy Avenue, Broadway and Wattle Street, plus Kings Cross.				
Up to 12 hours per day, for the first 12 months	Full Cost	Per lineal mtr per week	146.00	0%
Up to 12 hours per day, after 12 months	Full Cost	Per lineal mtr per week	188.00	0%
Over 12 hours per day, for the first 12 months	Full Cost	Per lineal mtr per week	188.00	0%
Over 12 hours per day, after 12 months	Full Cost	Per lineal mtr per week	216.00	0%
Note - Any fee increase approved by Council shall apply to existing and new Works Zones.				
Standard Works Zones (outside Core Area)				
Up to 12 hours per day, for the first 12 months	Full Cost	Per lineal mtr per week	94.00	0%
Up to 12 hours per day, after 12 months	Full Cost	Per lineal mtr per week	124.00	0%
Over 12 hours per day, for the first 12 months	Full Cost	Per lineal mtr per week	114.00	0%
Over 12 hours per day, after 12 months	Full Cost	Per lineal mtr per week	151.00	0%

DRAFT SCHEDULE OF FEES &	& CHARG	SES 2023/2024	1	
Description	Pricing	Unit of	\$ Fee	GST
Description	Code	Measure	Ψισο	001
PROPERTIES, ROADS AND FOOTWAYS				
FOOTWAY AND ROADWAY USAGE APPROVALS				
(including outdoor eateries)				
Rental fee for use of footway and roadway areas				
Zone 1 - Circular Quay; City Centre	Zero	per m2/annum	0.00	0%
Zone 1A - Darlinghurst; Woolloomooloo; South Sydney (East)	Zero	per m2/annum	0.00	0%
Zone 2 - Pyrmont; Ultimo; Chippendale; King St Newtown; Glebe Point Road	Zero	per m2/annum	0.00	0%
Zone 3 - South Sydney (South)	Zero	per m2/annum	0.00	0%
Zone 4 - Glebe; Forest Lodge	Zero	per m2/annum	0.00	0%
Zone 5 - Regent Street and Redfern Street Redfern	Zero	per m2/annum	0.00	0%
Zone 6 - Darlinghurst Road and William Street	Zero	per m2/annum	0.00	0%
Zone 6A - Oxford Street	Zero	per m2/annum	0.00	0%
Zone 7 - Various CBD Laneways	Zero	per m2/annum	0.00	0%
Administration Fee				
Administration Fee	Zero	per application	0.00	0%
Security Deposit Set at \$500.00 or 3 months Licence Fee, whichever is the greater. Waived for 2023/24.	Security Deposit	per licence	0.00	0%
Extension of an existing approved Footway and Roadway Usage Area, for a trial period. The extension must be granted by a Resolution of Council, and may be for a trial period of up to 12 months. Fee includes assessment, notification, and administration fees, and footway and roadway usage rental (for extended area only)	Zero	per application	0.00	0%
LICENCE FOR AIRSPACE ABOVE FOOTPATHS - (Verandahs and Balconies)				
Commercial - main streets				
Set by negotiation based on specifics of application				
Fee	Market	per m2/week	Fee + GST	10%
Commercial - other streets				
Set by negotiation based on specifics of application				
Fee	Market	per m2/week	Fee + GST	10%
ROAD CLOSURE AND SALE Application Fee Fee	Market	per application	9,120.00	0%
Additional Fee Application fee may vary based on costs incurred by the City to process application		<u>F.F2019-1</u>	2,7-0.00	2,3
Recoverable Fees (advertising, valuation etc)	Full Cost	per application	Fee	0%

Description Pricing Code Measure Properties Pro	DRAFT SCHEDULE OF FEES & CHARGES 2023/2024				
ROPERTIES. ROADS AND FOOTWAYS ROAD LEASING FRES Under sections 153,149 and 138 of the Roads Act 1993 Road Loaning Fees Rental Charge Partial Cost Partial Cos					
RODAI LEASING AND STRATALLATION of SERVICE PIPELINES, CONDUITS AND CABLES UNDER STRATAL LICENCE OR SERVICE PIPELINES, CONDUITS AND CABLES UNDER STRATAL LICENCE OR SERVICE PIPELINES, CONDUITS AND CABLES UNDER STRATAL LICENCE OR SERVICE PIPELINES, CONDUITS AND CABLES UNDER STRATAL LICENCE OR SERVICE PIPELINES, CONDUITS AND CABLES UNDER STRATAL LICENCE OR Additional clengths (in acide and in diameter and up to 20m in length Additional lengths (in a diameter and up to 20m in length Additional clenges over 20m conduits (greater than 1 km) Under ground of placed on, under or placed on, under or objected, constructed or placed on, under or objected, or objected, or objected on the conduits (greater than 1 km) Under ground on the construction of placed on, under or objected, or objected on the construction of placed on, under or over a public place (Section 611 LGA Act 1983) **Construction of the construction of the construction of placed on, under or over a public place (Section 611 LGA Act 1983) **Construction of the construction of placed on, under or over a public place (Section 611 LGA Act 1983)	Description	•		\$ Fee	GST
Road Leasing Fees Road Section	PROPERTIES, ROADS AND FOOTWAYS				
Rental Charge Application Fee Rearrange Application Fee AgST 10% Application Fee Rearrange Application Fee AgST 10% Application Fee Rearrange Rental Charge Recoverable Fees (advertising, valuation, etc) Application Fee AgST 10% Consent under S.138 Roads Act Applicable to all 8.138 consents, with the exception of Public Art Rental Charge Recoverable Fees (advertising, valuation, etc) Market per annum Fee + GST 10% Consent under S.138 Roads Act Applicable to all 8.138 consents, with the exception of Public Art Rental Charge Recoverable Fees (advertising, valuation, etc) Renoverable Fees (advertising, valuation, etc) Renoverable Fees (advertising, valuation, etc) Assignment & Sub-lease Application Fee Partial Cost per application Fee + GST 10% Assignment & Sub-lease Application Fee Partial Cost per application 770.00 10% STREET VENDING CONSENT - under section 139 of the Roads Act 1993 Administration Fee Partial Cost per application 1,160.00 0% Recoverable Fees (advertising, valuation etc) Fee Partial Cost per application 1,160.00 0% Recoverable Fees (advertising, valuation etc) Fee Partial Cost per application 5,160.00 0% Recoverable Fees (advertising, valuation etc) Fee Partial Cost per application 5,160.00 0% Recoverable Fees (advertising, valuation etc) Fee Partial Cost per application 5,160.00 0% Recoverable Fees (advertising, valuation etc) Fee Partial Cost per application 5,160.00 0% Recoverable Fees (advertising, valuation etc) Fee Partial Cost per application 5,160.00 0% Recoverable Fees (advertising, valuation etc) Fee Partial Cost per application 5,160.00 0% Recoverable Fees (advertising, valuation etc) Fee Partial Cost per application 5,160.00 0% Recoverable Fees (advertising, valuation etc) Fee Partial Cost per application 5,160.00 0% Recoverable Fees (advertising, valuation etc) Fee Partial Cost per application 6,160.00 0% Recoverable Fees (advertising, valuation etc) Fee FOR INSTALLATION of SERVICE PIPELINES, CONDUTS And Exception 5,160.00 0% Recoverable Fees (advertising, valuation etc) Fee FOR INS					
Rental Charge Application Fee Stratum Leasing Fees for Airspace above or Tunnel below Roads Rental Charge Recoverable Fees (advertising, valuation, etc) Market Rental Charge Recoverable Fees (advertising, valuation, etc) Recoverable Fees (advertising, valuation, etc) Recoverable Fees (advertising, valuation, etc) Renewals Application Fee Application Ap	·				
Application Fee Recoverable Fees (advertising, valuation, etc) Partial Cost per application Fee + GST 10% Consent under S.138 Roads Act Applicable of all S.138 consents, with the exception of Public Art Rental Charge Recoverable Fees (advertising, valuation, etc) Renewals Resoverable Fees (advertising, valuation, etc) Renewals Resoverable Fees (advertising, valuation, etc) Full Cost per application Fee + GST 10% Renewals Resoverable Fees (advertising, valuation, etc) Full Cost per application Fee + GST 10% Renewals Application Fee Partial Cost per application Fee + GST 10% Resoverable Fees (advertising, valuation, etc) Full Cost per application Fee + GST 10% Assignment & Sub-lease Application Fee Partial Cost per application 770.00 10% Assignment & Sub-lease Application Fee Partial Cost per application 770.00 10% Rental Charge Fee Partial Cost per application 770.00 10% Rental Charge Fee Partial Cost per application 770.00 10% Rental Charge Fee Reads Act 1993 Partial Cost per application 130 of the Roads Act 1993 Partial Cost per application 130 of the Roads Act 1993 Partial Cost per application 130 of the Roads Act 1993 Partial Cost per application 130 of the Roads Act 1993 Partial Cost per application 130 of the Roads Act 1993 Partial Cost per application Pee 0% Rental Charge Fee (Advertising, valuation etc) Fee Partial Cost per application Fee 0% Recoverable Fees (advertising, valuation etc) Fee Full Cost per application Fee 0% Rental Charge Per Per Per Per Per Per Per Per Per Pe	-				
Stratum Leasing Fees for Airspace above or Tunnel below Roads Rental Charge Recoverable Fees (advertising, valuation, etc) Consent under S.138 Roads Act Applicable to all S.138 Consents, with the exception of Public Art Rental Charge Recoverable Fees (advertising, valuation, etc) Recoverable Fees (advertising, valuation, etc) Renewals Application Fee Recoverable Fees (advertising, valuation, etc) Renewals Application Fee Appli			•		
Rental Charge Rental Charge Recoverable Fees (advertising, valuation, etc) Consent under \$1.38 Roads Act Applicable to all \$1.38 Roads Act Rental Charge Recoverable Fees (advertising, valuation, etc) Rental Charge Recoverable Fees (advertising, valuation, etc) Rental Charge Recoverable Fees (advertising, valuation, etc) Renewals Application Fee Application Fee Application Fee Application Fee Application Fee Partial Cost per application Recoverable Fees (advertising, valuation Fee Partial Cost per application Recoverable Fees (advertising, valuation Fee Partial Cost per application Recoverable Fees (advertising, valuation Recoverable Fees Partial Cost per application Recoverable Fees (advertising, valuation	• •	Partial Cost	per application	5,220.00	10%
Rental Charge Recoverable Fees (advertising, valuation, etc) Recoverable Fees (advertising, valuation, etc) Recoverable Fees (advertising, valuation, etc) Replicable to all S. 138 Roads Act Applicable to all S. 138 consents, with the exception of Public Art Rental Charge Recoverable Fees (advertising, valuation, etc) Renewals Application Fee Replication Fee Application Fee Application Fee Replication Fee Partial Cost per application Fee Power Per Replication Fee Partial Cost per application Fee Power Replication Fee Power Replication Fee Power Replication Fee Power Replication Fee Partial Cost per application Fee Power Replication Fee Power Replication Fee Partial Cost per application Power Replication Power Replica					
Recoverable Fees (advertising, valuation, etc) Consent under \$.138 Roads Act Applicable to all \$.138 consents, with the exception of Public Art Rental Charge Recoverable Fees (advertising, valuation, etc) Renewals Application Fee Renewals Application Fee Apsilication Fee Apsilication Fee Apsilication Fee Application Fee Application Fee Application Fee Application Fee Partial Cost per application Recoverable Fees (advertising, valuation, etc) Resignment & Sub-lease Application Fee Partial Cost per application Recoverable Fees (advertising, valuation etc) Recoverable F					400/
Consent under S. 138 Roads Act Applicable to all S. 138 consents, with the exception of Public Art Rental Charge Recoverable Fees (advertising, valuation, etc) Full Cost per application Fee + GST 10% Renewals Application Fee April Cost per application Fee + GST 10% Renewals Application Fee Partial Cost per application Fee + GST 10% Assignment & Sub-lease Application Fee Partial Cost per application 770.00 10% Assignment & Sub-lease Application Fee Partial Cost per application 770.00 10% Assignment & Sub-lease Application Fee Partial Cost per application 770.00 10% Assignment & Sub-lease Partial Cost per application 770.00 10% Application Fee Partial Cost per application 770.00 10% Per Rental Charge Partial Cost per application 770.00 10% Per Rental Charge Partial Cost per application 770.00 10% Per Rental Charge Pee Market per annum Pee 0% Pee Partial Cost per application Pee 0% Pee Pee Publication Pee Publicatio	<u> </u>		•		
Applicable to all S.138 consents, with the exception of Public Art Rental Charge Recoverable Fees (advertising, valuation, etc) Renewals Application Fee Assignment & Sub-lease Application Fee Application Fe		Market	per application	Fee + GST	10%
Rental Charge Recoverable Fees (advertising, valuation, etc) Recoverable Fees (advertising, valuation, etc) Renewals Application Fee Applicati					
Recoverable Fees (advertising, valuation, etc) Renewals Application Fee Assignment & Sub-lease Application Fee Partial Cost per application 3,350.00 10% Assignment & Sub-lease Application Fee Partial Cost per application 770.00 10% STREET VENDING CONSENT - under section 139 of the Roads Act 1993 Administration Fee Rental Charge Fee Rental Charge Fee Market per annum Fee 0% Recoverable Fees (advertising, valuation etc) Fee Recoverable Fees (advertising, valuation etc) Fee Fee Market per annum Fee 0% Recoverable Fees (advertising, valuation etc) Fee Rental Cost per application 1,160.00 0% Recoverable Fees (advertising, valuation etc) Fee Market per annum Fee 0% Recoverable Fees (advertising, valuation etc) Fee Market per annum 270.00 0% Pipellines - Other than stormwater Up to 0.1m in diameter and up to 20m in length Market per metre 11.50 0% Between 0.1m and 0.2m in diameter and up to 20m in length Market per metre 18.50 0% Additional lengths (in excess of 20m) Market per metre 18.50 0% Additional Charge over 20m Market per metre 35.50 0% Over 0.2m in diameter and up to 20m in length Market per metre 48.50 0% Additional Charge over 20m Market per metre 48.50 0% Additional Charge over 20m Market per metre 48.50 0% Additional Charge over 20m Market per metre 48.50 0% Additional pipelines within same excavation Market per metre 48.50 0% Additional pipelines within same excavation Market per metre 18.50 0% Cables & Conduits (up to 1km) Fee Market per metre 18.50 0% Additional Charge over 20m Market per metre 18.50 0% Additional Charge over 20m Market per metre 18.50 0% Additional Charge over 20m Market per metre 18.50 0% Additional Charge over 20m Market per metre 18.50 0% Additional Charge over 20m Market per metre 18.50 0% Additional Charge over 20m Market per metre 18.50 0% Additional Charge over 20m Market per metre 18.50 0% Additional Charge over 20m Market per metre 18.50 0% Additional Charge over 20m Market per metre 18.50 0% Additional Charge over 20m Market per metre 18.50 0% Additional Charge over 20m Mar		NA - wlassa		F 00T	400/
Renewals Application Fee Asignment & Sub-lease Application Fee Partial Cost per application 3,350.00 10% Assignment & Sub-lease Application Fee Partial Cost per application 770.00 10% STREET VENDING CONSENT - Under section 139 of the Roads Act 1993 Administration Fee Partial Cost per application 1,160.00 0% Rental Charge Fee Partial Cost per annum Fee 0% Recoverable Fees (advertising, valuation etc) Fee Full Cost per application Fee 0% LICENCE FEE FOR INSTALLATION of SERVICE PIPELINES. CONDUITS AND CABLES UNDER STRATA LICENCE OR EASEMENT Stormwater pipelines Fee Market per metre 11.50 0% Pipelines - Other than stormwater Up to 0.1m in diameter and up to 20m in length Market per metre 18.50 0% Additional lengths (in excess of 20m) Market per metre 18.50 0% Between 0.1m and 0.2m in diameter and up to 20m in length Market per metre 35.50 0% Over 0.2m in diameter and up to 20m in length Market per metre 48.50 0% Additional Charge over 20m Market per metre 48.50 0% Additional Charge over 20m Market per metre 48.50 0% Additional Charge over 20m Market per metre 48.50 0% Additional Charge over 20m Market per metre 48.50 0% Additional Charge over 20m Market per metre 48.50 0% Additional pipelines within same excavation Market per metre 48.50 0% Additional Pipelines within same excavation Market per metre 48.50 0% Additional pipelines within same excavation Market per metre 48.50 0% Cables & Conduits (up to 1km) Fee Market per metre 18.50 0% Pipelines, Cables and Conduits (greater than 1 km) Underground Market per metre 18.50 0% Above ground Market per metre 18.50 0% Other Structures laid, erected, suspended, constructed or placed on, under or over a public place (Section 611 LGA Act 1993)	· ·		•	_	
Application Fee Partial Cost per application 3,350.00 10% Assignment & Sub-lease Application Fee Partial Cost per application 770.00 10% STREET VENDING CONSENT - under section 139 of the Roads Act 1993 Administration Fee Partial Cost per application 1,160.00 0% Rental Charge Fee Partial Cost per application 1,160.00 0% Recoverable Fees (advertising, valuation etc) Fee Partial Cost per application 1,160.00 0% Recoverable Fees (advertising, valuation etc) Fee Partial Cost per application Fee 0% Recoverable Fees (advertising, valuation etc) Fee Partial Cost per application Fee 0% Recoverable Fees (advertising, valuation etc) Fee Partial Cost per application 1,160.00 0% Recoverable Fees (advertising, valuation etc) Fee Partial Cost per application 1,160.00 0% Recoverable Fees (advertising, valuation etc) Fee Partial Cost per application 1,160.00 0% Recoverable Fees (advertising, valuation etc) Fee Partial Cost per application 1,160.00 0% Recoverable Fees (advertising, valuation etc) Fee Partial Cost per application 1,160.00 0% Recoverable Fees (advertising, valuation etc) Fee Partial Cost per application 1,160.00 0% Rarket per annum Fee 0% Recoverable Fees (advertising, valuation etc) Fee Partial Cost per application 1,160.00 0% Rarket per metre 11.50 0% Rarket per metre 11.50 0% Rarket per metre 11.50 0% Rarket per metre 35.50 0% Rarket per metre 35.50 0% Rarket per metre 48.50 0% Rarket per metre 48.	·	Full Cost	per application	ree + GST	10%
Assignment & Sub-lease Application Fee Partial Cost per application 770.00 10% STREET VENDING CONSENT - under section 139 of the Roads Act 1993 Administration Fee Partial Cost per application 1,160.00 0% Rental Charge Fee Market per annum Fee 0% Recoverable Fees (advertising, valuation etc) Fee Fee For INSTALLATION of SERVICE PIPELINES, CONDUITS AND CABLES UNDER STRATA LICENCE OR EASEMENT Stormwater pipelines Fee Market per metre 11.50 0% Pipelines - Other than stormwater Up to 0.1m in diameter and up to 20m in length Market per annum 270.00 0% Additional lengths (in excess of 20m) Market per metre 18.50 0% Between 0.1m and 0.2m in diameter and up to 20m in length Market per metre 35.50 0% Over 0.2m in diameter and up to 20m in length Market per metre 35.50 0% Over 0.2m in diameter and up to 20m in length Market per metre 48.50 0% Additional Charge over 20m Market per metre 48.50 0% Additional Charge over 20m Market per metre 48.50 0% Additional Charge over 20m Market per metre 48.50 0% Additional Charge over 20m Market per metre 48.50 0% Additional Charge over 20m Market per metre 48.50 0% Additional Charge over 20m Market per metre 48.50 0% Additional Charge over 20m Market per metre 48.50 0% Additional Charge over 20m Market per metre 48.50 0% Additional Charge over 20m Market per metre 48.50 0% Additional Charge over 20m Market per metre 48.50 0% Cables & Conduits (up to 1km) Fee Market per metre 750.00 0% Additional Charge over 20m Market per metre 750.00 0% Additional Charge over 20m Market per metre 750.00 0% Additional Charge over 20m Market per metre 750.00 0% Additional Charge over 20m Market per metre 750.00 0% Additional Charge over 20m Market per metre 750.00 0% Cables & Conduits (up to 1km) Fee Market per metre 750.00 0% Additional Charge over 20m Market per metre 750.00 0% Additional Charge over 20m Market per metre 750.00 0% Additional Charge over 20m Market per metre 750.00 0% Additional Charge over 20m Market per metre 750.00 0% Additional Charge over 20m Market per metre 750.00 0% Additional		D4:-1 O4		0.050.00	400/
Application Fee Partial Cost per application 770.00 10% STREET VENDING CONSENT - Under section 139 of the Roads Act 1993 Administration Fee Partial Cost per application 1,160.00 0% Rental Charge Fee Market per annum Fee 0% Recoverable Fees (advertising, valuation etc) Fee Full Cost per application Fee 0% LICENCE FEE FOR INSTALLATION of SERVICE PIPELINES, CONDUITS AND CABLES UNDER STRATA LICENCE OR EASEMENT Stormwater pipelines Fee Market per metre 11.50 0% Pipelines - Other than stormwater Up to 0.1m in diameter and up to 20m in length Market per annum 270.00 0% Additional lengths (in excess of 20m) Market per annum 510.00 0% Additional Charge over 20m Market per annum 510.00 0% Additional Charge over 20m Market per annum 550.00 0% Additional Charge over 20m Market per annum 750.00 0% Additional pipelines within same excavation Market per metre 48.50 0% Additional pipelines within same excavation Market per metre 6.00 0% Cables & Conduits (up to 1km) Fee Market per metre 6.00 0% Cables & Conduits (up to 1km) Fee Market per metre 750.00 0% Pipelines, Cables and Conduits (greater than 1 km) Underground Market per km 750.00 0% Above ground Market per km 750.00 0% Other Structures laid, erected, suspended, constructed or placed on, under or over a public place (Section 611 LGA Act 1993)	• •	Partial Cost	per application	3,350.00	10%
STREET VENDING CONSENT - under section 139 of the Roads Act 1993 Administration Fee Partial Cost per application 1,160.00 0% Rental Charge Fee Market per annum Fee 0% Recoverable Fees (advertising, valuation etc) Fee Full Cost per application Fee 0% LICENCE FEE FOR INSTALLATION of SERVICE PIPELINES, CONDUITS AND CABLES UNDER STRATA LICENCE OR EASEMENT Stormwater pipelines Fee Market per metre 11.50 0% Pipelines - Other than stormwater Up to 0.1m in diameter and up to 20m in length Market per annum 270.00 0% Additional lengths (in excess of 20m) Market per metre 18.50 0% Between 0.1m and 0.2m in diameter and up to 20m in length Market per annum 510.00 0% Additional Charge over 20m Market per metre 35.50 0% Over 0.2m in diameter and up to 20m in length Market per metre 48.50 0% Additional Charge over 20m Market per metre 48.50 0% Additional Charge over 20m Market per metre 48.50 0% Additional pipelines within same excavation Market per metre 48.50 0% Additional pipelines within same excavation Market per metre 6.00 0% Cables & Conduits (up to 1km) Fee Market per km 750.00 0% Above ground Market per km 750.00 0% Above ground Market per km 750.00 0% Other Structures laid, erected, suspended, constructed or placed on, under or over a public place (section 611 LGA Act 1993)	_	Dartial Cast		770.00	400/
Inder section 139 of the Roads Act 1993 Administration Partial Cost per application 1,160.00 0% Rental Charge Fee Market per annum Fee 0% Recoverable Fees (advertising, valuation etc) Fee Full Cost per application Fee 0% LICENCE FEE FOR INSTALLATION of SERVICE PIPELINES, CONDUITS AND CABLES UNDER STRATA LICENCE OR EASEMENT Stormwater pipelines Fee Market per metre 11.50 0% Pipelines - Other than stormwater Up to 0.1m in diameter and up to 20m in length Market per annum 270.00 0% Additional lengths (in excess of 20m) Market per metre 18.50 0% Between 0.1m and 0.2m in diameter and up to 20m in length Market per annum 510.00 0% Additional Charge over 20m Market per annum 750.00 0% Additional Charge over 20m Market per metre 48.50 0% Additional pipelines within same excavation Market per metre 6.00 0% Cables & Conduits (up to 1km) Fee Market per metre 18.50 0% Pipelines, Cables and Conduits (greater than 1 km) Underground Market per km 750.00 0% Above ground Market per	Application Fee	Partial Cost	per application	770.00	10%
Inder section 139 of the Roads Act 1993 Administration Partial Cost per application 1,160.00 0% Rental Charge Fee Market per annum Fee 0% Recoverable Fees (advertising, valuation etc) Fee Full Cost per application Fee 0% LICENCE FEE FOR INSTALLATION of SERVICE PIPELINES, CONDUITS AND CABLES UNDER STRATA LICENCE OR EASEMENT Stormwater pipelines Fee Market per metre 11.50 0% Pipelines - Other than stormwater Up to 0.1m in diameter and up to 20m in length Market per annum 270.00 0% Additional lengths (in excess of 20m) Market per metre 18.50 0% Between 0.1m and 0.2m in diameter and up to 20m in length Market per annum 510.00 0% Additional Charge over 20m Market per annum 750.00 0% Additional Charge over 20m Market per metre 48.50 0% Additional pipelines within same excavation Market per metre 6.00 0% Cables & Conduits (up to 1km) Fee Market per metre 18.50 0% Pipelines, Cables and Conduits (greater than 1 km) Underground Market per km 750.00 0% Above ground Market per	STREET VENDING CONSENT -				
Fee Recoverable Fees (advertising, valuation etc) Fee Fee Racoverable Fees (advertising, valuation etc) Fee Full Cost per application Fee O% LICENCE FEE FOR INSTALLATION of SERVICE PIPELINES, CONDUITS AND CABLES UNDER STRATA LICENCE OR EASEMENT Stormwater pipelines Fee Market per metre 11.50 0% Pipelines - Other than stormwater Up to 0.1m in diameter and up to 20m in length Market per metre 18.50 0% Additional lengths (in excess of 20m) Market per metre 18.50 0% Between 0.1m and 0.2m in diameter and up to 20m in length Market per metre 35.50 0% Additional Charge over 20m Market per metre 35.50 0% Additional Charge over 20m Market per metre 48.50 0% Additional Charge over 20m Market per metre 48.50 0% Additional Charge over 20m Market per metre 48.50 0% Additional Charge over 20m Market per metre 48.50 0% Additional pipelines within same excavation Market per metre 48.50 0% Cables & Conduits (up to 1km) Fee Market per metre 18.50 0% Pipelines, Cables and Conduits (greater than 1 km) Underground Market per km 750.00 0% Above ground Market per km 750.00 0% Other Structures laid, erected, suspended, constructed or placed on, under or over a public place (Section 611 LGA Act 1993)					
Rental Charge Fee Fee Recoverable Fees (advertising, valuation etc) Fee Fee Fee Fee Full Cost Full Cost Fee Full C	Administration				
Fee Recoverable Fees (advertising, valuation etc) Fee Full Cost per application Fee 0% LICENCE FEE FOR INSTALLATION of SERVICE PIPELINES, CONDUITS AND CABLES UNDER STRATA LICENCE OR EASEMENT Stormwater pipelines Fee Market per metre 11.50 0% Pipelines - Other than stormwater Up to 0.1m in diameter and up to 20m in length Market per annum 270.00 0% Additional lengths (in excess of 20m) Market per metre 18.50 0% Between 0.1m and 0.2m in diameter and up to 20m in length Market per annum 510.00 0% Additional Charge over 20m Market per metre 35.50 0% Over 0.2m in diameter and up to 20m in length Market per metre 35.50 0% Additional Charge over 20m Market per metre 48.50 0% Additional Charge over 20m Market per metre 48.50 0% Additional Charge over 20m Market per metre 48.50 0% Cables & Conduits (up to 1km) Fee Market per metre 18.50 0% Pipelines, Cables and Conduits (greater than 1 km) Underground Market per km 750.00 0% Above ground Market per km 750.00 0% Other Structures laid, erected, suspended, constructed or placed on, under or over a public place (Section 611 LGA Act 1993)	Fee	Partial Cost	per application	1,160.00	0%
Recoverable Fees (advertising, valuation etc) Fee Full Cost per application Fee 0% LICENCE FEE FOR INSTALLATION of SERVICE PIPELINES, CONDUITS AND CABLES UNDER STRATA LICENCE OR EASEMENT Stormwater pipelines Fee Market per metre 11.50 0% Pipelines - Other than stormwater Up to 0.1m in diameter and up to 20m in length Market per metre 18.50 0% Additional lengths (in excess of 20m) Market per metre 18.50 0% Between 0.1m and 0.2m in diameter and up to 20m in length Market per annum 510.00 0% Additional Charge over 20m Market per metre 35.50 0% Over 0.2m in diameter and up to 20m in length Market per metre 35.50 0% Additional Charge over 20m Market per metre 48.50 0% Additional pipelines within same excavation Market per metre 66.00 0% Cables & Conduits (up to 1km) Fee Market per metre 18.50 0% Pipelines, Cables and Conduits (greater than 1 km) Underground Market per km 750.00 0% Other Structures laid, erected, suspended, constructed or placed on, under or over a public place (Section 611 LGA Act 1993)	Rental Charge				
Fee Full Cost per application Fee 0%	Fee	Market	per annum	Fee	0%
LICENCE FEE FOR INSTALLATION of SERVICE PIPELINES, CONDUITS AND CABLES UNDER STRATA LICENCE OR EASEMENT Stormwater pipelines Fee Market per metre 11.50 0% Pipelines - Other than stormwater Up to 0.1m in diameter and up to 20m in length Market per metre 18.50 0% Additional lengths (in excess of 20m) Market per annum 510.00 0% Additional Charge over 20m Market per metre 35.50 0% Over 0.2m in diameter and up to 20m in length Market per metre 35.50 0% Additional Charge over 20m Market per annum 750.00 0% Additional Charge over 20m Market per annum 750.00 0% Additional Charge over 20m Market per metre 48.50 0% Additional pipelines within same excavation Market per metre 6.00 0% Cables & Conduits (up to 1km) Fee Market per metre 18.50 0% Pipelines, Cables and Conduits (greater than 1 km) Underground Market per km 750.00 0% Above ground Market per km 750.00 0% Other Structures laid, erected, suspended, constructed or placed on, under or over a public place (Section 611 LGA Act 1993)	Recoverable Fees (advertising, valuation etc)				
CONDUITS AND CABLES UNDER STRATA LICENCE OR EASEMENT Stormwater pipelines Fee Market per metre 11.50 0% Pipelines - Other than stormwater Up to 0.1m in diameter and up to 20m in length Market per metre 18.50 0% Additional lengths (in excess of 20m) Market per annum 510.00 0% Between 0.1m and 0.2m in diameter and up to 20m in length Market per annum 510.00 0% Additional Charge over 20m Market per metre 35.50 0% Over 0.2m in diameter and up to 20m in length Market per annum 750.00 0% Additional Charge over 20m Market per metre 48.50 0% Additional pipelines within same excavation Market per metre 6.00 0% Cables & Conduits (up to 1km) Fee Market per metre 18.50 0% Pipelines, Cables and Conduits (greater than 1 km) Underground Market per km 750.00 0% Above ground Market per km 750.00 0% Other Structures laid, erected, suspended, constructed or placed on, under or over a public place (Section 611 LGA Act 1993)	Fee	Full Cost	per application	Fee	0%
Stormwater pipelines Fee Market per metre 11.50 0% Pipelines - Other than stormwater Up to 0.1m in diameter and up to 20m in length Market per annum 270.00 0% Additional lengths (in excess of 20m) Market per metre 18.50 0% Between 0.1m and 0.2m in diameter and up to 20m in length Market per annum 510.00 0% Additional Charge over 20m Market per metre 35.50 0% Over 0.2m in diameter and up to 20m in length Market per annum 750.00 0% Additional Charge over 20m Market per metre 48.50 0% Additional Charge over 20m Market per metre 48.50 0% Additional pipelines within same excavation Market per metre 6.00 0% Cables & Conduits (up to 1km) Fee Market per metre 18.50 0% Pipelines, Cables and Conduits (greater than 1 km) Underground Market per km 750.00 0% Above ground Market per km 1,540.00 0% Other Structures laid, erected, suspended, constructed or placed on, under or over a public place (Section 611 LGA Act 1993)					
Fee Market per metre 11.50 0% Pipelines - Other than stormwater Up to 0.1m in diameter and up to 20m in length Market per annum 270.00 0% Additional lengths (in excess of 20m) Market per metre 18.50 0% Between 0.1m and 0.2m in diameter and up to 20m in length Market per annum 510.00 0% Additional Charge over 20m Market per metre 35.50 0% Over 0.2m in diameter and up to 20m in length Market per annum 750.00 0% Additional Charge over 20m Market per metre 48.50 0% Additional Charge over 20m Market per metre 48.50 0% Additional pipelines within same excavation Market per metre 6.00 0% Cables & Conduits (up to 1km) Fee Market per metre 18.50 0% Pipelines, Cables and Conduits (greater than 1 km) Underground Market per km 750.00 0% Above ground Market per km 1,540.00 0% Other Structures laid, erected, suspended, constructed or placed on, under or over a public place (Section 611 LGA Act 1993)	<u>EASEMENT</u>				
Pipelines - Other than stormwater Up to 0.1m in diameter and up to 20m in length Additional lengths (in excess of 20m) Between 0.1m and 0.2m in diameter and up to 20m in length Additional Charge over 20m Additional Charge over 20m Over 0.2m in diameter and up to 20m in length Additional Charge over 20m Additional Charge over 20m Additional Charge over 20m Additional Charge over 20m Additional pipelines within same excavation Cables & Conduits (up to 1km) Fee Market Per metre 18.50 0% Owe Pipelines, Cables and Conduits (greater than 1 km) Underground Market Market Per km Market Per km Market Nowe Mar	Stormwater pipelines				
Up to 0.1m in diameter and up to 20m in length Additional lengths (in excess of 20m) Between 0.1m and 0.2m in diameter and up to 20m in length Additional Charge over 20m Additional Charge over 20m Over 0.2m in diameter and up to 20m in length Additional Charge over 20m Market Per metre 35.50 0% Market Per annum 750.00 0% Additional Charge over 20m Additional Charge over 20m Additional Charge over 20m Additional pipelines within same excavation Market Per metre 48.50 0% Market Per metre 6.00 0% Cables & Conduits (up to 1km) Fee Market Per metre 18.50 0% Pipelines, Cables and Conduits (greater than 1 km) Underground Market Market Per km 750.00 0% Other Structures laid, erected, suspended, constructed or placed on, under or over a public place (Section 611 LGA Act 1993)	Fee	Market	per metre	11.50	0%
Additional lengths (in excess of 20m) Between 0.1m and 0.2m in diameter and up to 20m in length Additional Charge over 20m Additional Charge over 20m Over 0.2m in diameter and up to 20m in length Additional Charge over 20m Additional Charge over 20m Additional Charge over 20m Additional Charge over 20m Additional pipelines within same excavation Market per metre 48.50 60% Cables & Conduits (up to 1km) Fee Market per metre 18.50 60% Mark					
Between 0.1m and 0.2m in diameter and up to 20m in length Additional Charge over 20m Over 0.2m in diameter and up to 20m in length Additional Charge over 20m Additional Charge over 20m Additional Charge over 20m Additional pipelines within same excavation Cables & Conduits (up to 1km) Fee Market Marke			= =		
Additional Charge over 20m Over 0.2m in diameter and up to 20m in length Additional Charge over 20m Additional Charge over 20m Additional Charge over 20m Additional pipelines within same excavation Cables & Conduits (up to 1km) Fee Market Pipelines, Cables and Conduits (greater than 1 km) Underground Above ground Market Market Per km Market Per km Market Per km Market Market Market Market Per km Market Market Market Per km Market Market Market Market Per km Market Market Market Per km Market Market Market Market Per km Market Market Per km Market Market Market Per km Market Market Per km Market Market Market Per km Market Market Per km Market Market Per km Market Market Per km	· ,		per metre		
Over 0.2m in diameter and up to 20m in length Additional Charge over 20m Additional pipelines within same excavation Cables & Conduits (up to 1km) Fee Market Ma	•		•		
Additional Charge over 20m Additional pipelines within same excavation Cables & Conduits (up to 1km) Fee Market Pipelines, Cables and Conduits (greater than 1 km) Underground Above ground Market Market Per km Market Per km Market Ma			per metre		
Additional pipelines within same excavation Cables & Conduits (up to 1km) Fee Market per metre 18.50 0% Pipelines, Cables and Conduits (greater than 1 km) Underground Market per km 750.00 0% Above ground Market per km 1,540.00 0% Other Structures laid, erected, suspended, constructed or placed on, under or over a public place (Section 611 LGA Act 1993)			•		
Cables & Conduits (up to 1km) Fee Market per metre 18.50 0% Pipelines, Cables and Conduits (greater than 1 km) Underground Market per km 750.00 0% Above ground Market per km 1,540.00 0% Other Structures laid, erected, suspended, constructed or placed on, under or over a public place (Section 611 LGA Act 1993)			•		
Fee Market per metre 18.50 0% Pipelines, Cables and Conduits (greater than 1 km) Underground Market per km 750.00 0% Above ground Market per km 1,540.00 0% Other Structures laid, erected, suspended, constructed or placed on, under or over a public place (Section 611 LGA Act 1993)		Market	per metre	6.00	0%
Pipelines, Cables and Conduits (greater than 1 km) Underground Market per km 750.00 0% Above ground Market per km 1,540.00 0% Other Structures laid, erected, suspended, constructed or placed on, under or over a public place (Section 611 LGA Act 1993)	· · · /				
Underground Market per km 750.00 0% Above ground Market per km 1,540.00 0% Other Structures laid, erected, suspended, constructed or placed on, under or over a public place (Section 611 LGA Act 1993)		Market	per metre	18.50	0%
Above ground Market per km 1,540.00 0% Other Structures laid, erected, suspended, constructed or placed on, under or over a public place (Section 611 LGA Act 1993)	· · · · · · · · · · · · · · · · · · ·				
Other Structures laid, erected, suspended, constructed or placed on, under or over a public place (Section 611 LGA Act 1993)	-		•		
constructed or placed on, under or over a public place (Section 611 LGA Act 1993)		Market	per km	1,540.00	0%
	constructed or placed on, under or over a public place				
		Market	per annum	Fee	0%

DRAFT SCHEDULE OF FEES 8	CHARG	ES 2023/2024	4	
Description	Pricing	Unit of	\$ Fee	GST
	Code	Measure		
PROPERTIES, ROADS AND FOOTWAYS				
ACCESS to CITY OWNED CONDUITS, METER CABINETS OR				
STRUCTURES UNDER A FACILITIES ACCESS AGREEMENT				
Installation of cable in existing City owned conduit	Market	per cable, per annum	6.00	0%
Installation of supply authority meters in City owned meter cabinet	Market	per meter cabinet, per annum	325.00	0%
Other structures	Market	per annum	Fee	0%
FILLER BOX / FILLER LINES				
Annual Licence Fee				
Existing Installations Only	Market	per licence	180.00	0%
Inspection Fee				
(Chargeable only in the case of an application for permission to install a new petrol fill box or relocation of a petrol fill box)				
Fee	Market	each	72.50	0%
OWNERS CONSENT FOR DEVELOPMENT APPLICATION (DA) - ON COUNCIL OWNED LAND Application Fee for Owners Consent to Minor DA's (i.e.: Shop Fit-out)				
Fee	Partial Cost	per application	270.00	0%
Application Fee for Owners Consent to Major DA's (i.e.: Structures on, over or below Council Owned Land)				
Fee	Partial Cost	per application	1,375.00	0%
COMMERCIAL FILMING IN OR ON COUNCIL BUILDINGS Filming charges apply as per Filming on Council Streets, Parks and Open Space				
Additional Venue Hire Rates apply per building by negotiation	Market	per hour	Fee	0%
DISTRIBUTION OR DISPLAY OF ADVERTISING MATTER, OTHER MATERIALS AND ASSOCIATED STRUCTURES IN A PUBLIC PLACE				
Long Term/Commercial Promotions				
Assessed on a commercial basis	Market	per annum	Fee	0%

DRAFT SCHEDULE OF FEES	& CHAR	GES 2023/2024		
Description	Pricing Code	Unit of Measure	\$ Fee	GST
ROADS MANAGEMENT				
TEMPORARY ROAD CLOSURES FOR CONSTRUCTION WORKS	6			
AND MOBILE CRANES	_			
Application Fees (non-refundable)				
Application Fee	Market	per approval	1,885.00	0%
Deferred Date Application Fee	Market	per approval	1,033.00	0%
Road Closure Fees				
Major Road - Temporary full closure per block (full day rate)	Market	per lane/day	2,050.00	0%
Minor road - Temporary full closure per block (full day rate)	Market	per lane/day	1,035.00	0%
Where road is closed for less than one day, the fee is calculated in 4-hour blocks, as a percentage of the full day rate for a major road closure or a minor road closure, as applicable				
Less than 4 hours	Market	per closure	25.00 %	0%
4 hours to less than 8 hours	Market	per closure	50.00 %	0%
8 hours to less than 12 hours	Market	per closure	75.00 %	0%
12 hours to less than 24 hours	Market	per closure	100.00 %	0%
24 hours or more	Market	per closure	pro rata	0%
USER PAYS SIGNPOSTING (excluding Works Zones)				
Administration Charge				
Per street block	Full Cost	per approval	165.00	0%
Signposting Cost				
As per tender rates	Full Cost	per item	Fee	0%
Urgent Installation Fee				
Less than 14 days	Full Cost	per approval	122.00	0%
TEMPORARY ROAD CLOSURE FOR STREET EVENTS				
Road Closure Fees				
Temporary Full or Partial Major Road Closure				
Commercial and Private Users	Market -	per block per day	1,066.00	0%
Registered NFP Organisations, Charities, Public Schools and Non-Commercial Community Applicants Temporary Full or Partial Minor Road Closure	Zero	per block per day	0.00	0%
Commercial and Private Users	Market	per block per day	533.00	0%
Registered NFP Organisations, Charities, Public Schools and	Zero	per block per day	0.00	0%
Non-Commercial Community Applicants	2010	per block per day	0.00	0 /
Temporary Full Road Closure for Sporting Events (minimum: \$2,000.00)				
Commercial and Private Users	Market	per 100 lineal metres	223.00	0%
Parking Fees				
Use of Ticket Parking (Monday - Friday) - per space or 6m of kerb	Market	per car space per day	85.00	0%
Use of Ticket Parking (Monday - Friday) - per space or 6m of kerb	Market	per car space per half day	42.50	0%
Use of Ticket Parking (Saturday - Sunday) - per space or 6m of kerb	Market	per car space per day	60.00	0%
Use of Ticket Parking (Saturday - Sunday) - per space or 6m of kerb	Market	per car space per half day	30.00	0%

DRAFT SCHEDULE OF FEES	& CHARG	ES 2023/2024		
Description	Pricing Code	Unit of Measure	\$ Fee	GST
ROADS MANAGEMENT				
ACTIVITIES REQUIRING APPROVAL OF COUNCIL -				
under section 116(2) of the Roads Act 1993				
Applications for Consent				
Advertising (recovery of the City's costs)	Full Cost	per newspaper ad	Fee	0%
Administration Fee	Partial Cost	per application	2,850.00	0%
OVERSIZE AND OVER MASS VEHICLE ACCESS				
Pavement Assessment (recovery of the City's costs)	Full Cost	per application	Fee	0%
Route Assessment	Partial Cost	per application	284.00	0%
MISCELLANEOUS				
Street Furniture Supply, Storage, Install and Remove				
Removal, storage and re-installation - includes power				
and plumbing disconnection and/or reconnection,				
where required.				
Assessed on a commercial basis	Full Cost	per approval	Fee + GST	10%
Flood Planning				
Provision of Flood Study Numerical Model	Market	per application	228.00	10%
Driveway Linemarking				
Driveway Holding Lines	Market	per driveway	220.00	0%
Painted Chevron (recovery of the City's costs)	Full Cost	per driveway	Fee	0%

DRAFT SCHEDULE OF FEES & CHARGES 2023/2024

Description Pricing Unit of \$ Fee GST Code Measure

PUBLIC DOMAIN CHARGES

DEVELOPMENT SITES / S138 ROADS ACT APPROVALS

Note: Approval may be under a DA consent, or a Section 138

Roads Act 1993 application.

Note: bonds may be retained in full by the City until all public domain construction and rectification works are completed to City standards and the required documentation is provided. A minimum of 10 % of the bond amount may be retained for the duration of the specified defects liability period.

Public Domain Works Bond

Applicable when works are constructed in the public domain (e.g.: for approved Public Domain Plans) and calculated on the total area (m^2) and/or lineal metres (lm) of public domain works for each of the proposed materials listed below. A minimum area of 1 m^2 and/or a minimum length of 1 lm apply. The Bond may also include and be held against potential damage to the public domain that may arise during the works in lieu of a separate Public Domain Damage Bond, to allow release of a separate Public Domain Damage Bond.

Stone, Brick or Concrete Paver Footway	Security Deposit	per m2	879.00	0%
Asphalt or Concrete Footway	Security Deposit	per m2	402.00	0%
Stone, Brick or Concrete Paver Roadway	Security Deposit	per m2	879.00	0%
Asphalt Surfaced Roadway with Concrete Base	Security Deposit	per m2	733.00	0%
Asphalt Surfaced Roadway with DGB Roadbase	Security Deposit	per m2	510.00	0%
Concrete Roadway	Security Deposit	per m2	603.00	0%
Strip and Resurface Asphalt Roadway	Security Deposit	per m2	349.00	0%
Concrete Kerb & Gutter	Security Deposit	per Im	510.00	0%
Concrete Gutter Only	Security Deposit	per Im	307.00	0%
Concrete Kerb Only	Security Deposit	per m2	203.00	0%
Stone Kerb	Security Deposit	per Im	759.00	0%
Planted or Grassed Area	Security Deposit	per m2	122.00	0%
Trees	Security Deposit	each	1,591.00	0%

Public Domain Incomplete Lighting Works Bond

Applicable when the completion of lighting works are delayed, due to unforeseen circumstances beyond the developer's control

00/11/0/				
Incomplete Lighting Works - charged at cost of works,	Security	per application	Fee	0%
with a minimum charge of \$1,000.00	Deposit			

DRAFT SCHEDULE OF FEES & CHARGES 2023/2024

Description Pricing Unit of \$ Fee GST Code Measure

PUBLIC DOMAIN CHARGES

DEVELOPMENT SITES / S138 ROADS ACT APPROVALS

Note: Approval may be under a DA consent, or a Section 138

Roads Act 1993 application.

Note: bonds may be retained in full by the City until all public domain construction and rectification works are completed to City standards and the required documentation is provided. A minimum of 10 % of the bond amount may be retained for the duration of the specified defects liability period.

Public Domain Damage Bond

Applicable to all public domain frontages (including footpaths and roadway) where the frontages may be damaged during the development works. The Bond is calculated on the total area (m^2) of public domain frontage plus 2m for each adjoining property, multiplied by the corresponding rate for the existing footpath and roadway surface treatment, as listed below. A minimum area of 1 m^2 applies. Note: a Kerb and Gutter Damage Bond may also apply, as listed below.

Stone, Brick or Concrete Paver	Security	per m2	468.00	0%
	Deposit			
Asphalt or Concrete	Security	per m2	212.00	0%
	Deposit			

Kerb and Gutter Damage Bond

May be applied by the City for protection of stone kerbs and gutters from damage or loss during development activity.						
Protection of Stone Kerb and/or Stone Gutter	Security Deposit	per Im	827.00	0%		

DRAFT SCHEDULE OF FEES 8	& CHARG	ES 2023/2024	4	
Description	Pricing Code	Unit of Measure	\$ Fee	GST
PUBLIC DOMAIN CHARGES				
DEVELOPMENT SITES / S138 ROADS ACT APPROVALS				
Note: Approval may be under a DA consent, or a Section 138				
Roads Act 1993 application.				
Public Domain Inspections for S138/S139 Roads Act Approvals				
Inspection Fee - Works in the public domain - S138/S139 Roads Act Approvals				
Fee based on the cost of public domain works.				•••
Not Exceeding \$10,000		per application	1,300.00	0%
Greater than \$10,000, and up to \$50,000		per application	2,397.00	0%
Greater than \$50,000, and up to \$250,000		per application	4,789.00	0%
Greater than \$250,000, and up to \$500,000		per application	11,970.00	0%
Greater than \$500,000, and up to \$1,000,000		per application	19,152.00	0%
Greater than \$1,000,000, and up to \$2.000.000		per application	28,730.00	0%
Greater than \$2,000,000, and up to \$5,000,000		per application	39,900.00	0%
Greater than \$5,000,000	Partial Cost	per application	44,689.00	0%
Public Domain Inspection - Subdivision Works and Construction Certificates				
Inspection Fee - works associated with land dedication				
Fee based on cost of subdivision and associated works.				
Not exceeding \$10,000	Partial Cost	per application	1,300.00	0%
Greater than \$10,000, and up to \$50,000	Partial Cost	per application	2,397.00	0%
Greater than \$50,000, and up to \$250,000	Partial Cost	per application	4,789.00	0%
Greater than \$250,000, and up to \$500,000	Partial Cost	per application	11,970.00	0%
Greater than \$500,000, and up to \$1,000,000	Partial Cost	per application	19,152.00	0%
Greater than \$1,000,000, and up to \$2,000,000	Partial Cost	per application	28,730.00	0%
Greater than \$2,000,000, and up to \$5,000,000	Partial Cost	per application	39,900.00	0%
Greater than \$5,000,000	Partial Cost	per application	44,689.00	0%
Review of Subdivision Works Documentation				
Application Fee - Notice of Public Domain Subdivision Work and PC Review of All Construction Certificate Documentation	Partial Cost	per application	676.00	10%
Review of non-conforming works				
Applicable where a non-conformance report is required.				
Non-conformance report review fee	Partial Cost	per inspection	1,000.00	0%
Dewatering Connection Fees				
Application Fee (assessment of application)	Partial Cost	per application	816.00	0%
Peer Review Fee	Market	per application	2,652.00	10%
Additional peer review to reflect requested amendments	Partial Cost		551.00	10%
or updates to approved plans		•		
Security Bond (required if an underground connection into the City's stormwater pit is approved)	Security Deposit	per connection	13,790.00	0%
and only a diamination pictor approved,	Бороск			
DETERMINATION OF PUBLIC DOMAIN PLANS				
Applicable for development consents or under S138 / S139 Roads A	ct approvals.			
Single residential, small commercial or industrial property				
(less than 9 lm frontage)				
Application fee (assessment of application)	Partial Cost	per street frontage	329.00	0%
Multi-unit residential, larger commercial or industrial property (greater than 9 lm frontage)		Ŭ		
Application fee (assessment of application)	Partial Cost	per street	676.00	0%
, ppilodion too (doocoomont of application)	. 4.141 0031	frontage	370.00	070

DRAFT SCHEDULE OF FEES & CHARGES 2023/2024				
Description	Pricing Code	Unit of Measure	\$ Fee	GST
PUBLIC DOMAIN CHARGES				
DETERMINATION OF PUBLIC DOMAIN LEVELS AND				
<u>GRADIENTS</u>				
(where approval is not included with the development application)				
Single residential, small commercial or industrial property				
(less than 9 lm frontage)	Dartial Coat		220.00	0%
Application fee (assessment of application)	Partial Cost	frontage	329.00	0%
Multi-unit residential, larger commercial or industrial property		nontago		
(greater than 9 lm frontage)				
Application fee((assessment of application)	Partial Cost	per street	676.00	0%
,		frontage		
STORMWATER DRAINAGE CONNECTIONS				
Connection to a City-owned asset (such as a gully pit, or a				
junction pit).				
Application fee (work associated with assessment of application)	Partial Cost	per connection	676.00	0%
Note: an additional fee for the preparation of a positive covenant				
is chargeable in all cases (see Legal Document Preparation Fees)				
Security Bond (required if no other public domain bond is held	Security	per connection	13,790.00	0%
for damage or works)	Deposit			
SECTION 138/139 ROADS ACT - INSTALLATION OF				
TEMPORARY GROUND ANCHORS IN THE ROAD RESERVE Application Fee				
Based on the cost of work for temporary ground anchors in the City	r's footway or	roadway		
Not exceeding \$10,000	3 Toolway or	roadway		
Fee	Market	per application	676.00	0%
Greater than \$10,000, and up to \$100,000		F		
Fee plus	Market	per application	676.00	0%
In excess of \$10,000	Market	per \$1,000 over	6.66	0%
		\$10,000		
Greater than \$100,000, and up to \$500,000				
Fee plus	Market	per application	1,275.40	0%
In excess of \$100,000	Market	per \$1,000 over	3.33	0%
0 1 1 0 0 0 0 1 1 0 0 0 0 0 0 0 0 0 0 0		\$100,000		
Greater than \$500,000, and up to \$1,000,000	N4 t 4		0.007.40	00/
Fee plus	Market	per application	2,607.40	0%
In excess of \$500,000	Market	per \$1,000 over \$500,000	3.33	0%
Exceeding \$1,000,000		ψ500,000		
Fee plus	Market	per application	4,272.40	0%
In excess of \$1,000,000	Market	per \$1,000 over	3.33	0%
		\$1,000,000		• • •
Inspection Fee				
Fee	Partial Cost	per application	383.00	0%
Damage Security Bond for Temporary Ground Anchors in the City's footway or roadway				
Note: minimum bond of \$250,000.00. Bonds will be retained in full the ground anchors has been accepted by the City.	by the City un	til six months after t	he de-stressing (of
Security Bond	Security	per lineal metre	8,029.00	0%
2004	Deposit	of frontage	0,020.00	J 70
	•	3		

DRAFT SCHEDULE OF FEES	& CHARC	SES 2023/2024		
Description	Pricing Code	Unit of Measure	\$ Fee	GST
DRIVEWAY, ROADWAY, FOOTWAY AND KERB AND GUTTER CHARGES WHERE WORKS ARE PERFORMED BY THE APPLICANT OR THEIR CONTRACTOR				
ROADWAY, FOOTWAY, KERB & GUTTER FEES				
Road Opening Permit				
Permit Fee (chargeable in all cases)	Market	per permit	138.00	0%
Security Deposit (refundable 12 months after works completed to City specification, and in accordance with				
the City's Standard Conditions for Openings)				
Fee = 100% of calculated GST inclusive Council Restoration	Security	per permit	Fee	0%
Charge where works are undertaken by the City (refer below)	Deposit			
Inspections by the City				
Inspection of restoration work performed by applicant or their conti				
Standard 2 Inspection Fee (chargeable in all cases, including private and public utility works required as part of restoration)	Market	per restoration	941.00	0%
After Hours Call Out Inspection Fee (outside the hours between 6am to 3pm weekdays, plus all weekend)	Market	per inspection	707.00	0%
Additional Inspections (applicable where corrective works required)	Market	per inspection	471.00	0%
DRIVEWAY FEES				
Applicant to Perform Own Works				
Please refer to Road Opening Permits for charges additional to ins	spection fees			
Confirm construction requirements and perform site inspections	Market	each	973.00	0%
- cost includes two inspections and is chargeable in all cases				
Additional Site Inspections (applicable where corrective works are required)	Market	per inspection	471.00	0%

DRAFT SCHEDULE OF FEES & CHARGES 2023/2024				
Description	Pricing Code	Unit of Measure	\$ Fee	GST
CONSTRUCTION CHARGES FOR DRIVEWAYS, ROADWAYS, FOOTWAYS, KERB & GUTTERS WHERE WORKS ARE PERFORMED BY COUNCIL				
ROAD OPENING PERMITS				
Permit Fee				
Chargeable in all cases	Market	per permit	138.00	0%
ROADWAY				
Asphalt Surfaced Roadway & Concrete Base				
(including dowelling)		_		400/
Fee	Market	per m2	1,416.00	10%
Concrete Roadway (including dowelling)		0	750.00	400/
Fee	Market	per m2	759.00	10%
Asphalt Roadway & FCR Roadbase	Mankat		570.00	400/
Fee	Market	per m2	572.00	10%
FOOTWAY				
Concrete Footway				
Fee	Market	per m2	398.00	10%
Asphalt Footway & FCR Roadbase		•		
Fee	Market	per m2	309.00	10%
Asphalt Footpath with Concrete Base				
Fee	Market	per m2	608.00	10%
Strip & Resurface Asphalt Footway (no base repairs)				
Fee	Market	per m2	198.00	10%
DRIVEWAY				
Establishment Fee				
All driveways constructed by the City will be charged an establish	ment fee for d	design and site costs.		
Site Establishment	Market	each	1,591.00	10%
Stone, Brick or Concrete Pavers on			,	
a Reinforced Concrete Base				
(excluding paver supply)				
Fee	Market	per m2	1,049.00	10%
150mm Concrete Driveway (Residential)				
Fee	Market	per m2	603.00	10%
200mm Concrete Driveway (Commercial)				
Fee	Market	per m2	668.00	10%
KEDD AND CUTTED				
KERB AND GUTTER Re-lay Kerb Stone (excluding kerb stone supply)				
Fee	Market	per Im	744.00	10%
Supply Kerb Stones	Markot	por iiii	7 1 1.00	1070
Trachyte	Market	per Im	1,845.00	10%
Granite	Market	per Im	1,152.00	10%
Sandstone	Market	per Im	447.00	10%
Bluestone	Market	per Im	391.00	10%
Construct Concrete Gutter		•		- '
Fee	Market	per Im	347.00	10%
Construct Concrete Kerb and Gutter				
Fee	Market	per Im	572.00	10%
Stormwater Drainage Outlet in Kerbstone				
Fee	Market	per outlet	597.00	10%

DRAFT SCHEDULE OF FEES & CHARGES 2023/2024

Description Pricing Unit of \$ Fee GST Code Measure

RESTORATION CHARGES FOR DRIVEWAYS, ROADWAYS,

FOOTWAYS, KERB & GUTTERS WHERE WORKS ARE

PERFORMED BY COUNCIL

Restoration Charges - Notes

- 1: Prices quoted are inclusive of GST, unless indicated. Works carried out by utilities or their authorised agents in relation to the placement, creation, maintenance, enhancement or removal of utility assets within the public road or public open space as part of their responsibility of providing, managing and operating a utility network are free of GST.
- 2: All rates are per square metre (m2) or lineal metre (lm), and include cost of labour, materials and overheads unless stated.
- 3: Minimum charge per line item is 1 m2 or 1 lm, except for Bicycle Lane Separator, Bicycle Lane Coating and TGSI replacement.
- 4: An additional surcharge of 30% over standard rate is charged for works in high traffic locations within the CBD, State or Regional Roads, or where required by RMS restrictions.
- 5: Openings greater than 10m2 but less than 50m2 within footways will be subject to a 5% reduction in restoration charges.
- 6: Openings of 50m2 or greater within footways will be subject to a 15% reduction in restoration charges.

ROADWAY

Asphalt Surfaced Roadway & Concrete Base (including dowelling)

Site Establishment (including after-hours plant opening fee)	Partial Cost	each	841.00	10%
Fee	Market	per m2	1,416.00	10%
Concrete Roadway (including dowelling)				
Site Establishment (including after-hours plant opening fee)	Partial Cost	each	841.00	10%
Fee	Market	per m2	759.00	10%
Asphalt Roadway & FCR Roadbase				
Fee	Market	per m2	572.00	10%
Strip & Resurface Asphalt Roadway (no base repairs)				
Fee	Market	per m2	396.00	10%
Stencilling of Concrete or Asphalt				
Fee	Market	per m2	108.00	10%

Stencilling - Notes

^{1:} Stencilling is charged in addition to the Roadway Restoration surface and base materials required.

DRAFT SCHEDULE OF FEES & CHARGES 2023/2024					
Description	Pricing Code	Unit of Measure	\$ Fee	GST	
RESTORATION CHARGES FOR DRIVEWAYS, ROADWAYS,					
FOOTWAYS, KERB & GUTTERS WHERE WORKS ARE					
PERFORMED BY COUNCIL Bicycle Lane Separator					
Fee	Market	per Im	245.00	10%	
Bicycle Lane Separator - Notes	Warner	per iiii	240.00	1070	
Bicycle Lane Separator Fees are charged in addition to the Ro	adway Resto	oration surface and	l base required.		
2: Bicycle Lane Separator replacement must be measured to the					
3: Minimum charge for Bicycle Lane Separator is 1.5 lm.		•			
Bicycle Lane Counter/Loop					
Supply & Installation	Market	each	13,902.00	10%	
Bicycle Lane Counter/Loop - Notes					
1. Any Bicycle Lane Counter/Loop damaged during road opening	s requires co	omplete unit replac	ement in the		
permanent restoration.					
Bicycle Lane Coating					
Establishment and installing colour	Market	each	2,430.00	10%	
Fee	Market	per m2	22.50	10%	
Bicycle Lanes General - Notes		•			
1. Roadway Restoration in Designated Bicycle Lanes must be the	e full width o	f the Designated Bi	icycle Lane and		
a minimum 1 metre in length to provide a safe permanent restora	tion for bicyd	cle riders.			
Bicycle Lane Coating - Notes					
1: Bicycle Lane Coating Fees are charged in addition to the Road	dway Restor	ation surface and l	base required.		
Linemarking					
Establishment fee for thermoplastic line marking	Market	each	1,047.00	10%	
Linemarking fee	Market	per lm	22.50	0%	
Linemarking - Notes					
1: Linemarking Fee is charged in addition to the Roadway Restoration	n surface an	d base materials re	equired.		
2: Linemarking includes lines, symbols and text adhered to the Road	way.				
Road Wooden Block Pavers					
Road Sub Base	Market	per m2	678.00	10%	
Speed Cushions					
Supply of 1 x 1800mm wide rubber speed cushion	Market	each	1,598.00	10%	

DRAFT SCHEDULE OF FEES	& CHAR	GES 2023/2024		
DIVALL SCHEDOLE OF FEES	a CHAN	3L3 2023/2024		
Description	Pricing	Unit of	\$ Fee	GST
·	Code	Measure	•	
RESTORATION CHARGES FOR DRIVEWAYS, ROADWAYS,				
FOOTWAYS, KERB & GUTTERS WHERE WORKS ARE				
PERFORMED BY COUNCIL				
FOOTWAY				
Pebblecrete	N 4 t		500.00	400/
Fee	Market	per m2	539.00	10%
Concrete Footway		•	000.00	400/
Fee	Market	per m2	398.00	10%
Asphalt Footway & FCR Roadbase				4.004
Fee	Market	per m2	309.00	10%
Asphalt Footpath with Concrete Base				
Fee	Market	per m2	608.00	10%
Strip & Resurface Asphalt Footway (no base repairs)				
Fee	Market	per m2	198.00	10%
Kerb Ramp (Concrete or Asphalt)				
Fee	Market	per kerb ramp	1,911.00	10%
Kerb Ramp - Notes				
1: Any opening in a concrete or asphalt kerb ramp will require recor	nstruction of th	ne whole kerb ramp.		
Tactile Ground Surface Indicators (TGSI)				
Directional Tactile (Strip)	Market	per strip	89.00	0%
Warning Tactile (Disc)	Market	per disc	12.50	0%
TGSI - Notes				
1: TGSI replacement is charged in addition to the Footway Restorate				
2: Minimum charge for directional or warning tactiles of \$120.00 (do	es not apply v	vhen work amount for	directional or w	arning
tactile exceeds the charge).				
Concrete Footpath Joint - "Trip Stop" or equivalent				
Note: only for full depth concrete footpaths and concrete sub-bas	e under other	surface materials, ap	plied along tree	lined
footpath including, as a minimum, the areas under a tree canopy. S	paced at each	i joint with no dummy	joints allowed.	
Supply Only	Full Cost	per piece	42.00	10%
Supply and Install	Full Cost	per piece	83.00	10%
Grassed Area				

Supply Only	Full Cost	per piece	42.00	10%
Supply and Install	Full Cost	per piece	83.00	10%
Grassed Area				
Fee	Market	per m2	116.00	10%
Garden Area				
Fee	Market	per m2	282.00	10%
Tree Surrounds (Porous)				
Porous Terrabond or similar material	Market	per m2	533.00	10%
Crushed Granite	Market	per m2	173.00	10%
Soft Fall/Recycled Rubber				
Supply and Install	Market	per m2	502.00	10%
DRIVEWAY				
Stone, Brick or Concrete Pavers on				
a Reinforced Concrete Base				
(excluding paver supply)				
Fee	Market	per m2	1,049.00	10%
150mm Concrete (Residential)				
Fee	Market	per m2	603.00	10%
200mm Concrete (Commercial)				
Fee	Market	per m2	668.00	10%

DRAFT SCHEDULE OF FEES & CHARGES 2023/2024				
Description	Pricing Code	Unit of Measure	\$ Fee	GST
RESTORATION CHARGES FOR DRIVEWAYS, ROADWAYS,				
FOOTWAYS, KERB & GUTTERS WHERE WORKS ARE				
PERFORMED BY COUNCIL				
KERB & GUTTER				
Re-lay Kerb Stone (excluding kerb stone supply)				
Fee	Market	per Im	744.00	10%
Supply Kerb Stones				
Trachyte	Market	per lm	1,845.00	10%
Granite	Market	per lm	1,152.00	10%
Sandstone	Market	per Im	447.00	10%
Bluestone	Market	per Im	391.00	10%
Construct Concrete Gutter				
Fee	Market	per Im	347.00	10%
Construct Concrete Kerb & Gutter				
Fee	Market	per Im	572.00	10%
Construct Unreinforced Dish Gutter (up to 900mm wide)				
Fee	Market	per Im	308.00	10%
EKI (Extended Kerb Inlet/Precast Concrete Pit Lintel)		•		
Supply and Install (recovery of the City's costs)	Full Cost	each	Fee + GST	10%
Stormwater Drainage Outlet in Kerbstone				
Fee	Market	per outlet	597.00	10%

- 1. To aid sustainability, the City encourages the preservation of existing kerbstones/pavers wherever possible.
- 2. Cracked and sawcut kerbstones/pavers are not reusable. Full replacement for all non-reusable kerbstones/pavers will be added to the permanent restoration to ensure the pre-road opening laid condition can be restored.
- 3. Reusable kerbstones/pavers must be returned in a clean state (fee of adhesive and/or mortar) to be accepted for re-use, to a designated storage location, at the instruction of the City's Restorations Coordinator.
- 4. A City Delivery Record of Reusable Kerbstones/Pavers (Road Opening Permit details plus reusable kerbstone/paver type and quantity in lm) is required to avoid the cost of replacement kerbstones/pavers being added to the permanent restoration charges.
- 5. Kerbstones/pavers may only be returned to the designated City storage location during business hours and following prior arrangement.
- 6. The City cannot guarantee availability of replacement kerbstones/pavers. Supply of replacement kerbstones/pavers may require research and sourcing from commercial suppliers, at the applicant's cost.
- 7. Where exact matching kerbstones/pavers are no longer available, the closest match alternative kerbstone/paver available will be substituted and, if due to size, texture or colour variations, the restoration may require replacement of a larger area than the initially measured permanent restoration, at the applicant's cost.

DRAFT SCHEDULE OF FEES & CHARGES 2023/2024				
Description	Pricing Code	Unit of Measure	\$ Fee	GST
RESTORATION CHARGES FOR DRIVEWAYS, ROADWAYS, FOOTWAYS, KERB & GUTTERS WHERE WORKS ARE				
PERFORMED BY COUNCIL DECORATIVE PAVING				
Re-lay Stone, Brick or Concrete Pavers and Reseal Pavers and Restore Concrete Base (excluding paver supply) Fee	Market	per m2	855.00	10%
Re-lay Stone, Brick or Concrete Pavers and Reseal Pavers where no base repairs are required (excluding paver supply)				
Fee	Market	per m2	428.00	10%
Supply Replacement Stone Pavers All Quantities	Market	per m2	551.00	10%
Supply Replacement Brick or Concrete Pavers All Quantities	Market	per m2	116.00	10%

Notes for Decorative paving

- 1. To aid sustainability the City encourages the preservation of existing pavers wherever possible.
- 2. Cracked and sawcut pavers are not reusable. Full paver replacement for all non-reusable pavers will be added to Permanent Restoration to ensure Per Road Opening laid condition can be restored.
- 3. Reusable Pavers must be returned to the City Stoneyard in a clean state (free of adhesive and/or mortar) to be accepted for reuse.
- 4. City Stoneyard Delivery Record of Reusable Pavers (Road Opening Permit details plus reusable paver type and quantity in m2) is required to avoid the cost of replacement pavers being added to the Permanent Restoration charges.
- 5. Pavers may only be returned to the City Stoneyard during business hours and following prior arrangement.
- 6. The City cannot guarantee availability of replacement pavers. Supply of replacement pavers may require research and sourcing from commercial suppliers at the Applicant's cost.
- 7. Where exact matching pavers are no longer available the closest match alternative paver will be substituted and due to size, texture or colour variations may require the replacement of a larger area than the initially measured permanent restoration at the Applicant's cost.

DRAFT SCHEDULE OF FEES	& CHARG	ES 2023/202	24	
Description	Pricing Code	Unit of Measure	\$ Fee	GST
MISCELLANEOUS INFRASTRUCTURE CHARGES				
MISCELLANEOUS INFRASTRUCTURE CHARGES				
Note: For all sites in the public domain, including utility restoration s	ites where ap	olicable.		
Stormwater Downpipe Connection (property to kerb)				
Supply and Lay	Market	per metre	303.00	10%
Crowd Control Barriers				201
Hire Fee	Market	per barrier per day	36.00	0%
Delivery - (drop off or pickup)	Market	per delivery	126.00	0%
Supply, Installation and Removal of Street Furniture				
Remove Street Furniture	Full Cost	each	603.00	0%
Supply and Install SFA Bollard	Full Cost	each	1,154.00	0%
Supply and Install City of Sydney Bollard	Full Cost	each	3,495.00	0%
Supply and Install City of Sydney Bin	Full Cost	each	6,049.00	0%
Supply and Install City of Sydney Seat	Full Cost	each	4,291.00	0%
Supply and Install City of Sydney Bubbler	Full Cost	each	8,338.00	0%
Unlock/Remove Bollard and Reinstate (temporary removal)	Full Cost	per site	148.00	0%
Street or Directional Signage				
Supply Only	Full Cost	each	262.00	0%
Supply and Install	Full Cost	each	733.00	0%
Make Safe - For all Hazards				
Make Safe is only used to urgently remove a hazard to the commu from carrying out further works. Photographic evidence of the haza	•	•		rity
Hire, Transport, Place Rails and Trestles/Temporary Fencing and Sand Bags	Market	per site	397.00	10%
Remove Public Hazard by placing cold mix or other suitable material or by mechanical grinding	Market	per site	409.00	10%
Place or Remove Steel Plate or other suitable cover	Market	per site	409.00	10%
Hire of Steel Plate or other suitable cover (minimum 7 days)	Market	per site	186.00	10%
Hire of Steel Plate or other suitable cover - after 7 days	Market	per day	31.00	10%
Fill Subsided Trench on Road/Footpath failure with appropriate material	Market	per site	608.00	10%
Damage to the City's infrastructure (market rate, subject to quotes received by the City's contractors)	Market	per site	Fee + GST	10%
Cleaning and Sealing of Granite or Other Type Pavers				
Fee	Market	per m2	57.00	10%
Pit Lid Infill to Match Surrounding Material Type				
Supply and Install Infill Material	Market	per m2	807.00	10%
Supply Metal Infill Pit Lid	Market	per m2	2,682.00	10%
(Class D - suitable for road and footpath)				
Reset of private service access lids installed above/below finished service level				
Fee	Market	each	683.00	10%
High Pressure Excavation Standby (Spotter Fee -				
for excavation work near high pressure gas infrastructure) Fee	Partial Cost	each	228.00	10%

DRAFT SCHEDULE OF FEES & CHARGES 2023/2024

Description Pricing Unit of \$ Fee GST Code Measure

MISCELLANEOUS INFRASTRUCTURE CHARGES

MISCELLANEOUS INFRASTRUCTURE CHARGES

Unknown/Complex Works/Technical Inspections

Allows for, but not limited to: staff or contractor investigative costs; CCTV of drainage assets; core holes, compaction tests; stormwater drainage repairs - gully pits, pipes, lines, pit lintels, sub-soil drains; replacement of traffic calming facilities affected by road openings (such as chicanes, pedestrian refuges, and roundabouts); and clean-up costs.

Recovery of City costs for hidden damage to affected Full Cost each Fee 0% surrounding/adjacent infrastructure, plus overhead fee

Artwork on Footway/Roadway or in Public Domain

e.g.: mosaics, in-fill lettering, special materials and shapes etc.

Recovery of City Costs Full Cost per site Fee 0%

Street Lighting Modifications

Based on the cost of removal (as assessed by Ausgrid) of Ausgrid-owned lighting assets

Recovery of City Costs Full Cost each Fee 0%

ROAD OPENING PERMITS

ROAD OPENING PERMITS

Deposit - Per Permit

Driveway Charges - refunds will be processed when the driveway is deemed complete and final inspection verifies works are to City standards. Restoration Charges - refunds/invoices will be processed when the temporary reinstatement complies with the City's Road Opening Conditions, and the costing of the permanent reinstatement has been determined

Security Deposit (refundable - applicant performing own works)

Security per permit 3,029.00 0%

Deposit

Site Inspection Fee

Will be applied to each opened site for site inspections, third party liaison, records review and management, scoping and confirmation.

Fee Market per site 157.00 0%

DRAFT SCHEDULE OF FEES &	CHARG	ES 2023/2024		
Description	Pricing Code	Unit of Measure	\$ Fee	GST
CAR SHARING PROGRAM				
CAR SHARE PARKING				
Car Share Parking Fees				
Car Share Parking Space Application, Installation and Administration Fee	Partial Cost	per bay	2,620.00	0%
Administration Fee (for minor changes to bays i.e.: change of operator)	Partial Cost	per bay	505.00	0%
Removal of a Car Share space (recovery of the City's costs)	Full Cost	per bay	Fee	0%
Replacement Annual Car Share Permit	Partial Cost	per permit per year	29.00	0%
Parking Space Levy (recovery of the City's costs)	Full Cost	per bay	Fee	0%
Car Share Annual Permit Fee	Partial Cost	per permit per year	182.00	0%
New Car Share Operator Application Fee	Partial Cost	per application	1,818.00	0%
ELECTRIC VEHICLE CHARGING ON-STREET PARKING SPACES				
ELECTRIC VEHICLE CHARGING ON-STREET PARKING SPACES				
Electric Vehicle Parking Space Fees Applications for electric vehicle charging on-street parking spaces are made for two parking spaces/bays per application. Each annual permit is granted for two parking spaces/bays.				
Electric Vehicle Parking Space Application, Installation and Administration Fee	Partial Cost	per two bays	3,920.00	0%
Administration Fee (for minor changes to bays i.e.: change of operator)	Partial Cost	per two bays	845.00	0%
Removal of an Electric Vehicle space (recovery of the City's costs)	Full Cost	per two bays	Fee	0%
Electric Vehicle Charging Space Annual Permit	Partial Cost	per permit per year	364.00	0%

DRAFT SCHEDULE OF FEES 8	& CHARG	ES 2023/2024		
Description	Pricing	Unit of	\$ Fee	GST
Description	Code	Measure	р гее	GSI
RESIDENT PARKING				
RESIDENT PARKING PERMITS				
Resident Parking Permit - Differential Fee (sticker attached to				
window)				
All Precincts				
1st Permit	D4:-1 O4	/	45.00	00/
Very Low Environmental Impact - GVG Emissions 111.9 or less (was 4 stars or more), motorcycles and scooters		p.a./ permit	45.00	0%
Low Environmental Impact - GVG Emissions 112-186.5 (was 3 to 3.5 stars)		p.a./ permit	65.00	0%
Standard Fee - Medium Environmental Impact - GVG Emissions 186.6-261.1 (was 2 to 2.5 stars) OR not in GVG		p.a./ permit	86.00	0%
High Environmental Impact - GVG Emissions 261.2 or more (was 1.5 stars or less)	Partial Cost	p.a./ permit	172.00	0%
2nd Permit				
Very Low Environmental Impact - GVG Emissions 111.9 or less (was 4 stars or more), motorcycles and scooters	Partial Cost	p.a./ permit	67.00	0%
Low Environmental Impact - GVG Emissions 112-186.5 (was 3 to 3.5 stars)	Partial Cost	p.a./ permit	100.00	0%
Standard Fee - Medium Environmental Impact - GVG Emissions 186.6-261.1 (was 2 to 2.5 stars) OR not in GVG	Partial Cost	p.a./ permit	133.00	0%
High Environmental Impact - GVG Emissions 261.2 or more (was 1.5 stars or less)	Partial Cost	p.a./ permit	263.00	0%
Pensioners on Full Benefits				
1st Permit				
Very Low Environmental Impact - GVG Emissions 111.9 or less (was 4 stars or more), motorcycles and scooters	Partial Cost	p.a./ permit	6.00	0%
Low Environmental Impact - GVG Emissions 112-186.5 (was 3 to 3.5 stars)	Partial Cost	p.a./ permit	10.00	0%
Standard Fee - Medium Environmental Impact - GVG Emissions 186.6-261.1 (was 2 to 2.5 stars) OR not in GVG	Partial Cost	p.a./ permit	13.00	0%
High Environmental Impact - GVG Emissions 261.2 or more (was 1.5 stars or less)	Partial Cost	p.a./ permit	26.00	0%
2nd Permit				
Very Low Environmental Impact - GVG Emissions 111.9 or less (was 4 stars or more), motorcycles and scooters	Partial Cost	p.a./ permit	28.00	0%
Low Environmental Impact - GVG Emissions 112-186.5 (was 3 to 3.5 stars)	Partial Cost	p.a./ permit	41.00	0%
Standard Fee - Medium Environmental Impact - GVG Emissions 186.6-261.1 (was 2 to 2.5 stars) OR not in GVG	Partial Cost	p.a./ permit	56.00	0%
High Environmental Impact - GVG Emissions 261.2 or more (was 1.5 stars or less)	Partial Cost	p.a./ permit	112.00	0%
Replacement Resident Parking Permit				
Very Low Environmental Impact - GVG Emissions 111.9 or less (was 4 stars or more), motorcycles and scooters	Partial Cost	per permit	14.00	0%
Low Environmental Impact - GVG Emissions 112-186.5 (was 3 to 3.5 stars)	Partial Cost	per permit	21.00	0%
Standard Fee - Medium Environmental Impact - GVG Emissions 186.6-261.1 (was 2 to 2.5 stars) OR not in GVG	Partial Cost	per permit	27.00	0%
High Environmental Impact - GVG Emissions 261.2 or more (was 1.5 stars or less)	Partial Cost	per permit	55.00	0%

DRAFT SCHEDULE OF FEES	& CHARG	ES 2023/2024		
Description	Pricing Code	Unit of Measure	\$ Fee	GST
RESIDENT PARKING				
RESIDENT PARKING PERMITS				
3-month, Interim and Temporary Construction Work Permits				
(dependent on eligibility)				
Very Low Environmental Impact - GVG Emissions 111.9 or less (was 4 stars or more), motorcycles and scooters	Partial Cost	per permit	45.00	0%
Low Environmental Impact - GVG Emissions 112-186.5 (was 3 to 3.5 stars)	Partial Cost	per permit	65.00	0%
Standard Fee - Medium Environmental Impact - GVG Emissions 186.6-261.1 (was 2 to 2.5 stars) OR not in GVG	Partial Cost	per permit	86.00	0%
High Environmental Impact - GVG Emissions 261.2 or more (was 1.5 stars or less)	Partial Cost	per permit	172.00	0%
Support Worker Parking Permit				
Limit of 1 Permit for each vehicle used to provide in-home care		p.a./ permit	56.00	0%
Replacement Permit (subject to submission of statutory declaration)	Partial Cost	p.a./ permit	28.00	0%
Carers' Parking Permit				
Limit of 1 Permit per household annually	Partial Cost	p.a./permit	56.00	0%
Replacement Permit (subject to submission of statutory declaration)	Partial Cost	p.a./permit	28.00	0%
Resident Visitor Parking Permit				
Individual scratch card parking permits (dependent on eligibility). Note: annual allotments in lots of 10 are able to be purchased.				
One Visitor Parking Permit - Standard	Partial Cost	per scratch card	2.10	0%
One Visitor Parking Permit - Pensioner on full benefits		per scratch card	1.00	0%
Zone A Permit - 10 Permit annual allocation		p.a./ allotment	21.00	0%
Zone A Permit - 30 Permit annual allocation	Partial Cost	p.a./ allotment	63.00	0%
Zone A Permit - 40 Permit annual allocation		p.a./ allotment	84.00	0%
Zone A Permit - 10 Permit annual allocation - pensioner	Partial Cost	p.a./ allotment	10.00	0%
Zone A Permit - 30 Permit annual allocation - pensioner	Partial Cost	p.a./ allotment	30.00	0%
Zone A Permit - 40 Permit annual allocation - pensioner	Partial Cost	p.a./ allotment	40.00	0%
Zone B Permit - 20 Permit annual allocation	Partial Cost	p.a./ allotment	42.00	0%
Zone B Permit - 40 Permit annual allocation	Partial Cost	p.a./ allotment	84.00	0%
Zone B Permit - 60 Permit annual allocation	Partial Cost	p.a./ allotment	126.00	0%
Zone B Permit - 20 Permit annual allocation - pensioner		p.a./ allocation	20.00	0%
Zone B Permit - 40 Permit annual allocation - pensioner		p.a./ allocation	40.00	0%
Zone B Permit - 60 Permit annual allocation - pensioner		p.a./ allotment	60.00	0%
Visitor Parking Permit - Tradespersons				
Limit of six 1-week permits per household annually	Partial Cost	p.a./permit	56.00	0%

DRAFT SCHEDULE OF FEES & CHARGES 2023/2024				
Description	Pricing	Unit of	\$ Fee	GST
RESIDENT PARKING	Code	Measure		
RESIDENT PARKING PERMITS				
Business Parking Permit				
Initial Business Parking Permit				
Very Low Environmental Impact - GVG Emissions 111.9 or less	Partial Cost	per permit	45.00	0%
(was 4 stars or more), motorcycles and scooters				
Low Environmental Impact - GVG Emissions 112-186.5	Partial Cost	per permit	65.00	0%
(was 3 to 3.5 stars)	Dartial Coat	nor normit	00.00	0%
Standard Fee - Medium Environmental Impact - GVG Emissions 186.6-261.1 (was 2 to 2.5 stars) OR not in GVG	Partial Cost	per permit	86.00	0%
High Environmental Impact - GVG Emissions 261.2 or more	Partial Cost	per permit	172.00	0%
(was 1.5 stars or less)				
Replacement Business Parking Permit				
Very Low Environmental Impact - GVG Emissions 111.9 or less	Partial Cost	per permit	14.00	0%
(was 4 stars or more), motorcycles and scooters				
Low Environmental Impact - GVG Emissions 112-186.5	Partial Cost	per permit	21.00	0%
(was 3 to 3.5 stars)	Dawtial Coat		27.00	00/
Standard Fee - Medium Environmental Impact - GVG Emissions 186.6-261.1 (was 2 to 2.5 stars) OR not in GVG	Partial Cost	per permit	27.00	0%
High Environmental Impact - GVG Emissions 261.2 or more	Partial Cost	per permit	55.00	0%
(was 1.5 stars or less)	. artial Cost	po. pomin	00.00	370

DRAFT SCHEDULE OF FEES	& CHAR	GES 2023/2024	4	
Description	Pricing Code	Unit of Measure	\$ Fee	GST
PARKING STATIONS				
GOULBURN ST PARKING STATION				
Permanent Parking				
Unreserved Parking - Electric Vehicle	Market	monthly	350.00	10%
Unreserved Parking - General	Market	monthly	450.00	10%
Unreserved Parking (Resident Parking within 500 metres)	Market	monthly	400.00	10%
Reserved Parking - General	Market	monthly	580.00	10%
Unreserved Parking - Motorcycle/Moped	Market	monthly	110.00	10%
Casual Parking				
Casual Parking - maximum hourly rate	Market	flat rate	12.00	10%
Casual Parking - maximum daily rate	Market	flat rate	50.00	10%
Evening Rates (entry and exit conditions apply)				
Monday - Friday (maximum charge)	Market	flat rate	20.00	10%
Weekend Parking Rates (entry and exit conditions apply)				
Weekends and Public Holidays (maximum charge)	Market	flat rate	20.00	10%
Casual Parking Meter Rates - Other Transport Modes				
Motorcycle/Moped	Market	per hour	1.00	10%
Motorcycle/Moped	Market	flat rate	7.00	10%
Reduced Parking Fee - Rooftop Special (if offered)				
Fee - maximum charge (entry and exit conditions apply)	Market	flat rate	22.00	10%
Lost Ticket Fee				
Monday - Sunday, Public Holidays	Market	per ticket	50.00	10%
		per day		
Discount Parking				
Community Groups	Market	flat rate	15.00	10%
Charity Groups	Market	flat rate	15.00	10%
Police	Market	flat rate	16.00	10%
Approved City of Sydney Contractors working at Car Park	Zero	flat rate	0.00	10%
Parking Rates - Parking Station Special Events				
For special events held within parking stations				
Parking Rates				
Weekdays - per space (maximum charge)	Market	per day	25.00	10%
Weekends - per space (maximum charge)	Market	per day	20.00	10%
Security Deposit - Parking Station Special Events				
For special events held within parking stations				
Security Deposit				
15% of Total Hire Cost - minimum \$1,000.00	Security Deposit	per day	Fee	0%
Administration/Cleaning Fees - Events	•			
Fee (on application)	Market	per event	Fee	10%
Commercial Filming at Parking Stations		•		
As per Filming on Council Streets, Parks and Open Space				
Additional venue hire rates apply per building by negotiation	Market	per hour	Fee	0%

DRAFT SCHEDULE OF FEES	S & CHAR	GES 2023/2024	4	
Description	Pricing	Unit of	\$ Fee	GST
	Code	Measure		
PARKING STATIONS				
KINGS CROSS PARKING STATION				
Permanent Parking				
Unreserved Parking - Electric Vehicle	Market	monthly	200.00	10%
Unreserved Parking - General	Market	monthly	275.00	10%
Unreserved Parking (Resident Parking within 500 metres)	Market	monthly	230.00	10%
Reserved Parking - General	Market	monthly	320.00	10%
Unreserved Parking - Motorcycle/Moped	Market	monthly	110.00	10%
Casual Parking				
Casual Parking - maximum hourly rate	Market	flat rate	10.00	10%
Casual Parking - maximum daily rate	Market	flat rate	50.00	10%
Evening Rates (entry and exit conditions apply)				
Monday - Friday (maximum charge)	Market	flat rate	20.00	10%
Weekend Parking Rates (entry and exit conditions apply)				
Weekends (maximum charge)	Market	flat rate	20.00	10%
Casual Parking - Other Transport Modes				
Motorcycle/Moped	Market	per hour	1.00	10%
Motorcycle/Moped	Market	flat rate	7.00	10%
Garage Parking				
Small	Market	monthly	370.00	10%
Large	Market	monthly	400.00	10%
Lost Ticket Fee				
Monday - Sunday, Public Holidays	Market	per ticket	50.00	10%
		per day		
Discount Parking				
Community Groups	Market	flat rate	12.00	10%
Charity Groups	Market	flat rate	12.00	10%
Police	Market	flat rate	12.00	10%
Approved City of Sydney Contractors working at Car Park	Zero	flat rate	0.00	10%
Reduced Parking Fee - Basement Special (if offered)				
Fee - maximum (entry and exit conditions apply)	Market	flat rate	20.00	10%
Parking Rates - Parking Station Special Events				
For special events held within parking stations				
Parking Rates				
Weekdays - per space	Market	per day	15.00	10%
Weekends - per space	Market	per day	15.00	10%
Security Deposit - Parking Station Special Events				
For special events held within parking stations				
Security Deposit				
15% of Total Hire Cost - minimum \$1,000.00	Security Deposit	per day	Fee	0%
Administration/Cleaning Fees - Events				
Fee (on application)	Market	per event	Fee	10%
Commercial Filming at Darking Stations				

Market

per hour

Fee

0%

Commercial Filming at Parking Stations

As per Filming on Council Streets, Parks and Open Space Additional venue hire rates apply per building by negotiation

DRAFT SCHEDULE OF FEE	S & CHARC	GES 2023/2024		
Description	Pricing Code	Unit of Measure	\$ Fee	GST
TICKET PARKING	Code	Weasure		
TICKET PARKING CHARGES				
The peak and off-peak rates outlined below apply to defined are	as within the LG	A.		
A map of the defined areas, and the peak and off-peak hours, at				
The rate charged by a particular ticket machine may vary, deper	-			
Refer to: https://www.cityofsydney.nsw.gov.au/explore/getting-al	round/parking/pa	arking-meters		
Peak Rates				
Area 1	Market	per hour	8.00	10%
Area 2	Market	per hour	6.00	10%
Off Peak Rates				
Area 1	Market	per hour	6.00	10%
Area 2	Market	per hour	4.00	10%
Ticket Parking Space Usage Fees				
Applications - 3 business days notice is recommended				
Administration Fee	Full Cost	per application	60.00	0%
Administration Fee - amendments and cancellations after initial application	Full Cost	per application	60.00	0%
Use of Ticket Parking Space - per space or 6m of kerb (Monday - Friday)	Full Cost	per space per day	85.00	0%
Use of Ticket Parking Space - per space or 6m of kerb (Saturday, Sunday and Public Holidays)	Full Cost	per space per day	60.00	0%
Ticket Parking Machine Removal/Relocation Fees				
Administration Fee	Market	per application	60.00	0%
Administration Fee - amendments and cancellations after initial application	Full Cost	per application	60.00	0%
Ticket Parking Machine Relocation Fees (on new footing)				
Per machine	Market	per relocation	1,173.00	0%
Ticket Parking Machine Removal Fees				
Per machine	Market	per removal	335.00	0%
Ticket Parking Machine installation on New Footing				
Per machine	Full Cost	per installation	838.00	0%
Ticket Parking Machine Reinstallation on Existing Footing				
Per machine	Full Cost	per re-installation	335.00	0%
Tariff Programming				
Per machine	Market	per tariff / programming	78.00	10%
Tariff Card Replacement				
Per machine	Market	per replacement	34.00	10%

DRAFT SCHEDULE OF FEES	& CHARC	GES 2023/ <u>202</u>	24	
Description	Pricing	Unit of	\$ Fee	GST
	Code	Measure		
CLEANSING & WASTE				
CLEANSING & WASTE - PLANT AND LABOUR				
Labour Hire				
Minimum Charge: 4 Hours. All plant must be operated by				
City of Sydney staff			22.22	400/
Supervisor	Market	per hour	63.00	10%
Supervisor (Nights & Weekends)	Market	per hour	104.00	10%
Supervisor (Public Holidays)	Market	per hour	155.00	10%
Operator	Market	per hour	57.00	10%
Operator (Nights and Weekends)	Market	per hour	81.00	10%
Operator (Public Holidays)	Market	per hour	121.00	10%
Plant Hire				
All plant must be operated by City of Sydney staff				
2 Tonne Tipper / Response Truck	Market	per 4 hours	264.00	10%
Road Sweeper	Market	per hour	364.00	10%
Garbage Compactor	Market	per hour	258.00	10%
Footway Sweeper	Market	per hour	224.00	10%
Stream Plant	Market	per 4 hours	264.00	10%
Mobile Garbage Bin - Hire 240L	Market	per bin	13.00	10%
Mobile Garbage Bin - Delivery and Retrieval	Market	per delivery	264.00	10%
per 15 240L Bin count				
Mobile Garbage Bin - Hire 660L	Market	per bin	33.00	10%
Mobile Garbage Bin - Hire 1100L	Market	per bin	43.00	10%
Mobile Garbage Bin - Delivery and Retrieval	Market	per delivery	264.00	10%
per 4 660L/1100L Bin count				
Skip Bin Hire	Market	per unit	2,037.00	10%
Other Charges				
Tipping Fees - General Waste	Full Cost	per tonne	Fee + GST	10%
Tipping Fees - Comingled Recycling	Full Cost	per tonne	Fee + GST	10%
Graffiti Removal (recovery of the City's costs)	Full Cost	per hour	Fee + GST	10%

DRAFT SCHEDULE OF FEES & CHARGES 2023/2024					
Description		Pricing	Unit of	\$ Fee	GST
CLEANSING & WAST	re	Code	Measure		
DOMESTIC WASTE					
	nagement Annual Availability Charge				
(DWMAAC)	magement Amidal Availability Charge				
Single Services					
-	Waste Charge (<120 litre red bin)	Full Cost	annual	323.00	0%
	narge (120 litre red bin)	Full Cost	annual	491.00	0%
	narge (240 litre red bin)	Full Cost	annual	987.00	0%
Shared Services	14.95 (2.15 11.15 154 51.1)	5551	G G. G.	331.33	• , ,
	otal domestic general waste bin (red bin)				
capacity at the site,					
Minimum/Small:	up to 80 Ltrs average per dwelling				
Standard:	81 Ltrs to 160 Ltrs average per dwelling				
Large:	161 Ltrs to 240 Ltrs average per dwelling				
Extra Large:	over 240 Ltrs average per dwelling				
	s outlined below are charged per dwelling.				
	on, please refer to the City's current				
the City's current Op	e Policy Statement, contained within				
		- " o '		000.00	00/
Minimum Domestic	•	Full Cost	annual	323.00	0%
	ste Charge 2 x weekly	Full Cost	annual	372.00	0%
	ste Charge 3 x weekly	Full Cost	annual	411.00	0%
Standard Domestic	•	Full Cost	annual	491.00	0%
	Waste Charge 2 x weekly	Full Cost	annual	532.00	0%
	Waste Charge 3 x weekly	Full Cost	annual	586.00	0%
Large Domestic Wa	_	Full Cost	annual	770.00	0% 0%
-	aste Charge 2 x weekly	Full Cost Full Cost	annual	814.00 879.00	0%
-	aste Charge 3 x weekly tic Waste Charge 1 x weekly	Full Cost	annual annual	987.00	0% 0%
	tic Waste Charge 1 x weekly	Full Cost	annual	1,031.00	0%
	tic Waste Charge 3 x weekly	Full Cost	annual	1,075.00	0%
7 Day Collection Are	-	i un cost	aiiiuai	1,073.00	0 70
7 Day Collection Are		Full Cost	annual	524.00	0%
7 Day Collection Al	ca Gharge	1 411 0031	amaa	024.00	0 70
STORMWATER MAN	AGEMENT SERVICE CHARGE				
Annual Charge					
Residential - Non-S	trata	Full Cost	per property	25.00	0%
Strata Lot within Re	sidential building	Full Cost	per lot	12.50	0%
Business - Non-Stra	ata	Full Cost	per 350m2 or part thereof	25.00	0%
Strata lot within non	ı-residential building	Full Cost	per lot	Fee	0%
	ess - Non Strata Charge		•		
- minimum charge	of \$5.00)				

DRAFT SCHEDULE OF FEES	& CHARG	ES 2023/2024		
Description	Pricing Code	Unit of Measure	\$ Fee	GST
CLEANSING & WASTE				
RESOURCE RECOVERY - DOMESTIC WASTE SERVICE				
Mobile Garbage Bin (MGB) Replacement				
Charges include supply and delivery of the bin				
General Waste Bin (Red)				
50 litre bin	Market	per bin	130.00	0%
60 litre bin	Market	per bin	94.00	0%
70 litre bin	Market	per bin	187.00	0%
80 litre bin	Market	per bin	88.00	0%
120 litre bin	Market	per bin	94.00	0%
240 litre bin	Market	per bin	104.00	0%
360 litre bin	Market	per bin	156.00	0%
660 litre bin	Market	per bin	728.00	0%
1100 litre bin	Market	per bin	832.00	0%
Recycling Bin (Yellow)				
Recycling bin	Zero	per bin	0.00	0%
Organic Waste Bin (Green)				
Organic waste bin	Zero	per bin	0.00	0%
Food Scraps Bin				
Food Scraps Caddy	Partial Cost	per bin	10.00	0%
Food Scraps Bin - 70 litre	Partial Cost	per bin	146.00	0%
Repair of Mobile Garbage Bins (MGB)		•		
includes supply and replacement, and recycling of replaced part				
Lids				
up to 360 litre bin	Market	per bin/ repair incident	31.00	0%
660 litre bin	Market	per bin/ repair incident	187.00	0%
1100 litre bin	Market	per bin/ repair incident	229.00	0%
Wheels		•		
up to 360 litre bin	Partial Cost	per bin/ repair incident	36.00	0%
660 litre bin	Partial Cost	•	67.00	0%
1100 litre bin	Partial Cost	•	67.00	0%

DRAFT SCHEDULE OF FEES	& CHARG	ES 2023/2024	1	
Berndutter	D. J. J.	Halfe of	A =	007
Description	Pricing Code	Unit of Measure	\$ Fee	GST
FILMING				
FILMING AND STILL PHOTOGRAPHY ON COUNCIL STREETS,				
PARKS AND OPEN SPACES				
Ultra Low Impact Filming ("News Crew Style")				
Generally less than 10 crew, 1 camera, sound and 1 light and				
not on the road, and no disruption to public access or services or parking requirements				
Application Fee	Legislative	per booking	0.00	0%
Low Impact Filming	Legislative	per booking	0.00	0 70
11-25 crew, minimal vehicles, minimal equipment/lighting,				
small unit base				
Application Fee	Legislative	per booking	150.00	0%
Site Inspection	Legislative	per booking	150.00	0%
Late Application Fee	Full Cost	per booking	600.00	0%
Parking Fees		1 3		
Use of Ticket Parking (Monday - Friday) -	Market	per car space	85.00	0%
per space or 6m of kerb		per day		
Use of Ticket Parking (Monday - Friday) -	Market	per car space	42.50	0%
per space or 6m of kerb		per half day		
Use of Ticket Parking (Saturday - Sunday) -	Market	per car space	60.00	0%
per space or 6m of kerb		per day		
Use of Ticket Parking (Saturday - Sunday) -	Market	per car space	30.00	0%
per space or 6m of kerb		per half day		
Medium Impact Filming				
26-50 crew, max 10 trucks, some equipment, unit base				201
Application Fee	Legislative	per booking	300.00	0%
Site Inspection	Legislative	per booking	150.00	0%
Late Application Fee	Full Cost	per booking	1,200.00	0%
Parking Fees	Mantak		05.00	00/
Use of Ticket Parking (Monday - Friday) - per space or 6m of kerb	Market	per car space	85.00	0%
Use of Ticket Parking (Monday - Friday) -	Market	per day per car space	42.50	0%
per space or 6m of kerb	Market	per car space per half day	42.50	0 70
Use of Ticket Parking (Saturday - Sunday) -	Market	per car space	60.00	0%
per space or 6m of kerb	Maritot	per day	00.00	070
Use of Ticket Parking (Saturday - Sunday) -	Market	per car space	30.00	0%
per space or 6m of kerb		per half day		
High Impact Filming				
More than 50 crew, more than 10 trucks, significant construction,				
extensive equipment, large unit base				
Application Fee	Legislative	per booking	500.00	0%
Site Inspection	Legislative	per booking	150.00	0%
Late Application Fee	Full Cost	per booking	2,000.00	0%
Parking Fees				
Use of Ticket Parking (Monday - Friday) -	Market	per car space	85.00	0%
per space or 6m of kerb		per day		
Use of Ticket Parking (Monday - Friday) -	Market	per car space	42.50	0%
per space or 6m of kerb	Montrat	per half day	00.00	00/
Use of Ticket Parking (Saturday - Sunday) - per space or 6m of kerb	Market	per car space	60.00	0%
Use of Ticket Parking (Saturday - Sunday) -	Market	per day per car space	30.00	0%
per space or 6m of kerb	MUNCE	per car space per half day	30.00	0 70
1 1		1		

DRAFT SCHEDULE OF FEES	& CHARG	ES 2023/2024		
Description	Pricing Code	Unit of Measure	\$ Fee	GST
FILMING				
FILMING AND STILL PHOTOGRAPHY ON COUNCIL STREETS,				
PARKS AND OPEN SPACES				
City of Sydney as a Tourist Destination				
When the production's primary purpose is to highlight the				
City of Sydney as a tourist destination				
Application Fee	Zero	per booking	0.00	0%
Site Inspection	Zero	per booking	0.00	0%
Parking Fees				
Fees are subject to negotiation.				
Use of Ticket Parking (Monday - Friday) -	Market	per car space	Fee	0%
per space or 6m of kerb		per day		
Use of Ticket Parking (Monday - Friday) -	Market	per car space	Fee	0%
per space or 6m of kerb		per half day		
Use of Ticket Parking (Saturday - Sunday) -	Market	per car space	Fee	0%
per space or 6m of kerb		per day		
Use of Ticket Parking (Saturday - Sunday) -	Market	per car space	Fee	0%
per space or 6m of kerb		per half day		
Parking Only				
When filming in private property and parking is required				
Application Fee - Parking Only	Legislative	per booking	150.00	0%
Late Application Fee	Full Cost	per booking	600.00	0%
Parking Fees				
Use of Ticket Parking (Monday - Friday) -	Market	per car space	85.00	0%
per space or 6m of kerb		per day		
Use of Ticket Parking (Monday - Friday) -	Market	per car space	42.50	0%
per space or 6m of kerb		per half day		•••
Use of Ticket Parking (Saturday - Sunday) -	Market	per car space	60.00	0%
per space or 6m of kerb		per day	00.00	00/
Use of Ticket Parking (Saturday - Sunday) -	Market	per car space	30.00	0%
per space or 6m of kerb		per half day		
Traffic Control Assessment	1:-1-4:		200.00	00/
Low (Partial Road Closure - stop/slow traffic control on local	Legislative	per assessment	300.00	0%
or Council managed road - Police consultation required)	Logialativa	nor accoment	100.00	00/
Medium (Partial Road Closure - stop/slow traffic control on a multi-lane or state road - Police and RTA consultation required)	Legislative	per assessment	100.00	0%
Road Closure fees and charges are subject to				
Traffic Committee approval and appear under Street Events				
in this Schedule of Fees and Charges.				
Miscellaneous Charges	Market	nor hour	70.00	100/
Site Supervision (Minimum 4 hour call out)	Market	per hour	78.00	10%
Catering in Park or Open Space if filming on private property	Market	per hour	156.00	0%

DRAFT SCHEDULE OF FEES & CHARGES 2023/2024

Description Pricing Unit of \$ Fee GST Code Measure

HIRE OF COMMERCIAL VENUES AND MARKETS

COMMERCIAL VENUES

The City of Sydney offers several landmark venues for hire,

for corporate functions, wedding receptions, live performances,

exhibitions, film shoots and other events.

These landmark venues are:

Sydney Town Hall - Centennial Hall

Lower Town Hall

Customs House - Barnet Long Room

Paddington Town Hall - Stapleton Hall

Venue Hire Fees and associated charges relating to these venues are detailed in Appendix 1

MARKETS

Ongoing Markets

Venue Hire

Registered Charity or NFP Operator - 10% of gross stall holder fees (new markets attract no fee for the first 12 months of operation)	Market	per booking	Fee + GST	10%
Commercial Operator - 20% of gross stall holder fees	Market	per booking	Fee + GST	10%
Site Maintenance Fee				
By Negotiation	Market	per booking	Fee + GST	10%

PUBLIC LIABILITY INSURANCE

(COMMERCIAL VENUES AND MARKETS)

All parties hiring Commercial Venues and Markets are required to provide proof of a \$10 million Public Liability Insurance policy before bookings can be confirmed. Individuals and small community groups unable to provide insurance cover, may make application to be covered under the City's Community Engagement Liability Policy, at the following fee rates:

Level 1

Venue Booking Fees < \$450 excluding GST	Partial Cost per booking	30.00	10%
Level 2			
Venue Booking Fees between \$450 and \$1800 excluding GST	Partial Cost per booking	110.00	10%
Level 3			
Venue Booking Fees > \$1800 excluding GST	Partial Cost per booking	225.00	10%

DRAFT SCHEDULE OF FEES	DRAFT SCHEDULE OF FEES & CHARGES 2023/2024						
Description	Pricing Code	Unit of Measure	\$ Fee	GST			
COMMUNITY VENUE HIRE							
DISCOUNTED HIRE RATES							
All Hirers							
15% discount may be applied for block bookings of seven or more days for eligible hirers, on application, and subject to availability.	Partial Cost	per booking	Fee + GST	10%			
Community/Not for Profit Organisation/Social Enterprise							
50% Discount applies to standard hire fee. Further discounts may be available to community groups on application only (conditions apply)	Partial Cost	per booking	Fee + GST	10%			
Self-Help Groups							
50% Discount applies to Community/Not for Profit organisations/Social Enterprise fee. Available to self-help and support groups on application only (conditions apply). Further discounts available to self-help groups on application	Partial Cost	per booking	Fee + GST	10%			
STANDARD HIRE RATES							
Alexandria Town Hall, Redfern Town Hall, Glebe Town Hall,							
Erskineville Town Hall, Waterloo Town Hall Main Hall at all of the above venues (excluding Glebe Town Hall)							
Weekday rate per hour	Market	per hour	61.50	10%			
Weekday evening, weekend and public holiday rate per hour	Market	per hour	92.50	10%			
Weekday full day rate	Market	per day	370.00	10%			
Weekend and public holiday full day rate	Market	per day	930.00	10%			
Main Hall - Glebe Town Hall only		r,					
Weekday rate per hour	Market	per hour	74.00	10%			
Weekday evening, weekend and public holiday rate per hour	Market	per hour	111.00	10%			
Weekday full day rate	Market	per day	447.00	10%			
Weekend and public holiday full day rate	Market	per day	1,400.00	10%			
Meeting Room (at all of the above venues)							
Weekday rate per hour	Market	per hour	37.00	10%			
Weekday evening, weekend and public holiday rate per hour	Market	per hour	58.00	10%			
Weekday full day rate	Market	per day	224.00	10%			
Weekend and public holiday full day rate	Market	per day	580.00	10%			
Small Hall (at all of the above venues)							
Weekday rate per hour	Market	per hour	53.00	10%			
Weekday evening, weekend and public holiday rate per hour	Market	per hour	74.00	10%			
Weekday full day rate	Market	per day	317.00	10%			
Weekend and public holiday full day rate	Market	per day	744.00	10%			
Chamber Hall A or B (half hall) - Glebe Town Hall only							
Weekday rate per hour	Market	per hour	46.00	10%			
Weekday evening, weekend and public holiday rate per hour	Market	per hour	58.00	10%			
Weekday full day rate	Market	per day	270.00	10%			
Weekend and public holiday full day rate	Market	per day	570.00	10%			

DRAFT SCHEDULE OF FEES & CHARGES 2023/2024						
Description.	Dulaina	Hait of	¢ F	ООТ		
Description	Pricing Code	Unit of Measure	\$ Fee	GST		
COMMUNITY VENUE HIRE						
STANDARD HIRE RATES						
Abraham Mott Hall						
Weekday rate per hour	Market	per hour	61.50	10%		
Weekday evening, weekend and public holiday rate per hour	Market	per hour	92.50	10%		
Weekday full day rate	Market	per day	370.00	10%		
Weekend and public holiday full day rate	Market	per day	930.00	10%		
Peter Forsyth Auditorium						
Weekday rate per hour	Market	per hour	65.50	10%		
Weekday evening, weekend and public holiday rate per hour	Market	per hour	71.00	10%		
Weekday full day rate	Market	per day	390.00	10%		
Weekend and public holiday full day rate	Market	per day	705.00	10%		
Brown St, Newtown						
Weekday rate per hour	Market	per hour	53.00	10%		
Weekday evening, weekend and public holiday rate per hour	Market	per hour	74.50	10%		
Weekday full day rate	Market	per day	317.00	10%		
Weekend and public holiday full day rate	Market	per day	744.00	10%		
Benledi Community Room						
Weekday rate per hour	Market	per hour	53.00	10%		
Weekday evening, weekend and public holiday rate per hour	Market	per hour	74.50	10%		
Weekday full day rate	Market	per day	317.00	10%		
Weekend and public holiday full day rate	Market	per day	744.00	10%		
Sydney Park Pavilion (Alan Davidson Facility)						
Weekday rate per hour	Market	per hour	74.50	10%		
Weekday evening, weekend and public holiday rate per hour	Market	per hour	145.00	10%		
Weekday full day rate	Market	per booking	447.00	10%		
Weekend and public holiday full day rate	Market	per booking	1,470.00	10%		
Cliff Noble Centre, Booler Centre, Abraham Mott Centre,						
Reg Murphy Centre, Harry Jensen Centre (per room/area),						
Joseph Sargeant Centre, Redfern Oval Community Room,						
Mary McDonald Centre, Ron Williams Centre, St Helens Centre						
Weekday rate per hour	Partial Cost	per hour	50.00	10%		
Weekday evening, weekend and public holiday rate per hour	Partial Cost	per hour	54.00	10%		
Weekday full day rate	Market	per day	295.00	10%		
Weekend and public holiday full day rate	Market	per day	540.00	10%		
The Rex Centre						
Weekday rate per hour	Market	per hour	61.50	10%		
Weekday evening, weekend and public holiday rate per hour	Market	per hour	71.00	10%		
Weekday full day rate	Market	per day	370.00	10%		
Weekend and public holiday full day rate	Market	per day	705.00	10%		
Tote Building Community Space						
Main Room and Community Spaces						
Weekday rate per hour	Market	per hour	50.00	10%		
Weekday evening, weekend and public holiday rate per hour	Market	per hour	54.00	10%		
Weekday full day rate	Market	per day	295.00	10%		
Weekend and public holiday full day rate	Market	per day	540.00	10%		
Meeting Rooms						
Weekday rate per hour	Market	per hour	25.50	10%		
Weekday evening, weekend and public holiday rate per hour	Market	per hour	27.00	10%		
Weekday full day rate	Market	per day	149.00	10%		
Weekend and public holiday full day rate	Market	per day	270.00	10%		
•		•				

DRAFT SCHEDULE OF FEES	& CHARG	ES 2023/202	24	
Description	Pricing	Unit of	\$ Fee	GST
Doscription	Code	Measure	Ψ100	.
COMMUNITY VENUE HIRE				
STANDARD HIRE RATES				
East Sydney Community Arts Centre				
Weekday rate per hour	Market	per hour	50.00	10%
Weekday evening, weekend and public holiday rate per hour	Market	per hour	54.00	10%
Weekday full day rate	Market	per day	295.00	10%
Weekend and public holiday full day rate	Market	per day	540.00	10%
Darlinghurst Community Space				
Weekday rate per hour	Market	per hour	50.00	10%
Weekday evening, weekend and public holiday rate per hour	Market	per hour	54.00	10%
Weekday full day rate	Market	per day	295.00	10%
Weekend and public holiday full day rate	Market	per day	540.00	10%
Harold Park Tram Shed Community Space				
Weekday rate per hour	Market	per hour	74.00	10%
Weekday evening, weekend and public holiday rate per hour	Market	per hour	111.00	10%
Weekday full day rate	Market	per day	447.00	10%
Weekend and public holiday full day rate	Market	per day	1,400.00	10%
Robyn Kemmis Reserve Community Space				
Weekday rate per hour	Market	per hour	34.00	10%
Weekday evening, weekend and public holiday rate per hour	Market	per hour	51.50	10%
Weekday full day rate	Market	per day	208.00	10%
Weekend and public holiday full day rate	Market	per day	515.00	10%
Community	Partial Cost	per booking	0.00-	10%
			15.00	
Sydney Park Cycling Centre				
Weekday rate per hour	Market	per hour	34.00	10%
Weekday evening, weekend and public holiday rate per hour	Market	per hour	51.50	10%
Weekday full day rate	Market	per day	208.00	10%
Weekend and public holiday full day rate	Market	per day	515.00	10%
Community	Partial Cost	per booking	0.00-	10%
			15.00	
119 Redfern Street Redfern				
Weekday rate per hour	Market	per hour	50.00	10%
Weekday evening, weekend and public holiday rate per hour	Market	per hour	54.00	10%
Weekday full day rate	Market	per day	295.00	10%
Weekend and public holiday full day rate	Market	per day	540.00	10%
Community	Partial Cost	per booking	0.00-	10%
			15.00	
ADDITIONAL CHARGES				
Applies to all Community Venues				
Additional Charges				
Elections - Election Day surcharge (charged in addition	Full Cost	per election	1,350.00	10%
to the applicable daily rate)			F 00T	400/
Cleaning - quoted upon request	Market	per booking	Fee + GST	10%
Security - quoted upon request	Market	per booking	Fee + GST	10%
Room set up - quoted upon request	Market	per booking	Fee + GST	10%
Weddings Surcharge (Fee plus 10%)	Market	per booking	Fee + GST	10%
Lighting Rig Operator (Glebe Town Hall only) -	Market	per booking	Fee + GST	10%
quoted upon request				4.007
Additional Site Inspections (by appointment,	Full Cost	per booking	88.50	10%
subject to availability)				
Rehearsal Rate	D	man haadstees	F : 00T	400/
Discounts available for rehearsals at selected venues - on application only (conditions apply)	Partial Cost	per booking	Fee + GST	10%

DRAFT SCHEDULE OF FEES 8	& CHARG	ES 2023/2024		
Description	Pricing Code	Unit of Measure	\$ Fee	GST
COMMUNITY VENUE HIRE				
PUBLIC LIABILITY INSURANCE (COMMUNITY VENUES) All parties hiring Community Venues are required to provide proof of a \$10 million Public Liability Insurance policy before bookings can be confirmed. Individuals and small community groups unable to provide insurance cover, may make application to be covered under the City's Community Engagement Liability Policy, at the following fee rates:				
Public Liability Insurance (Community Venues) Fee - based on a set percentage of the venue booking fee (excluding GST)	Partial Cost	per booking	10.00 %	10%
LIBRARY HIRE				
HIRE OF LIBRARY AS A VENUE Hire of Library as a venue Venue Hire				
Venue Hire - Commercial	Market	per hour	230.00	10%
Venue Hire - Community	Market	per hour	115.00	10%
Additional Charges	5 0		F	400/
Staff site supervision	Full Cost	per supervisor per hour	Fee + GST	10%
Security - quoted upon request for bookings outside library hours (recovery of the City's costs)	Full Cost	per booking	Fee + GST	10%
AV Technician - quoted upon request (minimum: 3 hours)	Market	per hour	Fee + GST	10%
Damage to equipment/furniture (recovery of the City's costs) Cleaning - fee applied if additional cleaning re (recovery of the City's costs)	Full Cost Full Cost	per repair per clean	Fee + GST Fee + GST	10% 10%
HIRE OF LIBRARY ROOMS Customs House Library, Green Square Library and Surry Hills Library Available during library opening hours only. Please note: the Barnet Long Room at Customs House is operated as a commercial venue, booked through the City's Venue Management unit. Venue hire rates are outlined in Appendix 1.				
Room Hire				
Commercial	Market	per hour	66.00	10%
Community	Partial Cost	•	33.00	10%
Concession Darling Square Library	Partial Cost	per nour	18.00	10%
Available during library opening hours only. Room Hire - Level 1				
Idea Space - Half - Commercial	Market	per hour	56.00	10%
Idea Space - Half - Community Groups	Partial Cost	per hour	28.00	10%
Idea Space - Half - Concession	Partial Cost	per hour	18.00	10%
Idea Space - Full - Commercial	Market	per hour	98.00	10%
Idea Space - Full - Community Groups	Partial Cost	•	49.00	10%
Idea Space - Full - Concession	Partial Cost	per hour	30.00	10%
Additional Charges				
Additional Charges Security - quoted upon request	Market	per booking	Fee + GST	10%
AV Technician- quoted upon request, minimum 3 hours	Market	per booking	Fee + GST	10%
Cleaning Fee - applied if additional cleaning required (recovery of the City's costs)	Full Cost	per clean	Fee + GST	10%
Damage to equipment/furniture (recovery of the City's costs)	Full Cost	per repair	Fee + GST	10%

DRAFT SCHEDULE OF FEES	& CHARG	ES 2023/2024		
Description	Pricing	Unit of	\$ Fee	GST
	Code	Measure		
COMMUNITY CENTRES				
SURRY HILLS LIBRARY & COMMUNITY CENTRE				
Function Room Hire				
Standard Rate (8am - 5pm)	Market	per hour	57.00	10%
Local Community / Not for Profit Organisations (8am - 5pm)	Partial Cost	per hour	28.50	10%
Standard Rate (Sunday-Wednesday, 5pm-midnight)	Market	per hour	112.00	10%
Local Community / Not for Profit Organisations	Partial Cost	per hour	28.50	10%
(Sunday-Wednesday, 5pm-midnight)				
Standard Rate (Thursday-Saturday, 5pm-midnight)	Market	per hour	224.00	10%
Local Community / Not for Profit Organisations	Partial Cost	per hour	57.00	10%
(Thursday-Saturday, 5pm-midnight)				
Commercial Bookings - Bump In/Out	Market	per hour	33.50	10%
Security - quoted upon request	Market	per officer	Fee + GST	10%
		per hour		
RECREATION / COMMUNITY CENTRES				
REDFERN COMMUNITY CENTRE				
Centre Hire				
Community Rate - all spaces - on application	Partial Cost	per hour	0.00 -	10%
(conditions apply)			32.00	
Meeting / Activity Room / Kitchen				
Standard	Partial Cost	per hour	35.00	10%
Performance Space / Youth Space				
Standard	Partial Cost	per hour	59.00	10%
Studio Equipment				
Small equipment hire is available to community and				
concession card holders only.				
Small Equipment (amps, mics, etc) community rate	Partial Cost	per day	0.00 -	10%
, , , ,			32.00	
Studio Use				
Community Groups Studio use	Partial Cost	per hour	0.00 -	10%
, .		•	32.00	
Standard Studio use (commercial/government)	Partial Cost	per hour	58.50	10%
Studio Operator - Senior	Full Cost	per hour	78.50	10%
Studio Operator - Basic	Full Cost	per hour	52.00	10%
Additional Venue Hire Costs				
Additional Staffing	Full Cost	each	Fee + GST	10%

DRAFT SCHEDULE OF FEES	& CHARG	ES 2023/20	24	
Description	Delaine	llmit of	¢ Г	ССТ
Description	Pricing	Unit of	\$ Fee	GST
DECREATION / COMMUNITY CENTRES	Code	Measure		
RECREATION / COMMUNITY CENTRES				
ULTIMO COMMUNITY CENTRE				
Court Hire - Community	D (1.10)		00.00	400/
Indoor 3/4 Court - Basketball / Netball / Badminton / Pickleball / Volleyball	Partial Cost		32.00	10%
Outdoor full court	Partial Cost	•	20.50	10%
Casual Court Use	Partial Cost	per person, per hire	0.00 - 7.00	10%
Table Tennis table hire	Partial Cost	per hour	0.00 - 15.00	10%
Court Hire - Standard				
Indoor 3/4 Court - Basketball / Netball / Badminton / Pickleball / Volleyball	Market	per hour	46.00	10%
Outdoor full court	Market	per hour	29.00	10%
Casual Court use	Market	per person, per hour	0.00 - 7.00	10%
Table Tennis table hire	Market	per hour	0.00 - 15.00	10%
Sports Competition		po	0.00	
Sports Competition	Market	per comp	588.00	10%
Sports Competition - Weekly Fee	Market	per week	59.00	10%
Venue Hire		pooo	00.00	
Community/Not for Profit groups - a 50% discount applies to the standard hire fee. Further discounts may be available to community groups on application only (conditions apply)				
Other Event Court Hire				
Other Event Court Hire - Indoor Court	Market	per hour	122.00	10%
Other Event Court Hire - Court Peak (12.00pm-2.00pm and 6.00pm-8.00pm Monday to Thursday)	Full Cost	per hour	255.00	10%
Other Event Court Hire - Outdoor Court	Market	per hour	91.50	10%
Art/ Craft Room - Group hire rate		•		
Standard Rate	Market	per hour	42.50	10%
Littlebridge Hall Hire		•		
Standard Rate	Market	per hour	72.50	10%
Seminar Rooms 1 & 2		•		
Standard Rate	Market	per hour	50.00	10%
Courtyard - Area 1 or Area 2		•		
Area 1 and Area 2 can be hired separately or together. If both are hired together the fee is doubled.				
Standard Rate	Market	per area, per hour	42.00	10%
Equipment Hire and Sales				
Equipment Hire	Partial Cost	each	0.00 - 200.00	10%
Equipment and Materials Sales (at market rate) Additional Venue Hire Costs	Market	per item	Fee + GST	10%
Additional Staffing	Full Cost	each	Fee + GST	10%

DRAFT SCHEDULE OF FEES	& CHARG	ES 2023/2	024	
Description	Pricing	Unit of	\$ Fee	GST
	Code	Measure		
RECREATION / COMMUNITY CENTRES				
PYRMONT COMMUNITY CENTRE				
For gymnasium fees, up to a 30% discount off standard rates may				
apply for specific marketing initiatives. Further discounts off standard rates may be offered on application.				
Gymnasium - Standard				
6 month membership	Market	each	350.00	10%
3 month membership	Market	each	202.00	10%
1 month membership	Market	each	86.50	10%
10 visit pass	Market	each	122.00	10%
Casual visit	Market	each	15.50	10%
Gymnasium - Community	Warket	Cacii	10.50	1070
6 month membership	Partial Cost	each	104.00	10%
3 month membership	Partial Cost		60.00	10%
1 month membership	Partial Cost		26.00	10%
10 visit pass	Partial Cost		43.50	10%
Casual visit	Partial Cost		4.90	10%
Other Gymnasium Fees				.070
Fitness Assessment and Fitness Program	Partial Cost	each	0.00 - 55.00	10%
Court Hire - Standard				
Maybanke Outdoor Full Court	Market	per hour	29.00	10%
Venue Hire				
Community/Not for Profit groups - a 50% discount applies to				
the standard hire fee. Further discounts may be available to				
community groups on application only (conditions apply)				
Community Hall (Ground Floor)				
Standard Rate	Market	per hour	59.00	10%
Community Room 1 (Ground Floor)				
Standard Rate	Market	per hour	35.00	10%
Community Room 2 (Upstairs)				
Standard Rate	Market	per hour	50.00	10%
Community Room 3 (Upstairs)				
Standard Rate	Market	per hour	25.50	10%
Additional Venue Hire Costs				
Additional Staffing	Full Cost	each	Fee + GST	10%
Equipment Hire & Sales				
Equipment Hire	Partial Cost		0.00 - 60.00	10%
Equipment and Materials Sales (at market rate)	Market	each	Fee + GST	10%

DRAFT SCHEDULE OF FEES	& CHARG	ES 2023/202	24	
Description	Pricing	Unit of	\$ Fee	GST
Description	Code	Measure	ΨΙΟ	001
RECREATION / COMMUNITY CENTRES				
JUANITA NIELSEN CENTRE				
For gymnasium fees, up to a 30% discount off standard rates may apply for specific marketing initiatives. Further discounts off				
standard rates may be offered on application.				
Gymnasium - Standard				
6 month membership	Market	per person	350.00	10%
3 month membership	Market	per person	202.00	10%
1 month membership	Market	per person	86.50	10%
10 Visit Pass	Market	per person	122.00	10%
Casual visit	Market	per visit	15.50	10%
Gymnasium - Community				
6 month membership	Partial Cost	per person	104.00	10%
3 month membership	Partial Cost	per person	60.00	10%
1 month membership	Partial Cost	-	26.00	10%
10 Visit Pass	Partial Cost		43.50	10%
Casual visit	Partial Cost		4.90	10%
Equipment Hire and Sales		•		
Equipment Hire	Partial Cost	each	0.00 - 60.00	10%
Equipment and Materials Sales (at market rates)	Market	each	Fee + GST	10%
Venue Hire				
Community/Not for Profit groups - a 50% discount applies to the standard hire fee. Further discounts may be available to community groups on application only (conditions apply)				
Community Hall/Community Room 1/OSHC Room	Partial Cost	ner hour	59.00	10%
Community Room 2	Partial Cost	•	25.50	10%
Consultation Room	Partial Cost	•	33.00	10%
		•	81.00	10%
Consultation Room 1/2 Day rate (4 hrs)	Partial Cost	per half day		
Consultation Room Full Day rate (8 hrs)	Partial Cost	per day	111.00	10%
Additional Charges	Manhad		F 00T	400/
Cleaning Fee	Market	per booking	Fee + GST	10%
Security Fee - quoted upon request	Market	per booking	Fee + GST	10%
Room set up - quoted upon request	Market	per booking	Fee + GST	10%
Commercial Kitchen surcharge (fee + 25%)	Market	per booking	Fee + GST	10%
Weddings surcharge (fee + 10%)	Market	per booking	Fee + GST	10%
Day rate discount of 10% may be offered on application				
Additional Venue Hire Costs				
Additional Staffing	Full Cost	per hour	Fee + GST	10%
Other Gymnasium Fees				
Fitness Assessment and Fitness Program	Partial Cost	each	0.00 -55.00	10%
Gymnasium - Off peak restricted hours				
6 month membership	Partial Cost	per person	174.00	10%
3 month membership	Partial Cost	per person	101.50	10%
1 month membership	Partial Cost	per person	43.00	10%

DRAFT SCHEDULE OF FEES	& CHARG	ES 2023/20	24	
Description	Pricing Code	Unit of Measure	\$ Fee	GST
RECREATION / COMMUNITY CENTRES	-	-		
KING GEORGE V RECREATION CENTRE				
For gymnasium fees, up to a 30% discount off standard rates may				
apply for specific marketing initiatives. Further discounts off standard rates may be offered on application.				
Gymnasium - Standard				
Ezypay - 12 month (52 weeks)	Partial Cost	per fortnight	38.00	10%
12 month membership	Market	each	800.00	10%
6 month membership	Market	each	430.00	10%
3 month membership	Market	each	230.00	10%
Ezypay - non-contract	Market	per fortnight	47.00	10%
20 visit pass	Market	each	290.00	10%
Casual visit	Market	each	17.00	10%
7 day pass	Market	each	41.00	10%
Gymnasium - Community				
12 month membership	Partial Cost	each	200.00	10%
Ezypay - non-contract	Partial Cost	per fortnight	14.50	10%
6 month membership	Partial Cost	each	104.00	10%
Casual visit	Partial Cost	each	4.90	10%
20 visit pass	Partial Cost	each	90.00	10%
7 day pass	Partial Cost	each	12.00	10%
3 month membership	Partial Cost	each	60.00	10%
Other Gymnasium Fees				
Personal Trainer/Medical Practitioner Fee - Individual	Market	per fortnight	360.00	10%
Introductory Offer - first 3 visits (within 14 days of first visit)	Zero	each	0.00	10%
Membership Cancellation fee - as per terms & conditions	Partial Cost	each	Fee + GST	10%
Off-Peak Group Gym Hire (minimum 15 persons)	Market	per person	9.90	10%
Court Hire - Standard				
Community/Not for Profit Organisation/Social Enterprise - a 50%				
discount applies to standard hire fees. Further discounts may be				
available to community groups on application only (conditions apply).				
	Manlant		00.00	400/
Indoor full court	Market	per hour	83.00	10%
Outdoor full court - Futsal Casual court use	Market Market	per hour	62.00	10%
Casual court use	Market	per person, per hour	0.00 - 7.00	10%
Other Event Court Hire - Indoor Court	Market	per hour	128.00	10%
Other Event Court Hire - Court Peak (11.30am - 2.30pm &	Full Cost	per hour	255.00	10%
5.30pm - 10.30pm Mon to Fri, 9.00am - 1.00pm Sat)	1 dii 000t	por mour	200.00	1070
Other Event Court Hire - Outdoor Court	Market	per hour	92.00	10%
Sports Competitions		•		
Senior Teams (Standard 16 Week Competition Entry Fee)	Market	per comp	1,450.00	10%
Venue Hire				
Community Room - Standard	Market	per hour	58.00	10%
Community Room - Community Group	Partial Cost	per hour	29.00	10%
Fitness Centre Exercise Floor - Standard	Market	per hour	78.00	10%
Fitness Centre Exercise Floor - Community Group	Market	per hour	39.00	10%
Additional Venue Hire Costs				
Additional Staffing	Full Cost	each	Fee + GST	10%
Equipment Hire and Sales				
Shower use (non program users)	Partial Cost	per use	0.00 - 3.00	10%
Equipment Hire	Partial Cost		0.00 - 60.00	10%
Equipment and Materials Sales (at market rates)	Market	per Item	Fee + GST	10%

DRAFT SCHEDULE OF FEES	& CHARG	ES 2023/202	24	
Description	Pricing	Unit of	\$ Fee	GST
FILMING AND EVENTS AT COMMUNITY FACILITIES	Code	Measure		
COMMERCIAL FILMING/PHOTOSHOOTS				
Additional venue hire rates apply. Refer to required facility for				
applicable rates				
Recreation, Activity and Community Centre Filming Charges				
Application Fee	Legislative	per booking	300.00	0%
Site Inspection Fee	Full Cost	per booking	150.00	0%
Late Application Fee	Full Cost	per booking	1,200.00	0%
ADDITIONAL CHARGES AT COMMUNITY FACILITIES				
ADDITIONAL CHARGES				
Promotional and Advertising Events at Community Facilities				
Application Fee - commercial and private users	Full Cost	per event	225.00	10%
Site Inspection Fee	Full Cost	per booking	170.00	10%
Late Application Fee	Full Cost	per booking	1,060.00	10%
Additional Venue Hire Costs at all Community Facilities				
Applies to all centres				
Staffing out of hours	Full Cost	each	Fee + GST	10%
Elections - Election Day surcharge (charged in addition to the applicable daily rate)	Full Cost	per election	1,350.00	10%

DRAFT SCHEDULE OF FEES	S & CHARG	ES 2023/2024		
Description	Pricing Code	Unit of Measure	\$ Fee	GST
CITY LEISURE FACILITIES				
Definitions related to City Leisure Facilities fees and charge	s can be found a	at Appendix 3.		
INDOOR AQUATIC FACILITIES				
Cook & Phillip Park Pool, lan Thorpe Aquatic Centre and				
Gunyama Park Aquatic & Recreation Centre				
Pool Entry				
Casual Entry				
Adults	Market	each	8.50	10%
Concession	Partial Cost	each	6.40	10%
Families				
Family (2 adult, 2 children)	Market	per group	22.50	10%
Additional family member - adult	Market	each	8.50	10%
Additional family member - child	Market	each	6.40	10%
Swim/Steam/Sauna				
Adult	Market	each	16.50	10%
Concession	Partial Cost	each	12.40	10%
Swim/Steam/Sauna Multi Visit Pass (10 visit)				
Adult	Market	per pass	148.50	10%
Concession	Partial Cost	per pass	111.40	10%
Spectator				
All ages	Partial Cost	each	4.00	10%
City Access Card				
Aquatic	Partial Cost		2.00	10%
Multi Visit Pass (10 Visit)	Partial Cost		20.00	10%
Hydro Class	Partial Cost		4.00	10%
Swimming Club	Partial Cost		2.00	10%
Gym	Partial Cost		5.50	10%
Fitness Class	Partial Cost		5.50	10%
Swimming Lesson	Partial Cost	each	4.00	0%
360 Go (Multi Visit Passes 20 visit)				
Adult	Market	per pass	138.00	10%
Concession	Partial Cost	per pass	104.00	10%
360 Family Package				
Standard		per fortnight	102.00	10%
Concession	Partial Cost	per fortnight	76.50	10%
360 Pro Swim only Membership				
Unlimited swimming only				
Joining Fee	Partial Cost		54.00	10%
Joining Fee (Concession)	Partial Cost		40.50	10%
Adult	Market	per fortnight	39.00	10%
Concession	Partial Cost	per fortnight	29.20	10%
Other Fees				
Course - Provide First Aid	Market	each	117.00	10%
Course - Provide CPR	Market	each	60.00	10%
Card/Band Replacement	Partial Cost	each	13.00	10%
Schools (plus Lane Hire)				
DEC program LGA public schools only (no lane hire)	Partial Cost		2.00	10%
Teacher supervised lesson	Partial Cost		4.80	10%
Centre supervised lesson	Partial Cost	each	9.30	10%

DRAFT SCHEDULE OF FEES 8	CHARG	ES 2023/2024		
Description	Pricing Code	Unit of Measure	\$ Fee	GST
CITY LEISURE FACILITIES	Oouc	Measure		
Definitions related to City Leisure Facilities fees and charges ca	an be found a	nt Appendix 3.		
INDOOR AQUATIC FACILITIES		• •		
Cook & Phillip Park Pool, lan Thorpe Aquatic Centre and				
Gunyama Park Aquatic & Recreation Centre				
Lane Hire - Community (plus pool entry)				
25 metre	Partial Cost	per lane/hr	15.00	10%
50 metre	Partial Cost	per lane/hr	21.50	10%
Carnival Booking Fee (refundable) - maximum 6 lanes	Security Deposit	per booking	271.50	0%
Lane Hire - Commercial (plus pool entry)				
25 metre	Partial Cost	per lane/hr	21.50	10%
50 metre	Partial Cost	per lane/hr	43.50	10%
Program Pool (part of)	Partial Cost	per lane/hr	50.50	10%
Hydrotherapy Pool	Partial Cost	per hr	238.00	10%
Aquatic Programs				
Aquarobics classes	Market	per class	21.30	10%
Aquarobics Seniors	Market	per class	15.90	10%
Aquarobic Multi (10 visit pass)	Partial Cost	per pass	191.70	10%
Aquarobic Concession Multi (10 visit pass)	Partial Cost	per pass	143.70	10%
Aqua Natal (2 sessions per week x 8 weeks)	Market	each	225.00	10%
Aqua Natal - Non Members (2 sessions per week x 8 weeks)	Market	each	281.50	10%
Hydrotherapy (Aquatic Therapy) Classes				
Adult	Partial Cost	per 45 mins	20.80	10%
Concession		per 45 mins	15.60	10%
Exercise Physiologist Services		•		
NDIS - Exercise Physiologist	Partial Cost	per 60 mins	161.00	10%
NDIS - Personal Training		per 60 mins	60.50	10%
Department of Veterans Affairs		per 60 mins	70.00	10%
Chronic Disease GP Management Plans and		per 60 mins	58.00	10%
Team Care Arrangements Program				
Private Session via Care Plans	Partial Cost	per 60 mins	88.50	10%
Workcover	Partial Cost	per 60 mins	117.00	10%
Private Session via Private Health Insurance	Partial Cost	per 60 mins	88.50	10%
Lockers (2 hours)				
Small	Market	per locker	2.00	10%
Large	Market	per locker	3.00	10%
Learn to Swim (Direct Debit and up-front payment options)				
1st child	Market	per fortnight	43.50	0%
2nd child	Partial Cost	per fortnight	41.00	0%
3rd child		per fortnight	39.00	0%
Private Lessons		-		
Individual	Market	per 30 mins	60.00	0%
Double Private	Market	per 30 mins	87.50	0%
Swim Champs		per 30 mins	8.50	0%
•		-		

DRAFT SCHEDULE OF FEES	& CHARG	ES 2023/202	4	
Description	Dulain	llmit of	6 F	COT
Description	Pricing Code	Unit of Measure	\$ Fee	GST
CITY LEISURE FACILITIES				
Definitions related to City Leisure Facilities fees and charges c	an be found a	at Appendix 3.		
INDOOR AQUATIC FACILITIES				
Cook & Phillip Park Pool, lan Thorpe Aquatic Centre and				
Gunyama Park Aquatic & Recreation Centre				
Squads				
Casual Squad	Market	per hr	17.50	10%
Junior Dolphins	Market	per fortnight	51.00	10%
Swimfit	Market	per entry	17.50	10%
Squad Fees - offered as fortnightly				
Bronze (minimum 2 sessions per week)	Market	per fortnight	66.50	10%
Silver (minimum 4 sessions per week)	Market	per fortnight	81.00	10%
Gold (minimum 6 sessions per week)	Market	per fortnight	88.50	10%
Platinum Squad (minimum 6 sessions per week)	Market	per fortnight	90.00	10%
Blue Squad (minimum 4 sessions per week)	Market	per fortnight	50.00	10%
360 Pro Health & Fitness Memberships				
Discounts may apply for specific promotions or campaigns				
Membership Packages				
Joining Fees (includes assessment and exercise program)				
Joining Fee	Partial Cost	each	54.00	10%
Joining Fee (Concession)	Partial Cost	each	40.50	10%
Standard Package				
Standard Package - Flexi Term	Market	per fortnight	62.50	10%
12 Plus + Package	Market	per fortnight	47.00	10%
Teen Gym				
Fee	Partial Cost	per fortnight	29.50	10%
Concession Package				
Fee	Partial Cost	per fortnight	40.50	10%
Corporate Package				
Rates are negotiated based on maintaining a minimum number of memberships or casual attendances	Market	per fortnight	Fee + GST	10%
Health and Fitness				
Casual	Market	each	24.00	10%
Concession	Market	each	18.00	10%
Personal Training				
Single Session (60 mins)	Market	each	106.00	10%
Personal Training Multi Visit Passes				
Single Session (60 mins x 6 pack)	Market	per pass	572.00	10%
Personal Training Package (Direct Debit membership)				
1 Session per week (60 mins)	Market	per fortnight	169.50	10%
2 Sessions per week (60 mins)	Market	per fortnight	305.00	10%
Fitness Programs				
12 weeks (24 sessions) - Member	Market	each	361.00	10%
12 weeks (24 sessions) - non-member	Market	each	482.00	10%
Creche				
Members	Partial Cost	per hour	5.40	10%
Non-members	Partial Cost	-	9.80	10%
Sports Hall		•		
Casual adult	Market	each	8.80	10%
Casual Concession	Partial Cost		6.60	10%

Description Pricing Unit of Code Measure CITY LEISURE FACILITIES Definitions related to City Leisure Facilities fees and charges can be found at Appendix 3. INDOOR AQUATIC FACILITIES Cook & Phillip Park Pool, Ian Thorpe Aquatic Centre and Gunyama Park Aquatic & Recreation Centre Match Fees, including player registration (up to 15 players) Soccer Netball Narket each 976.00 106
Code Measure CITY LEISURE FACILITIES Definitions related to City Leisure Facilities fees and charges can be found at Appendix 3. INDOOR AQUATIC FACILITIES Cook & Phillip Park Pool, Ian Thorpe Aquatic Centre and Gunyama Park Aquatic & Recreation Centre Match Fees, including player registration (up to 15 players) Soccer Market each 976.00 106
CITY LEISURE FACILITIES Definitions related to City Leisure Facilities fees and charges can be found at Appendix 3. INDOOR AQUATIC FACILITIES Cook & Phillip Park Pool, Ian Thorpe Aquatic Centre and Gunyama Park Aquatic & Recreation Centre Match Fees, including player registration (up to 15 players) Soccer Market each 976.00 106
Definitions related to City Leisure Facilities fees and charges can be found at Appendix 3. INDOOR AQUATIC FACILITIES Cook & Phillip Park Pool, Ian Thorpe Aquatic Centre and Gunyama Park Aquatic & Recreation Centre Match Fees, including player registration (up to 15 players) Soccer Market each 976.00 106
INDOOR AQUATIC FACILITIES Cook & Phillip Park Pool, Ian Thorpe Aquatic Centre and Gunyama Park Aquatic & Recreation Centre Match Fees, including player registration (up to 15 players) Soccer Market each 976.00 100
Cook & Phillip Park Pool, Ian Thorpe Aquatic Centre and Gunyama Park Aquatic & Recreation Centre Match Fees, including player registration (up to 15 players) Soccer Market each 976.00 106
Gunyama Park Aquatic & Recreation Centre Match Fees, including player registration (up to 15 players) Soccer Market each 976.00 10
Match Fees, including player registration (up to 15 players) Soccer Market each 976.00 100
Soccer Market each 976.00 10 ^o
Volleyball Market each 976.00 10 ^o
Mixed Basketball Market each 976.00 10 ^o
Men's Basketball Market each 976.00 10 ^o
Court Hire
Full Court Market per hr or part 47.50 10 ^o
Half Court Market per hr or part 24.00 10 ^o
Meeting Room Hire (Ian Thorpe Aquatic Centre only)
The meeting room has a maximum capacity of eight.
Audio-visual facilities are not included in the hire fee.
Community Rate Partial Cost per hr 18.00 10 ^o
Commercial Rate Partial Cost per hr 36.50 10 ^o
Birthday Parties
Catered (includes entry for supervising adult) Partial Cost per person 43.50 10
Non Catered (includes entry for supervising adult) Partial Cost per person 27.00 10 ^o
Car Parking (lan Thorpe Aquatic)
Lost Card Fee Partial Cost each 52.00 10 ^o
1/2 hr - 1 hr Partial Cost per 1/2 hr 3.40 10 ⁴
1 hr - 1.5 hrs Partial Cost per 1/2 hr 4.65 10 ^o
1.5 hrs - 2 hrs Partial Cost per 1/2 hr 7.70 10 ^o
2 hrs - 2.5 hrs Partial Cost per 1/2 hr 13.30 10 ^o
2.5 hrs - 3 hrs Partial Cost per 1/2 hr 15.90 10 ^o
3 hrs - 3.5 hrs Partial Cost per 1/2 hr 18.60 10 ^o
All Day Rate Partial Cost per day 53.00 10 ^o
Car Parking (Gunyama Park Aquatic & Recreation)
Paying customers of the centre are entitled to a 40% discount on Partial Cost per visit Fee + GST 10°
their parking meter costs when parking at designated meters
Commercial Filming
Filming charges apply as per Filming on Council Streets, Parks and Open Space
Additional Venue Hire Rates - by negotiation Market per hour Fee 0°
Booking Cancellation Fee - Less than 7 days prior to booking - Market per hour Fee + GST 10 ^o
100% of hire fee
Booking Cancellation Fee - More than 7 days prior to booking - Zero per hour Fee + GST 10 ^o
no cancellation fee

DRAFT SCHEDULE OF FEE	ES & CHARG	ES 2023/2024	4	
Description	Pricing	Unit of	\$ Fee	GST
	Code	Measure		
CITY LEISURE FACILITIES				
Definitions related to City Leisure Facilities fees and charg	ges can be found a	at Appendix 3.		
OUTDOOR AQUATIC FACILITIES				
Andrew (Boy) Charlton Pool, Prince Alfred Park Pool and Victoria Park Pool				
Pool Entry				
Casual Entry				
Adult	Market	each	7.50	10%
Concession	Partial Cost		5.40	10%
Families	r drudi Goot	04011	0.10	1070
Family (2 Adults/2 Children)	Partial Cost	each	21.30	10%
Additional Family Member - adult	Partial Cost		7.50	10%
Additional Family Member - concession	Partial Cost	each	5.40	10%
City Access Card				
Aquatic	Partial Cost	each	2.00	10%
Multi Visit Pass (10 Visit)	Partial Cost	per pass	20.00	10%
Swimming Club	Partial Cost		2.00	10%
Gym	Partial Cost	each	5.50	10%
Fitness Class	Partial Cost	each	5.50	10%
Swimming Lesson	Partial Cost	each	4.00	0%
Spectator				
All ages	Partial Cost	each	4.00	10%
360 Go (Multi-Visit Passes - 20 visit)				
Adult	Market	each	120.00	10%
Concession	Partial Cost	each	90.00	10%
360 Family Package				
Standard	Partial Cost	per fortnight	102.00	10%
Concession		per fortnight	76.50	10%
360 Active Swim only Membership				
Unlimited access to all outdoor swimming pools (swim only)				
Joining Fee	Partial Cost	each	54.00	10%
Joining Fee Concession	Partial Cost	each	40.50	10%
Adult	Partial Cost	each /	25.00	10%
		per fortnight		
Concession	Partial Cost	each /	18.70	10%
		per fortnight		
Schools (plus Lane Hire)				
DEC program LGA public schools only (no lane hire)	Partial Cost		2.00	10%
Teacher Supervised Lesson	Partial Cost		4.80	10%
Instructor Supervised Lesson	Partial Cost	each	9.30	10%
Lane Hire (plus entry fee)				
Community		per lane / hr	21.80	10%
Commercial		per lane / hr	43.50	10%
Carnival Booking Fee (refundable) - maximum 6 lanes	Security Deposit	per booking	262.50	0%
Aquatic Programs				
Aquarobics classes	Market	per class	21.30	10%
Aquarobic Multi (10 visit pass)	Market	per pass	191.70	10%
Aquarobic Concession Multi (10 visit pass)	Market	per class	143.70	10%
Learn to Swim				
1st Child	Market	per fortnight	43.50	0%
2nd Child		per fortnight	41.00	0%
3rd Child		per fortnight	39.00	0%
Private Lesson - Individual	Market	per 30 min	60.00	0%

DRAFT SCHEDULE OF FEES	& CHARG	ES 2023/2024		
Description	Pricing Code	Unit of Measure	\$ Fee	GST
CITY LEISURE FACILITIES				
Definitions related to City Leisure Facilities fees and charges of	an be found a	at Appendix 3.		
OUTDOOR AQUATIC FACILITIES				
Andrew (Boy) Charlton Pool, Prince Alfred Park Pool and				
Victoria Park Pool				
Swim Squad				
Swim Squad Casual	Market	each	17.50	10%
Biathlon	Market	Cacii	17.50	10 70
Member	Market	each	23.40	10%
Non-Member	Market	each	27.50	10%
360 Active Health & Fitness Memberships	Warket	Caon	27.00	1070
Discounts may apply for specific promotions or campaigns				
360 Active Health & Fitness Membership Packages				
Joining Fee (includes assessment and exercise program)	Partial Cost	each	54.00	10%
Joining Fee Concession	Partial Cost		40.50	10%
Adult	Market	per fortnight	44.50	10%
Concession		per fortnight	33.30	10%
Adult 12 Plus + Package	Market	per fortnight	33.00	10%
Health & Fitness		poo.ug	00.00	
Casual				
Adult	Market	each	21.00	10%
Concession	Partial Cost		15.70	10%
Personal Training				
Single Session (60 mins)	Market	each	106.00	10%
Personal Training Multi Visit Passes				
Single Session (60 mins x 10 pack)	Market	per pass	954.00	10%
Personal Training Package (Direct Debit membership)				
1 Session per week (60 mins)	Market	per fortnight	169.50	10%
2 Sessions per week (60 mins)	Market	per fortnight	305.00	10%
Fitness Programs				
12 weeks (24 sessions) - Member	Market	each	360.50	10%
12 weeks (24 sessions) - Non-Member	Market	each	481.50	10%
Creche				
Members	Partial Cost	per hour	3.00	10%
Non-Members	Partial Cost	per hour	5.70	10%
Room Hire				
Community Rate	Partial Cost	per hour	40.50	10%
Half day (1-4 hrs)	Partial Cost	per half day	658.00	10%
Full day (4-8 hrs)	Partial Cost	per day	976.00	10%
Lockers (2 hours)				
Small	Partial Cost	per locker	2.00	10%
Large	Partial Cost	per locker	3.00	10%
Birthday Parties				
Catered (includes entry for supervising adult)	Partial Cost	per person	43.50	10%
Non Catered (includes entry for supervising adult)	Partial Cost	per person	27.00	10%
Other Fees				
Card/Band replacement	Partial Cost	each	13.00	10%
Swim Certificate	Partial Cost	each	27.50	10%
Commercial Filming/ Photo shoots Filming charges apply as per Filming on Council Streets, Parks				
and Open Space				
Additional Venue Hire Rates by negotiation	Market	per hour	Fee	0%

DRAFT SCHEDULE OF FEES 8	& CHARG	ES 2023/2024		
Description	Pricing	Unit of	\$ Fee	GST
CITY I FIGURE FACILITIES	Code	Measure		
CITY LEISURE FACILITIES	on he found a	of Annondiv 2		
Definitions related to City Leisure Facilities fees and charges ca RUSHCUTTERS BAY PARK TENNIS COURTS & KIOSK	an be lound a	н Арренаіх З.		
Casual Court Hire				
Day				
Adult	Partial Cost	ner hour	28.50	10%
Concession	Partial Cost	-	21.30	10%
City Access Card Holder	Partial Cost	-	7.50	10%
Evening, Weekend, Public Holidays	i urtiai ooot	por modi	7.00	1070
Adult	Partial Cost	per hour	35.00	10%
Concession	Partial Cost	-	26.00	10%
City Access Card Holder	Partial Cost	•	7.50	10%
Bartley Room		•		
Community Room (minimum booking 3 hours)	Partial Cost	per hour	27.50	10%
Commercial Hire	Market	per hour	51.00	10%
Refundable Bond	Security	each	57.50	0%
	Deposit			
Daily Rate (8 hours)	Market	per day	207.00	10%
Daily Rate Community (8 hours)	Partial Cost	per day	150.50	10%
BRINGE ALERED BARK TENNIO COURTO				
PRINCE ALFRED PARK TENNIS COURTS Casual Court Hire				
Discounts may apply for memberships and promotions				
Day				
Adult	Partial Cost	ner hour	28.50	10%
Concession	Partial Cost	-	21.30	10%
City Access Card Holder	Partial Cost	•	7.50	10%
Evening, Weekend, Public Holidays	i artiai 003t	per nour	7.50	10 70
Adult	Partial Cost	ner hour	35.00	10%
Concession	Partial Cost	-	26.00	10%
City Access Card Holder	Partial Cost	-	7.50	10%
Coronation Centre Community Room	i urtiai ooot	por modi	7.00	1070
Community Group	Partial Cost	per hour	41.00	10%
Commercial Hire	Partial Cost	•	79.00	10%
		•		
ALEXANDRIA PARK TENNIS COURTS				
Casual Court Hire				
Day				
Adult	Partial Cost	-	28.50	10%
Concession	Partial Cost	-	21.30	10%
City Access Card Holder	Partial Cost	per hour	7.50	10%
Evening, Weekend, Public Holidays	D (1.10)		05.00	400/
Adult	Partial Cost		35.00	10%
Concession	Partial Cost	-	26.00	10%
City Access Card Holder	Partial Cost	per nour	7.50	10%

DRAFT SCHEDULE OF FEES 8	& CHARG	ES 2023/2024		
Description	Pricing	Unit of	\$ Fee	GST
OLTY I FIGURE FACILITIES	Code	Measure		
CITY LEISURE FACILITIES Definitions related to City Leisure Facilities fees and charges ca	n ha faund a	ot Annondiv 2		
BEACONSFIELD PARK TENNIS COURTS	an be round a	н Аррениіх з.		
Casual Court Hire				
Day				
Adult	Partial Cost	per hour	28.50	10%
Concession	Partial Cost	per hour	21.30	10%
City Access Card Holder	Partial Cost	per hour	7.50	10%
Evening, Weekend, Public Holidays				
Adult	Partial Cost		35.00	10%
Concession	Partial Cost		26.00	10%
City Access Card Holder	Partial Cost	per hour	7.50	10%
ST JAMES PARK TENNIS COURTS				
Casual Court Hire				
Day				
Adult	Partial Cost	per hour	28.50	10%
Concession	Partial Cost	per hour	21.30	10%
City Access Card Holder	Partial Cost	per hour	7.50	10%
Evening, Weekend, Public Holidays				
Adult	Partial Cost	-	35.00	10%
Concession	Partial Cost	•	26.00	10%
City Access Card Holder	Partial Cost	per hour	7.50	10%
TURRUWUL PARK TENNIS COURTS				
Casual Court Hire				
Day				
Adult	Partial Cost	per hour	28.50	10%
Concession	Partial Cost		21.30	10%
City Access Card Holder	Partial Cost	per hour	7.50	10%
Evening, Weekend, Public Holidays				
Adult	Partial Cost	per hour	35.00	10%
Concession	Partial Cost	per hour	26.00	10%
City Access Card Holder	Partial Cost	per hour	7.50	10%
CYCLING				
Cycling Programs				
Adult Cycling/Bike Maintenance Course	Partial Cost	per person	25.00	10%
Guided Rides Program	Partial Cost	• •	20.00	10%
T-shirts - Adult	Partial Cost		30.00	10%
T-shirts - Children	Partial Cost	-	20.00	10%
Bike Hire Charge at cycling events	Partial Cost	•	20.00	10%
		-		

DRAFT SCHEDULE OF FEES 8	& CHARG	ES 2023/2024		
Description	Pricing Code	Unit of Measure	\$ Fee	GST
CITY LEISURE FACILITIES				
Definitions related to City Leisure Facilities fees and charges co	an be found a	at Appendix 3.		
PERRY PARK RECREATION CENTRE				
Basketball, netball, volleyball, futsal, badminton				
Court Hire				
Casual Entry				
(minimum: 30 minutes)				
Standard	Partial Cost	•	7.00	10%
City Access Card (Student)	Partial Cost		3.50	10%
Standard - 10 visit pass	Partial Cost	each	65.00	10%
Casual Court Hire - Full Court				
Standard	Market	per hour	83.70	10%
Concession	Partial Cost	•	62.40	10%
Court Hire Rate - Regular Booking	Partial Cost	per hour	75.30	10%
Casual Court Hire - Half Court				
Standard	Market	per hour	46.30	10%
Concession	Partial Cost	per hour	34.70	10%
Badminton Court Hire - Full Court				
Standard	Market	per hour	23.40	10%
Concession	Partial Cost	per hour	17.50	10%
Futsal International Court Hire - Full Court Both a hire fee and a set-up/pack down fee apply				
Standard	Market	per hour	167.40	10%
Set-up/pack-down	Market	per hour	Fee + GST	10%
Spectator seating relocation	Market	per hour	Fee + GST	10%
Event Hire Costs				
Full Courts - during sports competition time	Market	per hour per court	255.00	10%
Full Courts - Other	Market	per hour per court	128.00	10%
Additional Event / Booking Hire Costs				
Deposit (Refundable)	Security Deposit	per event	Fee	0%
Cleaning	Market	per event / booking	Fee + GST	10%
Advertising - internal hanging of banner (minimum 5 hours)	Market	per event	561.50	10%
Staff - minimum of 2 staff (outside of advertised opening times)	Full Cost	per hour	Fee + GST	10%
Equipment Hire	Partial Cost	each	0.60 - 25.00	10%
Showcourt seating - Set-up/pack-down fee	Market	per hour	Fee + GST	10%
City Run Programs		•		
Sports Competitions				
Senior	Market	per round per team	85.00	10%
Junior	Market	per round per team	76.50	10%
City Run Programs and Events		•		
Program / Event	Partial Cost	per session	Fee + GST	10%
Other	0000	,		. 5 / 0
Kiosk and merchandise				
Kiosk sales	Market	each	Fee + GST	10%
Merchandise sales	Market	each	Fee + GST	10%
	mantot	24011	. 55 . 561	10 /0

& CHAIC	GES 2023/202	4	
Drieina	Unit of	¢ Eac	GST
Code	Measure	р гее	GSI
Market	por hour	365.00	10%
iviai ket	per location		
Market		Fee + GST	10%
Zero	•	0.00	10%
Market	per month	Fee + GST	10%
Zero	per hour per location	0.00	10%
Market	per hour per location	770.00	10%
	•		
Zero	per hour per location	0.00	10%
	·		
Market	per day	5,400.00	10%
Zero	per occasion	0.00	10%
Full Cost	by quotation	Fee + GST	10%
Full Cost	by quotation	Fee + GST	10%
Market	per 12 hours per location	675.00	10%
Market	by negotiation	Fee + GST	10%
Market	per hour	770.00	10%
Market	per day	7,800.00	10%
Market	per hour per location	1,250.00	10%
Zero	per hour	0.00	10%
Market	per week	105.00	10%
Market	per week	520.00	10%
Market	per hour	57.00	10%
Market	per hour per person	78.00	10%
	Pricing Code Market Market Zero Market Zero Market Zero Full Cost Full Cost Market	Pricing Code Market per hour per location Market by negotiation Zero per hour per location Market per month per location Zero per hour per location Market per hour per location Market per hour per location Market per day Zero per occasion Full Cost by quotation Market per 12 hours per location Market per 12 hours per location Market per location Market per day Zero per occasion Full Cost by quotation Market per location Market per location Market per hour per location Market per hour per location Zero per hour Market per week per location Market per hour per person Market per hour	Pricing Code Measure Market per hour per location Market by negotiation Fee + GST Zero per hour per location Market per month per location Zero per hour per location Market per hour per location Market per hour per location Zero per hour per location Zero per hour per location Market per day 5,400.00 Zero per occasion 0.00 Full Cost by quotation Fee + GST Full Cost by quotation Fee + GST Market per 12 hours 675.00 per location Market per location Fee + GST Market per location Fee + GST Market per location Market per hour 770.00 Market per hour 770.00 Market per hour 770.00 Market per hour 1,250.00 Market per hour 0.00 Market per week 105.00 Market per week 520.00 Market per week 520.00 Market per hour 57.00

DRAFT SCHEDULE OF FEES	& CHAR	GES 2023/2024		
Description	Pricing	Unit of	\$ Fee	GST
	Code	Measure		
CIVIC SPACES / SPORTS FIELDS / PARKS				
ICONIC PARKS - HIRE CHARGES				
(Sports not permitted in Iconic Parks.				
See Appendix 2 for list of Iconic Parks)				
Promotional Events, Concerts, Festivals and				
One-Off Markets	N 4l 4		245.00	400/
Commercial and Private Users	Market	per hour per location	315.00	10%
Bump-in/out	Market	by negotiation	Fee + GST	10%
Registered NFP Organisations, Charities, Public Schools and Non-Commercial Community Applicants	Zero	per hour per location	0.00	10%
Non-commercial, informative or artistic installations	Zero	per hour	0.00	10%
Tron commercial, mormative of artistic metallations	2010	per location	0.00	1070
Free-standing ticket boxes/booths for community events	Market	per week	520.00	10%
,		per location		
On-Site Event Staff (Minimum 4 hour call out)	Market	per hour per person	57.00	10%
Large Scale Events		F F		
Defined as events which are commercial, fenced and ticketed, with attendees of 5,000 or more at any one time				
Bump-in/Bump-out fee	Market	per bump-in /	4,160.00	10%
- ap, - ap . a		bump-out day	.,	
Event Hire Day Fee	Market	per event day	2,600.00	10%
Commission on box office ticket sale receipts (calculated as a	Market	per occasion	Fee %	10%
flat percentage of receipts)		,		
Product Sampling				
Sampling as stand-alone activity or primary purpose	Market	per hour per location	770.00	10%
Rallies, Commemoration Services and Marches		,		
All User categories	Zero	per hour	0.00	10%
3		per location		
Iconic Parks - Additional Charges		·		
(all user categories & event types)				
Wedding Ceremonies, Proposals, and Other Ceremonies	Market	per 3 hour block	800.00	10%
Hyde Park North (surcharge to be applied to standard rate)	Market	per hour	520.00	10%
Overnight Holding Fee	Market	per 12 hours	530.00	10%
		per location		
Events using greater than 50% of the publicly available space on the site, or commercially ticketed/restricted	Market	by negotiation	Fee + GST	10%
Mobile Voluntary Services (MVS)	Zero	per occasion	0.00	10%
	-	1	0.00	

DRAFT SCHEDULE OF FEES	& CHAR	GES 2023/2024		
Description	Pricing Code	Unit of Measure	\$ Fee	GST
CIVIC SPACES / SPORTS FIELDS / PARKS				
NEIGHBOURHOOD PARKS - HIRE CHARGES				
(Sports not permitted in Neighbourhood Parks. See Appendix 2 for list of Neighbourhood Parks)				
Promotional Events, Concerts, Festivals and One-Off Markets				
Commercial and Private Users	Market	per hour per location	220.00	10%
Bump-in/out	Market	by negotiation	Fee + GST	10%
Registered NFP Organisations, Charities, Public Schools and Non-Commercial Community Applicants	Zero	per hour per location	0.00	10%
Non-commercial, informative or artistic installations	Zero	per hour per location	0.00	10%
Product Sampling				
Sampling as stand-alone activity or primary purpose	Market	per hour per location	770.00	10%
Rallies, Commemoration Services and Marches				
All User categories	Zero	per hour per location	0.00	10%
Neighbourhood Parks - Additional Charges				
(all user categories & event types)			440.00	400/
Wedding Ceremonies, Proposals and Other Ceremonies	Market	per 3 hour block	410.00	10%
Overnight Holding Fee	Market	per 12 hours per location	330.00	10%
Events using greater than 50% of the publicly available space on the site, or commercially ticketed/restricted	Market	by negotiation	Fee + GST	10%
Non-commercial, informative or artistic installations	Zero	per hour per location	0.00	10%
Mobile Voluntary Services (MVS)	Zero	per occasion	0.00	10%
On-Site Event Staff (Minimum 4 hour call out)	Market	per hour per person	57.00	10%
POCKET PARKS - HIRE CHARGES				
(Sports, Rallies etc not permitted in Pocket Parks. See Appendix 2 for list of Pocket Parks)				
Promotional Events, Concerts, Festivals and				
One-Off Markets	Market	by possistion	Foo L CST	10%
All User categories Pocket Parks - Additional Charges	Market	by negotiation	Fee + GST	10%
(all user categories & event types)				
Wedding and Other Ceremonies	Market	per 3 hour block	410.00	10%
Overnight Holding Fee	Market	by negotiation	Fee + GST	10%
Events using greater than 50% of the publicly available space on the site, or commercially ticketed/restricted	Market	by negotiation	Fee + GST	10%
Mobile Voluntary Services (MVS)	Zero	per occasion	0.00	10%
On-Site Event Staff (Minimum 4 hour call out)	Market	per hour per person	57.00	10%

DRAFT SCHEDULE OF FEES	& CHARG	ES 2023/2024	1 <u> </u>	
Description	Pricing Code	Unit of Measure	\$ Fee	GST
CIVIC SPACES / SPORTS FIELDS / PARKS	Code	WiedSure		
LEVEL A SPORTING FIELDS				
See Appendix 2 for list of Level A Sporting Fields.				
Casual Sport Booking				
Weekdays				
Commercial and Private Users	Market	per hour	85.00	10%
Public Schools in the City of Sydney local government area	Zero	per hour	0.00	10%
Registered NFP Organisations, Charities, and Other Schools	Partial Cost	per hour	62.00	10%
Weekends				
Commercial and Private Users	Market	per hour	95.00	10%
Public Schools in the City of Sydney local government area	Zero	per hour	0.00	10%
Registered NFP Organisations, Charities, and Other Schools	Partial Cost	per hour	72.00	10%
Seasonal Sport Bookings				
Weekdays				
Commercial and Private Users	Market	per hour	47.00	10%
Public Schools in the City of Sydney local government area	Zero	per hour	0.00	10%
Registered NFP Organisations, Charities and Other Schools	Partial Cost	per hour	34.00	10%
Weekends				
Commercial and Private Users	Market	per hour	53.00	10%
Public Schools in the City of Sydney local government area	Zero	per hour	0.00	10%
Registered NFP Organisations, Charities, and Other Schools	Partial Cost	per hour	39.00	10%
LEVEL B SPORTING FIELDS				
See Appendix 2 for list of Level B Sporting Fields.				
Casual Sport Booking				
Weekdays				
Commercial and Private Users	Market -	per hour	50.00	10%
Public Schools in the City of Sydney local government area	Zero	per hour	0.00	10%
Registered NFP Organisations, Charities, and Other Schools	Market	per hour	36.00	10%
Weekends				
Commercial and Private Users	Market -	per hour	54.00	10%
Public Schools in the City of Sydney local government area	Zero	per hour	0.00	10%
Registered NFP Organisations, Charities, and Other Schools	Market	per hour	41.00	10%
Seasonal Sport Bookings				
Weekdays				
Commercial and Private Users	Market	per hour	27.00	10%
Public Schools in the City of Sydney local government area	Zero	per hour	0.00	10%
Registered NFP Organisations, Charities, and Other Schools	Partial Cost	per hour	20.00	10%
Weekends				,
Commercial and Private Users	Market -	per hour	30.00	10%
Public Schools in the City of Sydney local government area	Zero	per hour	0.00	10%
Registered NFP Organisations, Charities, and Other Schools	Partial Cost	per hour	23.00	10%

DRAFT SCHEDULE OF FEES	& CHARG	ES 2023/20	24	
Description	Pricing	Unit of	\$ Fee	GST
	Code	Measure		
CIVIC SPACES / SPORTS FIELDS / PARKS				
SYNTHETIC SPORTING FIELDS				
Gunyama Park				
Hire - Full Field				
Non-Commercial (Registered Not For Profit Organisations)	Market	per hour	175.50	10%
Off Peak (before 4pm)	Market	per hour	101.00	10%
Commercial	Market	per hour	342.00	10%
Seasonal Booking - 25% discount on normal hire rate	Market	per hour	Fee + GST	10%
Sports Lighting (in addition to normal hire rates)	Market	per hour	9.00	10%
Hire - Schools Use (Full Field)				
Schools within the City of Sydney local government area - school term sport	Zero	per hour	0.00	10%
Schools outside the City of Sydney local government area - school term sport	Partial Cost	per hour	98.00	10%
School Carnival/Tournament - weekday 9am - 3pm Hire - Events/Hire Costs (Full Field)	Partial Cost	per hour	98.00	10%
Event field hire - standard	Market	per hour	162.50	10%
Event field hire - commercial	Market	per hour	325.00	10%
Bump in/bump out	Market	per hour	Fee + GST	10%
Additional Event/Booking Hire Costs		po		.070
Deposit	Security Deposit	per event / booking	541.00	0%
Event Administration Fee (includes event hirer pre-event orientation, event plan & WHS induction meetings and post event inspection. Performed by site staff managing event)	Market	per hour	Fee + GST	10%
Sports Lighting (in addition to normal hire rates) - charged on a per booking basis (full field or half field)	Market	per hour	9.00	10%
Cancellation Fees - greater than 4 weeks (10% of hire deposit)	Partial Cost	per event / booking	Fee + GST	10%
Cancellation Fees - less than 4 weeks (50% of hire deposit)	Partial Cost	•	Fee + GST	10%
Cancellation Fees - less than 7 days (100% of hire deposit)	Partial Cost	•	Fee + GST	10%

DRAFT SCHEDULE OF FEES	& CHARG	ES 2023/202	24	
Description	Pricing Code	Unit of Measure	\$ Fee	GST
CIVIC SPACES / SPORTS FIELDS / PARKS				
SYNTHETIC SPORTING FIELDS				
Gunyama Park				
City Run Programs				
Sports Competitions				
Senior (upfront lump sum payment accepted)	Market	per round per team	76.00	10%
Junior	Market	per round	62.00	10%
		per team		
Sports Competitions Team Deposit (to be paid on entering a team into competition. The deposit is deducted from the balance of competition fees)	Market	per team per comp	270.50	10%
Cancellation Fees - less than 1 week (100% of deposit)	Market	per team per comp	Fee + GST	10%
City Run Programs and Events				
Centre Run School Programming - during school terms and school hours	Partial Cost	per person per hour	14.50	10%
Children term program - after school hours	Partial Cost	per person per hour	14.50	10%
School Holiday Programming	Partial Cost	•	14.50	10%
Group (16 years & over) - sport program	Partial Cost	•	10.50	10%
Concession Group	Partial Cost	•	7.90	10%
Party - non catered (min 10 people.1 hour field time)	Market	per person per hour	18.50	10%
Additional Staff	Full Cost	per hour	Fee + GST	10%
Additional Field Time Non-Commercial (55% of hire fee)	Market	per hour	89.50	10%
Additional Field Time - Off Peak (55% of hire fee)	Market	per hour	55.50	10%
Party Deposit (to be paid on confirmation of party. The deposit is deducted from balance of party fees)	Market	per event / booking	108.50	10%
Cancellation Fees < 1 week (100% deposit)	Market	per event / booking	Fee + GST	10%
Room Hire		Ü		
Studio 1 - Commercial	Market	per hour	48.00	10%
Studio 1 - Community	Market	per hour	31.50	10%
Studio 2 - Commercial	Market	per hour	48.00	10%
Studio 2 - Community	Market	per hour	31.50	10%
Studio 2 & 3 - Commercial	Market	per hour	63.50	10%
Studio 2 & 3 - Community	Market	per hour	41.30	10%
Meeting Room 1 - AV - Cap 12 - Commercial	Market	per hour	48.00	10%
Meeting Room 1 - AV - Cap 12 - Community	Market	per hour	23.00	10%
Meeting Room 2 - AV - Cap 8 - Commercial	Market	per hour	36.50	10%
Meeting Room 2 - AV - Cap 8 - Community	Market	per hour	18.00	10%

DRAFT SCHEDULE OF FEE	S & CHARG	ES 2023/20	24	
Description	Pricing Code	Unit of Measure	\$ Fee	GST
CIVIC SPACES / SPORTS FIELDS / PARKS	Oode	Weasure		
SYNTHETIC SPORTING FIELDS				
Getiela (Alexandria Park)				
Hire - Full Field				
Non-commercial (Registered Not for Profit Organisations)	Market	per hour	175.50	10%
School holiday hire (before 6pm on weekdays)	Market	per hour	101.00	10%
Commercial	Market	per hour	342.00	10%
Seasonal Booking (Non-commercial)	Market	per hour	131.60	10%
Sports Lighting	Market	per hour	9.00	10%
Hire - Schools Use (Full Field)				
Schools within the LGA - school term sport	Zero	per hour	0.00	10%
Schools outside of LGA - school term sport	Market	per hour	98.00	10%
Hire - Events/Hire Costs (Full Field)				
Events field hire - standard	Market	per hour	162.50	10%
Events field hire - commercial	Market	per hour	325.00	10%
Events field hire - during sports competition time	Market	per hour	Fee + GST	10%
Bump in / bump out	Market	per hour	Fee + GST	10%
Additional Event/Booking Hire Costs				
Deposit (Refundable)	Security Deposit	per event / booking	Fee	0%
Cleaning	Market	per event / booking	Fee + GST	10%
Sports Lighting	Market	per hour	9.00	10%
City Run Programs				
Sports Competitions				
Senior - quarter field	Market	per team per round	76.00	10%
Senior - half field	Market	per team per round	95.00	10%
Senior - full field	Market	per team per round	160.00	10%
Junior - quarter field	Market	per team per round	68.00	10%
Junior - half field	Market	per team per round	85.50	10%
Junior - full field	Market	per team per round	144.00	10%
City Run Programs and Events				
Program / Event	Partial Cost	per person per hour	Fee + GST	10%
School Holiday Programming	Partial Cost	-	Fee + GST	10%

DRAFT SCHEDULE OF FEES 8	& CHARG	ES 2023/2024		
Description	Pricing Code	Unit of Measure	\$ Fee	GST
CIVIC SPACES / SPORTS FIELDS / PARKS				
SPORTING FIELDS - ADDITIONAL CHARGES				
(All user categories and event types)				
Events using greater than 50% of the publicly available space				
on the site, or commercially ticketed/restricted		ı e e	F	400/
Fee	Market	by negotiation	Fee + GST	10%
Standard cricket net hire charge (all nets, all days)	Dartial Coat	b	44.00	400/
Fee	Partial Cost	per nour	44.00	10%
ADDITIONAL CHARGES - ALL LOCATIONS, EVENTS,				
USER CATEGORIES				
Security Bond				
Security bonds are set by negotiation. A minimum bond of \$2,000.00 applies.				
Security Bond - all user categories	Security Deposit	per event	Fee	0%
Application Fee (All Event Applications)				
Commercial and Private Users	Market	per event	260.00	10%
Registered NFP Organisations, Charities, Public Schools and Non-Commercial Community Applicants	Partial Cost	per event	52.00	10%
Non-commercial, informative or artistic installations	Zero	per hour per location	0.00	10%
Use of unbranded barricades for crowd management (at the City's request)	Zero	per hour per location	0.00	10%
Administration Charges		po. 1000		
Reissue of a permit within 48 hours of event commencement	Full Cost	per permit	312.00	10%
Cancellation of issued permit due to wet weather	Full Cost	per occasion	Fee + GST	10%
Cancellation of issued permit by hirer - more than 10 days prior to event commencement, in writing (25% of full fee)	Partial Cost	per permit	Fee + GST	10%
Cancellation of issued permit by hirer - less than 10 days prior to event commencement, in writing	Full Cost	per permit	Fee + GST	10%
Cancellation by the City	Zero	per permit	0.00	10%
Cancellation by the City, for breach of conditions of use	Full Cost	per permit	Fee + GST	10%
Cancellation due to Force Majeure	Full Cost	per permit	Fee + GST	10%
Event Supervision				
Site Supervisor (minimum 4 hour call per call out)	Market	per hour	78.00	10%
User Pays Rangers (minimum 4 hour call per call out)	Full Cost	per hour	93.00	10%
On-Site Event Staff (Minimum 4 hour call out)	Market	per hour	57.00	10%
	5 " 10 "	per person		400/
Event Management - Site Arborist / Parks Manager Vehicle Access to Site	Partial Cost	per hour	90.00	10%
Standard Vehicle Entry (e.g.: maintenance vehicles)	Market	per vehicle	166.00	0%
Heavy Goods Vehicle/Crane Entry fee	Market	per vehicle	1,260.00	0%
Removal of Bollards, opening of gates for vehicle entry and closure	Market	per occasion	156.00	10%
Power Access to Site				
At sites where power is available				
3 Phase Power Access	Full Cost	per location per day	208.00	10%
Single Phase Power Access	Full Cost	per location per day	88.00	10%
Smart Pole Power Access (City smartpoles only)	Full Cost	by quotation	Fee + GST	10%

DRAFT SCHEDULE OF FEES 8	& CHARG	ES 2023/2024		
Description	Pricing Code	Unit of Measure	\$ Fee	GST
CIVIC SPACES / SPORTS FIELDS / PARKS				
ADDITIONAL CHARGES - ALL LOCATIONS, EVENTS, USER				
CATEGORIES				
Miscellaneous Charges				
Flower Box relocation - within site (100m), and returned to correct position	Full Cost	per occasion	Fee + GST	10%
Flower Box relocation - off-site, and returned to correct position	Full Cost	per occasion	Fee + GST	10%
Ancillary Use of Park - 4 hour Fee	Market	per 4 hours	312.00	10%
Ancillary Use of Park - 8 hour Fee	Market	per 8 hours	520.00	10%
Turning On and Off Water Features (normal business hours)				
Confined Space	Full Cost	by quotation	Fee + GST	10%
Non-confined Space	Full Cost	by quotation	Fee + GST	10%
Turning On and Off Water Features				
(outside normal business hours)				
Confined Space	Full Cost	by quotation	Fee + GST	10%
Non-confined Space	Full Cost	by quotation	Fee + GST	10%
Ancillary Use - no more than 1m2 footprint				
(e.g. freestanding promotional install/light boxes)				
(subject to compliance with all relevant planning conditions and approvals)				
Commercial Uses	Market	per week	340.00	10%
Community Events	Zero	per week	0.00	10%
Use of Park/Civic Space - for construction/material storage				
(not associated with an event)				
Application Fee	Market	per application	520.00	0%
Usage Fee	Market	per m2, per day	42.00	10%
Use of Park/Civic Space - for construction/material storage				
(associated with event)				
Usage Fee	Market	per m2, per day	26.00	10%
Restoration, Corrective or Maintenance Works for Parks and Open Space areas				
Fees are for the engagement of services by the City for the performance of works within Parks & Open Space areas. This may include restoration works, corrective maintenance or periodic maintenance works to deliver high quality public spaces.				
Grassed Area Fee - Restoration/Corrective/Maintenance Works	Partial Cost	per m2	86.00	10%
Garden Area Fee - Restoration/Corrective/Maintenance Works	Partial Cost	per m2	208.00	10%

DRAFT SCHEDULE OF FEES & CHARGES 2023/2024

Description Pricing Unit of \$ Fee GST Code Measure

CIVIC SPACES / SPORTS FIELDS / PARKS

CITY GREENING - includes City Farm, Urban Ecology, and

Community Gardens.

Adult - 16 years and over

Concession - Children under 16, full time students, holders of Commonwealth Health Care, Pensioner Concession or Seniors Health Cards.

In the event of the City organising a City Farm education program for an organisation, the direct costs associated with this program may be charged to the organisation.

Workshops

Discounts may be available to City Farm or Community Garden members.

members.				
Adult Farm Programs				
Standard 1 hour walk, talk, demonstration	Market	per registrant	30.00	10%
Concession 1 hour walk, talk, demonstration	Market	per registrant	22.50	10%
Standard 1.5 hour walk, talk, demonstration	Market	per registrant	50.00	10%
Concession 1.5 hour walk, talk, demonstration	Market	per registrant	37.50	10%
Standard 2.5 hours (plus materials)	Market	per registrant	75.00	10%
Concession 2.5 hours (plus materials)	Market	per registrant	56.25	10%
Standard 1/2 day (plus materials)	Market	per registrant	95.00	10%
Concession 1/2 day (plus materials)	Market	per registrant	71.25	10%
Standard 1 day (plus materials)	Market	per registrant	120.00 - 200.00	10%
Concession 1 day (plus materials)	Market	per registrant	90.00 - 150.00	10%
Multiple day programs	Partial Cost	by negotiation	Fee + GST	10%
Accredited Courses/Workshops	Market	by negotiation	Fee + GST	10%
Corporate/Professional Development Workshop	Market	by negotiation	Fee + GST	10%
Speaking fee	Market	by negotiation	Fee + GST	10%
Travel fee for speaking events	Partial Cost	per booking / event	Fee + GST	10%
Organisations	Partial Cost	by negotiation	Fee + GST	10%
Adult Lifestyle Programs				
Group Session 1 hour	Market	per registrant	0.00 - 30.00	10%
Standard 1/2 day (plus materials)	Market	per registrant	75.00 - 150.00	10%
Concession 1/2 day (plus materials)	Market	per registrant	56.25 - 112.50	10%
Standard 1 day (plus materials)	Market	per registrant	75.00 - 200.00	10%
Concession 1 day (plus materials)	Market	per registrant	56.25 - 150.00	10%
Webinars				
Standard 1 hour webinar	Market	per registrant	0.00 - 30.00	10%
Concession 1 hour webinar	Market	per registrant	0.00 - 22.50	10%
Standard 1.5 hour webinar	Market	per registrant	0.00 - 50.00	10%
Concession 1.5 hour webinar	Market	per registrant	0.00 - 37.50	10%
Standard 2.5 hour webinar	Market	per registrant	0.00 - 75.00	10%
Concession 2.5 hour webinar	Market	per registrant	0.00 - 56.25	10%

DRAFT SCHEDULE OF FEES & CHARGES 2023/2024

Description	Pricing	Unit of	\$ Fee	GST
	Code	Measure		

CIVIC SPACES / SPORTS FIELDS / PARKS

CITY GREENING - includes City Farm, Urban Ecology, and

Community Gardens.

Adult - 16 years and over

Concession - Children under 16, full time students, holders of Commonwealth Health Care, Pensioner Concession or Seniors Health Cards.

In the event of the City organising a City Farm education program for an organisation, the direct costs associated with this program may be charged to the organisation.

Children's Programs				
Schools Program (2 hour session, up to 25 students)	Market	per session	375.00	10%
Schools Program (additional child per session)	Market	per additional child	15.00	10%
School incursion experience	Market	by negotiation	Fee + GST	10%
Travel fee for incursion experiences	Partial Cost	per booking	Fee + GST	10%
Standard teacher 1 hour orientation session (plus materials)	Market	per registrant	10.00	10%
Concession teacher 1 hour orientation session (plus materials)	Market	per registrant	7.50	10%
Holiday Program 1 hour session (plus materials)	Market	per child per session	13.00	10%
Holiday Program 1.5 hour session (plus materials)	Market	per child per session	18.00	10%
Miscellaneous Children's Activities and Programs	Partial Cost	by negotiation	Fee + GST	10%
Family activity - 1 hour session	Market	per registrant	5.00 - 15.00	10%
Education Display				
External Event	Partial Cost	by negotiation	Fee + GST	10%
Volunteer Experience				
Corporate Activity	Market	by negotiation	Fee + GST	10%
Materials for Corporate Activity	Partial Cost	by negotiation	Fee + GST	10%
City Farm Membership				
Discounts may be available to City Farm members				
Standard	Market	per year	30.00	10%
Concession	Market	per year	20.00	10%
Family/Household	Market	per year	50.00	10%
Group - Corporate	Market	per year	300.00	10%
Group - Not for Profit	Market	per year	150.00	10%
Tours				
Discounts may be available to City Farm or Community Garden members, and community groups.				
Tour Only				
Standard tour (45 minutes)	Market	per person	10.00	10%
Concession tour (45 minutes)	Market	per person	7.50	10%
Custom Group Tours	Partial Cost	by negotiation	Fee + GST	10%
Activity as part of tour				
Youth group tour and activity (1.5 hours, up to 12 participants)	Market	per session	180.00	10%
Youth group tour and activity (additional participant per session)	Market	per additional participant	15.00	10%
Standard group tour and activity (1.5 hours, up to 12 participants)	Partial Cost	by negotiation	Fee + GST	10%

DRAFT SCHEDULE OF FEES & CHARGES 2023/2024

Description	Pricing	Unit of	\$ Fee	GST
	Code	Measure		

CIVIC SPACES / SPORTS FIELDS / PARKS

CITY GREENING - includes City Farm, Urban Ecology, and

Community Gardens.

Adult - 16 years and over

Concession - Children under 16, full time students, holders of Commonwealth Health Care, Pensioner Concession or Seniors Health Cards.

In the event of the City organising a City Farm education program for an organisation, the direct costs associated with this program may be charged to the organisation.

Products

Produce	Market	per unit	1.00 - 20.00	10%
Plants	Market	per unit	0.50 - 50.00	10%
Seeds	Market	per unit	0.50 - 50.00	10%
Compost bins	Market	per unit	0.00 - 500.00	10%
Worm farms	Market	per unit	0.00 - 400.00	10%
City Farm merchandise	Market	per unit	0.50 - 100.00	10%

DONATION OF TREES AND PARKS ASSETS

DONATION OF TREES AND PARKS ASSETS

The City accepts donations of trees and parks assets (such as park seats), subject to City policies and standards. General donations will also be accepted as a contribution to the City's tree planting program, across the City of Sydney local government area.

Donation of Trees

The amount specified includes the supply, planting and establishment maintenance of the tree.

100 to 300 litre tree	Partial Cost	each	1,000.00	10%
600 litre tree or above - planted in high profile locations	Market	each	5,000.00	10%
Donation of Park Assets				
Park seat (style and specification of seats defined by the City.	Market	each	3,000.00	10%
For further information, please enquire with the City's Parks team).				

DRAFT SCHEDULE OF FEES 8	& CHARG	ES 2023/2024		
Description	Pricing Code	Unit of Measure	\$ Fee	GST
CREATIVE PROGRAMS				
Program fees will also apply to offsite programs delivered at other locations.				
PINE STREET CREATIVE ARTS CENTRE				
Program fees include the cost of some materials. Additional charges for materials may apply, as advised by Centre staff.				
2D Programs				
2D Program				
2D Program	Market	per person per hour	21.00	10%
2D Program - Concession	Partial Cost	per person per hour	17.00	10%
2D Masterclass Program				
2D Masterclass	Market	per person per hour	36.00	10%
2D Masterclass - Concession	Partial Cost	per person per hour	25.00	10%
Ceramics Programs		•		
Ceramics Program				
Ceramics Program	Market	per person per hour	25.00	10%
Ceramics Program - Concession	Partial Cost	per person per hour	20.00	10%
Ceramics Masterclass Program		•		
Ceramics Masterclass	Market	per person per hour	42.00	10%
Ceramics Masterclass - Concession	Partial Cost	per person per hour	30.00	10%
Printmaking Programs		•		
Printmaking Program				
Printmaking Program	Market	per person per hour	21.00	10%
Printmaking Program - Concession	Partial Cost	per person per hour	17.00	10%
Printmaking Masterclass Program		•		
Printmaking Masterclasses	Market	per person per hour	36.00	10%
Printmaking Masterclasses - Concession	Partial Cost		25.00	10%
Object Programs		•		
Object Program				
Object Program	Market	per person per class	25.00	10%
Object Program - Concession	Partial Cost	per person per class	20.00	10%
Object Masterclass Program		•		
Object Masterclasses	Market	per person per hour	42.00	10%
Object Masterclasses - Concession	Partial Cost	-	30.00	10%

DRAFT SCHEDULE OF FEES & CHARGES 2023/2024				
Description	Pricing Code	Unit of Measure	\$ Fee	GST
CREATIVE PROGRAMS				
Program fees will also apply to offsite programs delivered at other locations.				
PINE STREET CREATIVE ARTS CENTRE				
Program fees include the cost of some materials. Additional				
charges for materials may apply, as advised by Centre staff.				
Children & Youth Programs				
School Holiday Creative Workshops				
School Holiday (2D and Print)	Market	per person per hour	20.00	10%
School Holiday (2D and Print) - Concession	Partial Cost	per person per hour	16.00	10%
School Holiday (Ceramics and Jewellery)	Market	per person per hour	30.00	10%
School Holiday (Ceramics and Jewellery) - Concession	Partial Cost	per person per hour	24.00	10%
Late Fees		•		
Fee for late pick up of children from workshops	Market	flat fee	22.00	10%
Additional Charges				
Additional firing (per kilo minimum)	Full Cost	per person	10.00	10%
Additional class materials (applicable to all programs)	Market	per person	0.00 -	10%
			1530.00	
Other Programs				
Studio Access Program	Market	per person per hour	15.00	10%
Creative Connection Program (General)	Partial Cost	•	0.00 - 510.00	10%
Bespoke Term/Workshop/Masterclass	Market	per person	0.00 -	10%
			1500.00	
Other Charges				
Art Tutor Rate	Market	per hour	115.00	10%

DRAFT SCHEDULE OF FEES & CHARGES 2023/2024					
Description	Pricing Code	Unit of Measure	\$ Fee	GST	
CREATIVE PROGRAMS					
Program fees will also apply to offsite programs delivered at other locations.					
IDEAS LAB, DARLING SQUARE LIBRARY					
Makerspace Programs					
Makerspace Public Program - Full	Market	per session	0.00 - 800.00	10%	
Makerspace Public Program - Concession	Partial Cost	per session	0.00 - 800.00	10%	
Custom workshop/masterclass (including some materials)	Market	per person	0.00 - 1500.00	10%	
Materials	Market	per person	0.00 - 1500.00	10%	
Tutor Rate	Market	per hour	55.00 - 200.00	10%	
Makerspace Services			200.00		
3-D Printing					
Each 3-D printing job will incur a set-up fee, and a printing time fee.					
Set Up Fee					
Set Up Fee	Market	per job, per item	5.00	10%	
Printing Time Fee					
A maximum fee of \$30.00 per 3D printing job applies.					
Printing Time Fee	Market	per hour	3.00	10%	
Laser Cutting					
Each laser cutting job will incur a set-up fee, a materials fee, and a printing time fee.					
Set Up Fee					
Set Up Fee	Market	per job, per item	5.00	10%	
Materials Fee					
Materials Fee	Market	per job, per item	0.00 - 200.00	10%	
Printing Time Fee					
A maximum fee of \$30.00 per 3D printing job applies.					
Printing Time Fee	Market	per hour	0.10	10%	
Makerspace Venue Hire					
All rates are on a per hour basis, subject to negotiation (where indicated). The rates do not include induction into the makerspace or charges for the development and facilitation of workshops. 'With equipment' rates include the utilisation of City-owned makerspace equipment, subject to completion of induction. Within the range of rates specified, the rate charged is subject to discussion with the City. Considerations may include the length and nature of the booking, and the utilisation of City-owned equipment (where applicable).					
Venue hire hourly rates are subject to negotiation.					
Community Hire					
Community Hire - with equipment	Partial Cost	per hour	0.00 - 125.00	10%	
Community Hire - without equipment	Partial Cost	per hour	0.00 - 60.00	10%	
Start-up Hire					
Start-up Hire - with equipment	Partial Cost		0.00 - 180.00	10%	
Start-up Hire - without equipment	Partial Cost	per hour	0.00 - 80.00	10%	
Corporate Hire			0.00 050 55	4001	
Corporate Hire - with equipment	Market Market	per hour	0.00 - 250.00	10%	
Corporate Hire - without equipment	Market	per hour	0.00 - 120.00	10%	

DDAFT COLLEDULE OF FEED	OLIA DO	FO 0000/00	0.4	
DRAFT SCHEDULE OF FEES	& CHARG	ES 2023/20	24	
Description	Pricing	Unit of	\$ Fee	GST
	Code	Measure		
LIBRARY SERVICES				
LIBRARY MEMBERSHIP				
Membership				
Residents	Legislative	annual	0.00	0%
People living outside the City of Sydney local government area	Zero	annual	0.00	0%
Workers within the City of Sydney LGA	Zero	annual	0.00	0%
Non-Resident - with Seniors Card or on Benefits	Zero	annual	0.00	0%
Non-Resident - children up to 18 years of age	Zero	annual	0.00	0%
Non-Resident - homeless	Zero	annual	0.00	0%
Non-Resident - living in post code 2042	Zero	annual	0.00	0%
Special Membership	Market	annual	0.00 - 100.00	0%
Replacement Membership Card	Market	per card	5.00	0%
Non-Resident - no permanent NSW address	Zero	per month	0.00	0%
Reservation and Loans				
Inter Library Loan	Market	per item	3.50	10%
Rush and Express Inter Library Loan (minimum fee -	Market	min fee/item	55.00	10%
fees vary depending on rate charged by other library)				
Inter Library Loan - charging library (minimum fee -	Market	per item	30.00	10%
fees vary depending on rate charged by other library)				
Request of Purchase	Zero	per item	0.00	10%
Lost Items				
Both a replacement and a processing fee apply to each lost item.				
Replacement Fee				
Replacement Fee - based on cost of item	Full Cost	per item	Fee + GST	10%
Processing Fee				
Lost Book	Market	per item	5.00 - 20.00	10%
Lost Periodicals	Market	per item	5.00 - 20.00	10%

Market

per item

5.00 - 20.00

10%

Other lost items - including makerspace kits,

musical instruments, gaming consoles, CD's, DVD's, audiovisual equipment

DRAFT SCHEDULE OF FEES & CHARGES 2023/2024								
Description	Pricing	Unit of	\$ Fee	GST				
	Code	Measure						
LIBRARY SERVICES								
LIBRARY SERVICES								
Photocopies / Printing / Scanning								
Colour photocopies - photo quality								
A4 Colour	Market	per page	1.00	10%				
A3 Colour	Market	per page	2.00	10%				
Black and White Photocopying								
A4 Black & White	Market	per copy	0.20	10%				
A3 Black & White	Market	per copy	0.30	10%				
A4 Laser Printing								
Black & White	Market	per A4 page	0.20	10%				
Colour	Market	per A4 page	1.00	10%				
A3 Laser Printing								
Black & White	Market	per page	0.30	10%				
Colour	Market	per page	2.00	10%				
3-D Printing								
Set Up Fee plus	Market	per job, per item	5.00	10%				
Printing Time Fee								
A maximum fee of \$30.00 per 3D printing job applies								
Printing Time Fee	Market	per hour	3.00	10%				
Internet & Wi-Fi Access								
Members	Zero	per half hr or part thereof	0.00	10%				
Non Members	Zero	per half hr or part thereof	0.00	10%				
PC Access								
Members	Zero	per half hr or part thereof	0.00	10%				
Non Members - Internet research only PC's	Zero	per half hr or part thereof	0.00	10%				
Non Members - Internet, Email, MS Office, Adobe Creative Cloud PC's	Market	per hr or part thereof	3.50	10%				
Makerspace Services		'						
3-D Printing								
Each 3-D printing job will incur a set-up fee, and a printing time fee.								
Set Up Fee								
Set Up Fee	Market	per job, per item	5.00	10%				
Printing Time Fee								
A maximum fee of \$30.00 per 3D printing job applies.								
Printing Time Fee	Market	per hour	3.00	10%				
Laser Cutting								
Each laser cutting job will incur a set-up fee, a materials fee, and a printing time fee.								
Set Up Fee								
Set Up Fee	Market	per job, per item	5.00	10%				
Materials Fee								
Materials Fee	Market	per job, per item	0.00 - 200.00	10%				
Printing Time Fee								
A maximum fee of \$30.00 per 3D printing job applies.								
Printing Time Fee	Market	per hour	0.10	10%				

DRAFT SCHEDULE OF FEES & CHARGES 2023/2024								
Description	Pricing Code	Unit of Measure	\$ Fee	GST				
LIBRARY SERVICES								
LIBRARY PROGRAMS								
Technology Program								
Technology Class - Full	Market	per session	0.00 - 200.00	10%				
Technology Class - Concession	Partial Cost	per session	0.00 - 200.00	10%				
Library Public Programs								
Library Public Program - Full	Market	per session	0.00 - 800.00	10%				
Library Public Program - Concession		per session	0.00 - 800.00	10%				
Makerspace Materials	Market	per person	0.00 - 500.00	10%				
MISCELLANEOUS SERVICES								
Library Bag								
Fee	Market	each	1.00 - 30.00	10%				
USB Stick								
Fee	Market	each	5.00 - 20.00	10%				
Headphone								
Fee	Market	each	5.00 - 30.00	10%				
Bicycle Puncture Repair								
Fee	Market	per pack of 5	5.00	10%				
Sale of Library Items/Merchandise								
Low Value Item (small size/high volume/standard quality)	Market	per item	0.00 - 100.00	10%				
Book Club Kit Annual Fee								
Fee	Market	annual	0.00 - 100.00	10%				
LICTORY BUILD ICATIONS								
HISTORY PUBLICATIONS SALE OF PUBLICATIONS								
Titles								
"The Accidental City"	Partial Cost	each	5.00	10%				
"Sydney Town Hall"	Partial Cost	each	5.00	10%				
"Capitol Theatre"	Partial Cost	each	5.00	10%				
"Sacked! The Sydney City Council 1853-1988"	Partial Cost		5.00	10%				
"Pyrmont & Ultimo [2nd edition]"	Market	each	30.00	10%				
"Chippendale [2nd edition]"	Market	each	30.00	10%				
"Surry Hills [2nd edition]"	Market	each	30.00	10%				
"Millers Point [2nd edition]"	Market	each	30.00	10%				
"South Sydney Social History"	Market	each	50.00	10%				
"Red Tape Gold Scissors [English 2nd edition]"	Market	each	30.00	10%				
"Sydney Town Hall & Collections"	Market	each	50.00	10%				
"Grandeur & Grit (Glebe History)"	Market	each	35.00	10%				
"We Never Had a Hotbed of Crime" - Hardback	Partial Cost		10.00	10%				
"We Never Had a Hotbed of Crime" - Paperback	Partial Cost		5.00	10%				
"Musical Chairs: The Quest for a City Recital Hall"	Partial Cost		5.00	10%				
Barani Barrabugu Booklet Bulk Request	Partial Cost		Fee + GST	10%				
For Barani Barrabugu Booklets: Orders of up to 300 booklets	i aitiai 003t	per order	100 1001	10 70				
are free. Orders of 300 to 999 booklets are charged at 50%								
of the cost of production. Orders of 1000 or more booklets								
are charged at 100% of the cost of production.								
"Our City: 175 years in 175 objects" Exhibition Catalogue	Market	each	20.00	10%				
, , , , , , , , , , , , , , , , , , , ,								

DRAFT SCHEDULE OF FEES 8	& CHARG	ES 2023/2024		
Description	Pricing	Unit of	\$ Fee	GST
Description	Code	Measure	φι cc	
EARLY EDUCATION AND CARE CENTRES				
A discount of up to 100% off the standard fee is available for eligible families.				
EVELEIGH EARLY LEARNING AND PRESCHOOL				
Holding Deposit Due upon enrolment				
Up to two weeks of standard fees per child	Security	per child	Fee	0%
(excluding subsidies or discounts)	Deposit			
Childcare Fees				
Under 3yrs of age	Dorticl Coot	nor obild	122.00	00/
Standard Fee	Partial Cost	per child, per day	122.00	0%
Over 3yrs of age				
Standard Fee	Partial Cost	per child, per day	117.00	0%
REDFERN OCCASIONAL CARE CENTRE				
Childcare Fees				
Standard Fee				
Half Day	Partial Cost	per child, per half day	38.00	0%
Full Day	Partial Cost		76.00	0%
		po. 44)		
BROUGHTON STREET KINDERGARTEN /				
HILDA BOOLER KINDERGARTEN Holding Deposit				
Due upon enrolment				
Holding deposit	Security	per child	200.00	0%
	Deposit			
Childcare Fees - 1 July 2023 - 31 December 2023				
Standard Fee	Dorticl Coot	n an abild	52.00	0%
Standard Fee	Partial Cost	per day	52.00	0%
Equity Fee				
Reduced rate fee for children who meet the Start Strong	Partial Cost		14.00	0%
Equity Funding Criteria Childcare Fees - 1 January 2024 - 30 June 2024		per session		
Standard Fee				
Standard Fee	Partial Cost	per child,	54.00	0%
		per day		
Equity Fee	Dortiol Cost	nor obild	14.00	0%
Reduced rate fee for children who meet the Start Strong Equity Funding Criteria	Partial Cost	per session	14.00	076
EARLY EDUCATION AND CARE - MISCELLANEOUS SERVICES				
Children's Activities	5 11 0 1		0.00	00/
Children's Activities	Full Cost	per child, per activity	0.00 - 50.00	0%
EARLY EDUCATION AND CARE - LATE FEES				
Late Fees				
Up to 15 minutes after the session ends or service closes	Partial Cost	•	20.00	0%
Between 16 - 30 minutes after the service closes	Partial Cost	-	40.00	0%
Between 31 - 45 minutes after the service closes Between 46 - 60 minutes after the service closes	Partial Cost Partial Cost	•	60.00 80.00	0% 0%
Detwoon to - or minutes after the service closes	i dilidi 00st	portaining	30.00	0 /0

DRAFT SCHEDULE OF FEES & CHARGES 2023/2024				
Description	Pricing Code	Unit of Measure	\$ Fee	GST
AFTER SCHOOL CARE / VACATION CARE				
A discount of up to 100% off the standard fee is available for				
eligible families. ULTIMO OUTSIDE SCHOOL HOURS CARE /				
PYRMONT OUTSIDE SCHOOL HOURS CARE /				
KING GEORGE V (The Rocks)				
OUTSIDE SCHOOL HOURS CARE				
Holding Deposit				
Due upon enrolment				
After School Care				
Permanent After School Care users				
Up to two weeks of standard fees per child	Security	per child	Fee	0%
(excluding subsidies or discounts)	Deposit			
After School Care				
Standard Fee	Partial Cost	per child, per afternoon	28.00	0%
Vacation Care				
(cost of excursions included in fee)				
Standard Fee	Partial Cost	per child, per day	63.00	0%
WOOLLOOMOOLOO OUTSIDE SCHOOL HOURS CARE				
Holding Deposit				
Due upon enrolment				
After School Care				
Permanent After School Users				
Up to two weeks of standard fees per child (excluding subsidies or discounts)	Security Deposit	per child	Fee	0%
After School Care				
Standard Fee	Partial Cost	per child, per afternoon	28.00	0%
Vacation Care				
(cost of excursions included in fee)				
Standard Fee	Partial Cost	per child, per day	63.00	0%
OUTSIDE SCHOOL HOURS CARE -				
MISCELLANEOUS SERVICES				
Children's Activities				
Children's Activities	Full Cost	per child, per activity	0.00 - 50.00	0%
AFTER SCHOOL / VACATION CARE LATE FEES				
Applicable to all centres except Surry Hills				
Late Fees				
Up to 15 minutes after the session ends or service closes	Partial Cost	per family	20.00	0%
Between 16 - 30 minutes after the service closes	Partial Cost		40.00	0%
Between 31 - 45 minutes after the service closes	Partial Cost	•	60.00	0%
Between 46 - 60 minutes after the service closes	Partial Cost	•	80.00	0%
		-		

DRAFT SCHEDULE OF FEES	& CHARG	ES 2023/20	024	
Description	Pricing	Unit of	\$ Fee	GST
	Code	Measure		
COMMUNITY SERVICES				
ACTIVITY / COMMUNITY CENTRE MEALS				
A Meal Fee waiver may be available on request				
(subject to conditions)				
Centre Meals Fee	D4:-1 O4		0.00.00.00	00/
Fee	Partial Cost	per meai	0.00 - 20.00	0%
MEALS ON WHEELS SERVICE				
Operated from the City's Burrows Rd Distribution Centre.				
A Meal Fee waiver may be available on request				
(subject to conditions)				
Meals - Provided to Home & Community Care Clients				
(HACC Funded) OR				
Meals - Provided to Commonwealth Funded Aged Care				
Packages (No HACC Funding)				
Meal Only (Standard)	Partial Cost		6.60	0%
Meal Only (Salad)	Partial Cost	Meal	6.60	0%
Dessert (subject to conditions)	Partial Cost	Meal	2.00	0%
Soup Only (subject to conditions)	Partial Cost	Meal	2.00	0%
Bread (subject to conditions)	Zero	Meal	0.00	0%
Snack Only	Partial Cost	Meal	2.00 - 10.00	0%
Service Provider Fee - Commonwealth funded Aged Care Packages and Non Resident Clients				
Customers not eligible for Disability or	Full Cost	Meal	11.55	0%
Aged Care Funding subsidy or Non Resident				070
Service Provider Fee - For National Disability Insurance				
Scheme (NDIS) funded Packages				
Eligible NDIS Customers	Full Cost	Meal	11.55	0%
•				
COMMUNITY PROGRAMS & SERVICES				
CITY SPACES PROGRAMS AND ACTIVITIES				
Includes centre based activities, classes, events and programs, and online programs				
Programs, Activities and Outings				
Fee	Partial Cost	per activity	0.00 - 250.00	10%
Special Youth Events				
Activities and Excursions (recovery of the City's costs - up to \$100)	Partial Cost	per person	Fee + GST	10%
Equipment Hire and Sales				
Equipment Hire	Partial Cost	per item	0.00 - 60.00	10%
Equipment and Materials Sales	Market	per item	Fee + GST	10%
Photocopies / Printing		•		
A4 Black & White	Market	per copy	0.20	10%
A3 Black & White	Market	per copy	0.30	10%
A4 Colour	Market	per copy	1.00	10%
A3 Colour	Market	per copy	2.00	10%
	- -			

DRAFT SCHEDULE OF FEES	& CHARG	ES 2023/2 <u>02</u>	24	
Description	Pricing	Unit of	\$ Fee	GST
	Code	Measure		
COMMUNITY PROGRAMS & SERVICES				
COMMUNITY BUS SCHEME				
Category A (Subject to CEO Approval)				
Partnership Programs with the City of Sydney	_			
Half Day (up to 4 hours)	Zero	per booking	0.00	10%
Full Day (over 4 hours)	Zero -	per booking	0.00	10%
Additional overnight charge	Zero	per night	0.00	10%
Cleaning Fee - to be charged if buses not returned clean		per booking	103.00	10%
Refuelling Fee - to be charged if buses returned not refuelled	Partial Cost	per booking	65.00	10%
Category B				
Non-profit Organisations / Community Groups / Disadvantaged Schools				
Full Day (over 4 hours)		per booking	30.00	10%
Additional overnight charge	Partial Cost		95.00	10%
Cleaning fee - to be charged if buses returned not cleaned		per booking	103.00	10%
Refuelling fee - to be charged if buses returned not refuelled		per booking	65.00	10%
Failure to notify a booking cancellation - Full Day		per booking	30.00	10%
Pre-trip Inspection Fee (hires travelling outside 100km radius of City of Sydney local government area)	Partial Cost	per booking	53.00	10%
Toll charges (cost of tolls used throughout hire)	Full Cost	per booking	Fee + GST	10%
Category C				
Other Groups / Non City of Sydney Organisations / Other Schools				
Half day (up to 4 hours)	Partial Cost	per booking	107.00	10%
Full Day (over 4 hours)	Partial Cost	per booking	181.00	10%
Additional overnight charge	Partial Cost	per night	95.00	10%
Cleaning fee - to be charged if buses returned not cleaned	Partial Cost	per booking	103.00	10%
Refuelling fee - to be charged if buses returned not refuelled	Partial Cost	per booking	65.00	10%
Failure to notify a booking cancellation - Half Day	Partial Cost	per booking	107.00	10%
Failure to notify a booking cancellation - Full Day	Partial Cost	per booking	181.00	10%
Pre-trip Inspection Fee (hires travelling outside 100km radius of City of Sydney local government area)	Partial Cost	per booking	53.00	10%
Toll charges (cost of tolls used throughout hire)	Full Cost	per booking	Fee + GST	10%
Additional Fees for Provision of Bus Drivers				
Monday - Friday 8:15am to 5pm (minimum 4 hrs)	Market	per hour	53.00	10%
Monday - Friday 5pm to midnight (minimum 4 hrs)	Market	per hour	106.00	10%
Weekend - 7am - midnight (minimum 4hrs)	Market	per hour	106.00	10%
Public Holidays	Market	per hour	159.00	10%
Fuel Usage Charge To be approved by the Community Transport Coordinator prior to confirmation of bus booking				
Fee	Partial Cost	per km	0.48	10%
Insurance Excess Fee	i ditidi 00st	POI KIII	0.70	10 /0
To recover the cost of any repairs below				
the City's insurance excess				
Costs incurred by the City	Full Cost	per incident	Fee + GST	10%

DRAFT SCHEDULE OF FEES & CHARGES 2023/2024				
Description	Pricing	Unit of	\$ Fee	GST
DANNED DOLES	Code	Measure		
BANNER POLES				
BANNER POLE ADVERTISING 200/ of fee to be noted as denoted an healting. The belones of				
30% of fee to be paid as deposit on booking. The balance of the fee is invoiced and due once the banners are installed.				
If the order is cancelled within ninety (90) days of installation date,				
the deposit will be forfeited.				
Simple Sequence				
Establishment Fee (installation and dismantle)				
This fee applies per banner on installation, per campaign.				
Fee	Market	per campaign	600.00	0%
Installation and Dismantling Fee		h		
Fee	Market	per banner	76.00	0%
Cleaning		F		
Washing, Labelling & Packing	Market	per banner	13.50	0%
Banner Recycling	Full Cost	per banner	8.50	0%
Complex Sequence		•		
Establishment Fee (installation and dismantle)				
This fee applies per banner on installation, per campaign.				
Fee	Market	per campaign	600.00	0%
Installation and Dismantling Fee		, , ,		
Fee	Market	per banner	86.00	0%
Cleaning		•		
Washing, Labelling & Packing	Market	per banner	13.50	0%
Banner Recycling	Full Cost	per banner	8.50	0%
Commercial Rate		•		
Commercial Rate - Premium	Market	per banner,	170.00	0%
		per week		
Commercial Rate - City	Market	per banner,	135.00	0%
		per week		
Commercial Rate - Urban	Market	per banner,	82.50	0%
		per week		
Charity Organisations (with DGR Status)				
Rate - Charity Organisations	Market	per banner,	30.00	0%
		per week		
Not for Profit			22.22	201
Not For Profit Rate	Market	per banner,	68.00	0%
0		per week		
Government Covernment Potes Promisers	Mankat		126.00	00/
Government Rate - Premium	Market	per banner,	136.00	0%
Government Rate - City	Market	per week per banner,	109.00	0%
Government Nate - Oity	IVIAI NEL	per barmer, per week	109.00	U /0
Government Rate - Urban	Market	per banner,	66.00	0%
COTOTIMION TIME OF DAIL	Mantot	per week	00.00	0 /0
		F		

DRAFT SCHEDULE OF FEES	& CHAR	GES 2023/2024		
Description	Pricing	Unit of	\$ Fee	GST
	Code	Measure		
BANNER POLES				
BANNER POLE ADVERTISING				
30% of fee to be paid as deposit on booking. The balance of the fee is invoiced and due once the banners are installed.				
If the order is cancelled within ninety (90) days of installation date,				
the deposit will be forfeited.				
Sponsorship				
Charity Organisations (with DGR Status)				
Rate - Charity Organisations	Market	per banner,	30.00	0%
		per week		
Not for Profit				
Not for Profit Rate	Market	per banner,	68.00	0%
		per week		
Government				
Government Rate - Premium	Market	per banner,	136.00	0%
Government Rate - City	Market	per week per banner,	109.00	0%
Government Nate - City	Market	per barrier, per week	103.00	0 70
Government Rate - Urban	Market	per banner,	66.00	0%
		per week		
Delivery fees				
Outside the Sydney Metropolitan Area	Market	per campaign	300.00	0%
Within the Sydney Metropolitan Area	Market	per campaign	165.00	0%
Order Variation Fee				
Order Variation Fee	Market	per campaign	450.00	0%
Urgency Fees				
Applicable when installers receive late banner deliveries				
close to the installation date	Morkot	nor compoien	015.00	0%
Urgency Fee	Market	per campaign	815.00	U70

DRAFT SCHEDULE OF FEES & CHARGES 2023/2024				
Description	Pricing Code	Unit of Measure	\$ Fee	GST
<u>EVENTS</u>				
HIRE OF EVENT ASSETS				
Production Items	Market	per item per week	0.00 - 600.00	10%
Scenic Items	Market	per item per week	0.00 - 650.00	10%
Scenic Installations	Partial Cost	per item	Fee + GST	10%
EVENT TICKETING				
Event Ticket	Market	per person	0.00 - 400.00	10%
SALE OF EVENT ITEMS (INCLUDING BANNERS)				
Low Value Item (small size/high volume/standard quality)	Market	per item	0.00 - 200.00	10%
Medium Value Item (medium size/limited volume/good quality)	Market	per item	200.00 - 800.00	10%
High Value Item (large size/very limited volume/ exceptional quality)	Market	per item	600.00 - 1000.00	10%
EVENT PARTICIPATION Stall / Vending Hire				
Stall Hire	Market	per unit	0.00 - 3000.00	10%
Vending Hire Fees	Market	per item	0.00 - 3000.00	10%
Sydney Lunar Festival Dragon Boat Races				
Individual Entrance Fee	Partial Cost	per person	13.00 - 50.00	10%
Team Entrance Fee	Partial Cost	per team	400.00 - 999.00	10%
Marquee Hire Fee	Partial Cost	per unit	450.00 - 650.00	10%
Training Session Fee	Partial Cost	per session	0.00 - 255.00	10%
Insurance Fee	Partial Cost	per person	0.00 - 150.00	10%

DRAFT SCHEDULE OF FEES & CHARGES 2023/2024					
Description	Pricing Code	Unit of Measure	\$ Fee	GST	
<u>LEGAL</u>					
DOCUMENT PREPARATION					
Document					
Positive Covenant or Restriction on the use of land	Full Cost	per document	550.00	10%	
Simple Deed or Agreement	Full Cost	per document	1,650.00	10%	
Short Form Planning Agreement (unamended standard form)	Zero	per document	0.00	10%	
Short Form Planning Agreement (amended)	Full Cost	per document	1,650.00	10%	
Simple or Standard Planning Agreement	Full Cost	per document	5,500.00	10%	
Complex or Non-Standard Planning Agreement	Full Cost	per document	11,000.00	10%	
INFORMATION MANAGEMENT					
CITY RECORDS - FORMAL GIPAA APPLICATIONS					
Formal Access Application (not personal information of					
applicant)					
Application Fee	Legislative	per request	30.00	0%	
Processing Charge	Legislative	per hour	30.00	0%	
Formal Access Application (personal information of applicant)					
Application Fee	Legislative	per request	30.00	0%	
Processing Charge - first 20 hours	Legislative	per request	0.00	0%	
Processing Charge after the first 20 hrs	Legislative	per hour	30.00	0%	
Internal Review	1:1-4:		40.00	00/	
Application Fee	Legislative	per request	40.00	0%	
Discounts on Applications An applicant is entitled to a 50% reduction of	Logialativa	nor request	Fee	0%	
the processing charge if the City is satisfied	Legislative	per request	ree	0%	
that the applicant is suffering from					
financial hardship and/or there is					
a special benefit to the public generally					
CITY RECORDS - INFORMAL GIPAA REQUESTS					
Copies of Documents and Photographs					
Copies of documents and photographs are charged based on the costs incurred by the City.					
Digitisation of plans	Full Cost	per sheet	5.00	0%	
Digitisation of files	Partial Cost	-	25.00	0%	
2.9		per file	_0.00	0,0	
Digitisation (other than of files, photographs and plans)	Full Cost	per request	Fee	0%	
Copies of Photographs					
Digitisation of photograph	Full Cost	per image	20.00	0%	
Licence Fee/Permission to use Copies of Archival Material					
e.g.: as illustrations, for display					
Commercial purpose	Zero	per use	0.00	0%	
Non-Commercial purpose	Zero	per use	0.00	0%	
Student use	Zero	per use	0.00	0%	
SUBPOENA PROCESSING					
Also see fees under Legal category - Document / File					
Preparation for Court					
Conduct Money					
Conduct Money	Full Cost	per application	30.00	0%	

DRAFT SCHEDULE OF FEES & CHARGES 2023/2024				
Description	Pricing Code	Unit of Measure	\$ Fee	GST
<u>FINANCE</u>				
RATES & VALUATION CERTIFICATES				
Section 603 Certificates - Local Government Act 1993				
Normal Fee (by Ministerial Decree)	Legislative	per certificate	95.00	0%
Bulk reprinting of rate notices				
Bulk hardcopy reprinting of rate notices - recovery of charges by the City's supplier	Full Cost	per hour	Fee	10%
SECURITIES				
Fee for Refundable Security Deposits & S7.11 Contributions				
Base Management Fee - BDD pre-2004 where applicable	Partial Cost	Deposit Amt	2.20 %	10%
FINANCE CHARGES				
Enquiry Fees	5 11 0 1	••	50.00	400/
Investigation Fee	Full Cost	per item	50.00	10%
Dishonoured Fee	Dantial Cast		25.00	10%
Cheques, Electronic Transactions, Credit Cards, etc Rates Refunds	Partial Cost	per item	35.00	10%
	Dorticl Cost	nor accoment	E0 00	10%
Rates Refund Fee Presentation Charges	Partial Cost	per assessment	50.00	10%
Presentation Charges Presentations by City staff	Partial Cost	per event	0.00 -	10%
Presentations by City stan	Fartial Cost	per event	2,500.00	10 /0
Presentations/technical advice to visiting organisations	Partial Cost	ner dav	0.00 -	10%
r recontations/teenmout autree to violanty organications	r artial Goot	per event	2,500.00	.070
		•	,	
INTEREST ON OVERDUE DEBTS				
Interest on Overdue Rates				
Per annum rate, calculated daily:				
Interest Rate	Legislative	per assessment	9.00 %	0%
Interest on Other Overdue Debts				
Per annum rate, calculated daily:				•••
Interest Rate	Partial Cost	per debt	9.00 %	0%

DRAFT SCHEDULE OF FEES	& CHARG	ES 2023/2024		
Description	Pricing Code	Unit of Measure	\$ Fee	GST
SUSTAINABILITY				
BUILDING UPGRADE FINANCE				
Previously Environmental Upgrade Agreements				
Administration Fee				
Loan Amount - up to \$50,000	Partial Cost	per agreement	260.00	10%
Loan Amount - \$50,001 to \$200,000	Partial Cost	per agreement	1,300.00	10%
Loan Amount - \$200,001 to \$400,000	Partial Cost	per agreement	3,100.00	10%
Loan Amount - \$400,001 to \$800,000	Partial Cost	per agreement	6,200.00	10%
Loan Amount - \$800,001 to \$1,400,000	Partial Cost	per agreement	11,350.00	10%
Loan Amount - \$1,400,001 to \$2,500,000	Partial Cost	per agreement	11,350.00	10%
Loan Amount - \$2,500,001 to \$4,000,000	Partial Cost	per agreement	11,350.00	10%
Loan Amount - \$4,000,001 to \$8,000,000	Partial Cost	per agreement	11,350.00	10%
Loan Amount - \$8,000,001 to \$12,000,000	Partial Cost	per agreement	11,350.00	10%
Loan Amount - more than \$12,000,000	Partial Cost	per agreement	11,350.00	10%
Other Charges				
Late Payment Fee	Full Cost	per occasion	\$64.00 + court fees	10%
Amendment Fee	Partial Cost	per amendment	360.00	10%
GREEN VILLAGES Green Villages Workshops In the event of the City of Sydney organising a Green Villages workshop for an organisation, the direct costs associated with this workshop may be charged to the organisation.				
Residents Non-Residents Organisations	Market Market Partial Cost	per registrant per registrant by negotiation	0.00 - 60.00 0.00 - 60.00 Fee + GST	10% 10% 10%



Draft Commercial Venue Hire

Fees and Charges 2023/24 Appendix 1

The City of Sydney acknowledges the Gadigal of the Eora Nation as the Traditional Custodians of our local area.



Contents

3 4 5
5
9
7 7 7 8
9
10
10
11
11 13 15 18 21 22 24
25
25 27 28 28

Cover Image: Sydney Town Hall, Sydney – Photo by Katherine Griffiths / City of Sydney

Introduction

The City of Sydney offers several landmark venues for hire, for corporate functions, wedding receptions, live performances, exhibitions, film shoots and other events.

These landmark venues are:

Sydney Town Hall

- Centennial Hall
- Lower Town Hall
- Ancillary venues

Customs House

Barnet Long Room

Paddington Town Hall

Stapleton Hall

These venues are managed on a commercial basis by the City's Venue Management business unit. This document outlines the fees and charges for these landmark venues.




Figure 1. Centennial Hall, Sydney Town Hall - Photo by Paul Patterson / City of Sydney

Overview

The fees and charges for these landmark venues are categorised as follows:

- Venue hire
- Technical services
- Personnel, and
- Miscellaneous.

Venue hire fees are the fees applicable for hiring the venue for a period. These fees are calculated on an hourly rate, subject to a minimum number of hours per event type.

Technical services charges are charges for the hiring of audio and visual equipment. They are most commonly charged on a per item per day basis. However, Venue Management does offer several packages tailored to different types of events.

Personnel charges are charges for technical and event support staffing, to facilitate an event.

Miscellaneous charges relate to ancillary services which may be required to facilitate an event, including building management, sub-hiring, communications technology, and waste removal.

Please note the following in relation to pricing:

- Pricing in this document is valid from 1 July 2023 until 30 June 2024.
- All prices quoted include GST, unless stated otherwise.
- The basis of pricing is market rates, unless stated otherwise.

Hirer categories

The City recognises 2 customer/hirer categories in relation to the hire of landmark venues, as follows:

Category 1 – For profit organisation / individual

- Any organisation (including federal / state governments) that operate their business with the purpose of generating revenue, and whose event may or may not contribute to that goal of revenue generation.
- A group or individual who, although their event has no revenue generation purpose, is holding a private activity (e.g. wedding, reception, dinner, meeting, cocktail party, etc).

Category 2 - Not-for-profit organisation

- Any organisation that does not operate to derive any profit, personal gain or benefits from its operation and whose purpose is to benefit the community through its activities.
- This includes charities and community organisations, both of which may aim to raise funds of which are spent on benefitting the wider community.
- To be considered as a Category 2 customer/hirer, the organisation must provide the City with a copy of their Letter of Incorporation or evidence of not-for-profit status.

Venue hire rates

The Venue Management unit will negotiate a venue hire rate for landmark venues with customers, based on the nature and the requirements of the booking.

The factors which may be considered by Venue Management, when negotiating a venue hire rate are outlined below.

Subsidised rates

- Subsidised rates (for venue hire only) may be available to registered not-for-profit and charitable organisations, and to public schools based in the local government area.
- Eligible customers may receive a discount of up to 50% on venue hire charges.
- Subsidised rates are not applicable to other fees and charges related to the booking (such as
 equipment hire, personnel and miscellaneous charges).
- To be eligible for subsidised rates, the hirer must be a registered not-for-profit organisation at the time of signing their event contract. Subsidised rates will not be backdated or applied retrospectively.
- Subsidised rates may be offered in conjunction with other promotions or seasonal pricing. This
 will be at the discretion of the City and subject to relevant terms and conditions.

Seasonal pricing

- Seasonal pricing / rate adjustments may apply.
- Where seasonal rates are applied, the base rate advertised below may increase or decrease accordingly.
- Seasonal rates may be applied to all or part of the booking period, or to individual days, at the discretion of the City.

Bundled / all-inclusive / package rates

- The City may, where appropriate, negotiate a bundled / all-inclusive / package rate, which
 incorporates charges for several different services and fees.
- This rate may be charged on a per person or per hour basis, or as a lump sum amount, or another applicable basis.
- This rate may include charges for third party suppliers required to facilitate the event and may include commissions or mark-ups, as appropriate.

Exhibitions

- Standard rates, including a total minimum venue hire charge, apply to exhibitions with a duration of 14 days or less.
- Fees and charges for exhibitions with a duration of 15 days or more are subject to negotiation.

Multiple day/long duration events

- The venue hire rate for multiple day events (of any type, excluding exhibitions) of 3 or more days are subject to negotiation.
- The venue hire rate for events that are of a long duration (15 days or more, excluding exhibitions), and occupy the majority of spaces of a single building (ie: Sydney Town Hall), are subject to negotiation.

Promotions

- The City may, from time to time as appropriate, implement and run promotional activities.
- These promotional activities may include, but not be limited to, offering booking incentives, discounts, and value-add incentives.
- Where the City determines to implement and run such promotional activities, the rate will be determined by the City as it sees fit, and in line with market conditions.

Performing Arts technical services rates

 The City may, from time to time, elect to support the performing arts by offering co-promotional, tiered, or seasonal rates on technical equipment and services.

These rates will only be available upon application to eligible hirers for live performance and performing arts events.

Support for Grant Recipients

 Not-for-Profit organisations awarded a venue hire support grant from the City (either in cash or value-in-kind) to be used towards a landmark venue hire booking, will be entitled to a 25% reduction on their technical equipment hire fees.



Figure 2. Barnet Long Room, Customs House at Circular Quay – Photo by Anna Kucera / City of Sydney

Sydney Town Hall

Centennial Hall and Vestibule

Category	Total minimum hours per day	Total minimum venue hire charge (\$)	Hourly rate ¹
Catered rate	15	13,875	1,125
Standard rate	15	16,875	1,125
Standard half day rate	8	11,040	1,380
Elections	12	29,640	2,470
Load-in / load-out full day	-	-	By negotiation
Non-performance day	-	-	By negotiation

¹ Hourly rate is the rate charged per hour, over and above the total minimum venue hire charge.

These venues are not hired on an individual hourly rate, so the hourly rate only applies where the duration of the booking exceeds the total minimum hours per day.

Lower Town Hall

Category	Total minimum hours per day	Total minimum venue hire charge (\$)	Hourly rate
Standard rate	4	2,740	685
Exhibition ¹ (1-2 days)	10	6,850	685
Exhibition ¹ (3-14 days)	10	5,400	540
Exhibition ¹ (15 days+)	-	Upon application	Upon application
Elections ²	12	13,800	1,150
Load-in / load-out full day	_	-	By negotiation
Non-performance day	-	-	By negotiation

¹ One combined patron entrance / exit only

² Separate patron entrance and exit

Ancillary venues

Category	Total minimum hours per day	Total minimum venue hire charge (\$)	Hourly rate ¹
Lower Town Hall Foyer	4	660	165
Marconi Room (composite)	4	1,280	320
Marconi Terrace	4	2,120	530
Southern Function Room	4	620	155
Treasury Room	4	620	155
The Vault	4	620	155
Vestibule ²	5	4,275	855
VIP Boardroom	4	420	105

¹ Hourly rate is the rate charged per hour, over and above the total minimum venue hire charge. These venues are not hired on an individual hourly rate, so the hourly rate only applies where the duration of the booking exceeds the total minimum hours per day.

 $^{^2}$ Hiring of the Vestibule is at the discretion of the City and does not include access to Centennial Hall.

Customs House

Barnet Long Room

Venue hire is inclusive of the Barnet Long Room, pre-function rooms, balcony and boardroom.

Category	Total minimum hours per day	Total minimum venue hire charge (\$)	Hourly rate ¹
Evening rate	5	2,350	470
Half day rate (until 1:00pm)	4	1,880	470
Standard day rate	8	2,560	320
Exhibition	10	3,700	370
Load-in / load-out full day	-	_	By negotiation

¹ Hourly rate is the rate charged per hour, over and above the total minimum venue hire charge. These venues are not hired on an individual hourly rate, so the hourly rate only applies where the duration of the booking exceeds the total minimum hours per day.



Figure 3. Customs House, Circular Quay – Photo by Katherine Griffiths / City of Sydney

Paddington Town Hall

Stapleton Hall

Inclusive of the bar, pre-function area and Oxford Street balcony.

Category	Total minimum hours per day	Total minimum venue hire charge (\$)	Hourly rate ¹
Half-day (until 2:00 pm)	5	2,100	420
Full day / evening	12	3,600	300
Exhibition (3-14 days)	10	2,850	285
Exhibition (15 days+)	10	POA	POA
Load in / load out full day	10	300	3,000
Post event load out ²	4	1,140	285

¹ Hourly rate is the rate charged per hour, over and above the total minimum venue hire charge. These venues are not hired on an individual hourly rate, so the hourly rate only applies where the duration of the booking exceeds the total minimum hours per day.

² Post-event load-out is the rate charged the day after the event and is subject to availability.

Equipment charges (all venues)

Audio equipment

All charges are per item (each), unless stated otherwise.

Prices are for equipment hire only. Personnel charges are additional, unless noted. All equipment and packages offered are subject to availability.

Charges for season equipment rental periods greater than 1 week, and / or turnkey solutions will be by quotation.

Speakers	Day rate each (\$)	Weekly rate each (\$)
Portable PA 2 speaker package	425	1,275
Portable PA 4 speaker package	550	1,650
Portable PA 6 speaker package	675	2,025
Portable PA 8 speaker package	700	2,100
Portable PA – Ti10 line array	1,000	3,000
Speaker – personal monitor	50	150
Speaker – foldback	90	270
Speaker – full range	105	315
Speaker – sub	115	345
Speaker – amplifier	75	225
Media splitter	125	375

Mixing console	Day rate each (\$)	Weekly rate each (\$)
Mixing console – Small format	150	450
Mixing console – Medium format	300	900
Mixing console – Large format	600	1800
Audio recording – archival	175	N/A
CDJ2000 DJ deck + mixer	350	1,050

Audio systems	Day rate each (\$)	Weekly rate each (\$)
Marconi and Southern Function Room audio system	350	1,050
Vestibule audio system	250	750
Externally sourced audio equipment / services	Cost + 20% service fee	Cost + 20% service fee

Microphones and communication	Day rate each (\$)	Weekly rate each (\$)
Microphone – cabled	15	45
Wireless comms – belt pack	115	345
Wireless – handheld radio microphone	165	495
Wireless – headset or lapel radio microphone	185	555
Wireless – in ear monitor	165	495

Lighting equipment

All charges are per item (each), unless stated otherwise.

Prices are for equipment hire only. Personnel charges are additional, unless noted. All equipment and packages offered are subject to availability.

Charges for season equipment rental periods greater than 1 week, and / or turnkey solutions will be by quotation.

Lighting packages	Day rate each (\$)	Weekly rate each (\$)
Lighting package – Base	3,000	9,000
Lighting package – Enhanced	4,000	12,000
Lighting package – comprehensive	5,000	15,000
Lighting package – floor package moving head spot	600	1,800
Lighting package – The Vestibule	750	2,250
Lighting package – Centennial Hall walls & ceiling	1,500	4,500
Lighting package – LTH additional room lighting (base)	900	2,700
Lighting package – LTH stage wash	290	870

Light equipment	Day rate each (\$)	Weekly rate each (\$)
Light – LED par	30	90
Light – LED panel light (film/TV style)	75	225
Light – battery LED (6 pack)	180	540
Light – moving head profile / wash	175	525
Light – conventional	15	45
Light – follow spot	200	600
Light – festoon	75	225
Lighting desk – portable	100	300
Lighting desk – grand MA	350	1,050
Lighting desk – grand MA full size	500	1,500

Effect equipment	Day rate each (\$)	Weekly rate each (\$)
Hazer – JEM 365	250	750
Low fog – look solutions HP	500	1,500
Mirror ball	170	510
3 phase distribution board	75	225
Power lock – 25m 200A cable	150	450
Power lock – 200A distro	300	900
Externally sourced lighting equipment / services	Cost + 20% service fee	Cost + 20% service fee

Vision equipment

All charges are per item (each), unless stated otherwise.

Prices are for equipment hire only. Personnel charges are additional, unless noted. All equipment and packages offered are subject to availability.

Charges for season equipment rental periods greater than 1 week, and / or turnkey solutions will be by quotation.

Camera and broadcast equipment	Day rate each (\$)	Weekly rate each (\$)
Broadcast camera package (includes body, lens, tripod, demands and monitor)	600	1,800
Camera package – MFT lens (includes body, lens and tripod)	300	900
Camera – PTZ	175	525
Camera – PTZ controller	150	450
Camera – PTZ camera package (includes 4 x PTZ cameras and controller)	750	2,250
Camera ISO recording rack	150	450

Monitors	Day rate each (\$)	Weekly rate each (\$)
Monitor – portable digital signage (LED display 65")	150	450
Monitor – portable digital signage (LED display 75")	180	540
Monitor – foldback / comfort	125	375
Monitor – preview	75	225

Projectors	Day rate each (\$)	Weekly rate each (\$)
Projector – desktop / meeting room	450	1,350
Projector – medium format	750	2,250
Projector – large format	1,250	3,750
Projector lens – short throw	325	975
Projector lens – medium throw	275	825
Projector lens – long throw	375	1,125

Projection screens	Day rate each (\$)	Weekly rate each (\$)
Projection screen 14' x 8' – front or rear project	225	675
Projection screen 16' x 9' – front or rear project	250	750
Projection screen 20' x 11' – front project only	300	900
Projection screen 24' x 11' – front project only	350	1,050
Projection screen 30' x 10' – front project only	375	1,125
Projection screen 12m x 4m – front project only	600	1,800

Vision equipment	Day rate each (\$)	Weekly rate each (\$)
Vision switcher – ATEM u	175	525
Vision switcher – constellation HD	500	1,500
Vision switcher – Barco S3	1,250	3,750
Vision switcher surface – ATEM	300	900
Vision switcher surface – Barco EC50	500	1,500
Wireless SDI/HDMI system (per channel)	150	450
Vision scaler / converter	100	300
Vison micro converter	25	75

Other equipment	Day rate each (\$)	Weekly rate each (\$)
Chairman's timer	125	375
Computer – laptop	150	450
Wireless presenter	75	225

Audio and visual packages

All charges are per day, unless stated otherwise.

Day rates include set-up and pack-down, unless stated otherwise.

Charges for season equipment rental periods greater than 1 week, and / or turnkey solutions will be by quotation.

Centennial Hall	Day rate each (\$)	Weekly rate each (\$)
Single screen 16' x 9' projection package	3,500	10,500
Single screen 20' x 11' projection package	4,500	13,500
Single screen 24' x 13.5' projection package	5,250	15,750
Single screen 30' x 11' projection package (blend)	6,750	20,250
Single screen 12m x 4m projection package (blend)	8,000	24,000
Dual screen 16' x 9' projection package	5,500	16,500
Dual screen 20' x 11' projection package	6,750	20,250
Centre single screen 24' x 13.5" + dual screens 8' x 14' projection package	9,250	27,750
Centre single screen 24' x 13.5" + dual screens 9' x 16' projection package	9,750	29,250
Externally sourced vision equipment / services	Cost + 20% service fee	Cost + 20% service fee

Lower Town Hall	Day rate each (\$) ¹	Weekly rate each (\$) ¹
Single screen AV package (includes vision, audio, lighting and draping)	4,500	13,500
Dual screen AV package (includes vision, audio, lighting and draping)	5,500	16,500

¹ Includes set-up / pack-down labour

Marconi Room and Southern Function Room	Day rate each (\$)	Weekly rate each (\$)
Live video stream of Centennial Hall	200	600
AV Systems	550	1,650

Ancillary venues (all)	Day rate each (\$)	Weekly rate each (\$)
Portable projector and screen	1,350	4,050
Portable projector, screen and PA	1,600	4.800
AV control rack (vision switcher, audio mixer and radio mic x 2)	450	1,350



Figure 4. Paddington Town Hall, Paddington – Photo by Paul Patterson / City of Sydney

Production suites	Hourly rate each (\$) ¹	Daily rate each (\$) ²
Vision – edit suite (Minimum hours – 3 hours, minimum staffing 1 operator)	125	1,000
Vision – package recording (Minimum hours – 3 hours, minimum staffing 2 operators)	175	1,400
Vision – camera control suite (Minimum hours – 4 hours, minimum staffing 1 operator)	150	1,200
Vision – broadcast suite (Minimum hours – 5 hours, minimum staffing 2 operators)	250	2,000
Audio – Edit Suite (Minimum hours – 2 hours, minimum staffing 1 operator)	125	1,000
Audio – record / broadcast suite (Minimum hours – 5 hours, minimum staffing 1 operator)	250	2,000
Full audio and video broadcast suite (Minimum hours – 5 hours, minimum staffing 2 operators)	450	3,600

¹ Facilities only – minimum labour requirements apply

 $^{^{2}}$ Facilities only after 8 hours of hourly rate – minimum labour requirements apply

Additional technology	Unit of measure	Rate (\$)
Internet connection – Barnet Long Room only	Each per day	100
High speed internet connection – Sydney Town Hall	Per line, per day	125
Streaming service	Per event	On application

Rigging equipment

All charges are per item (each), unless stated otherwise.

Prices are for equipment hire only. Personnel charges are additional, unless noted. All equipment and packages offered are subject to availability.

Charges for season equipment rental periods greater than 1 week, and / or turnkey solutions will be by quotation.

Rigging equipment	Day rate each (\$)	Weekly rate each (\$)
Chain hoist – temporary	160	480
Chain hoist – installed	180	540
Chain hoist motor control – 16 Way with pendant	350	1,050
Truss section – HD 33 tri	25	75
Truss section – F34 / HD square	25	75
Truss section – F45 square	35	105
Truss section – pre-rig	45	135
Truss section – HD stacking truss	55	165
Truss section – F34 circle section	40	120
Truss section – F34 corner / block	30	90
Truss – base plate	20	60
Top and bottom rigging – per point	25	75
Externally sourced rigging equipment / services	Cost + 20% service fee	Cost + 20% service fee

Staging equipment and services

All charges are per item, unless stated otherwise.

Prices are for equipment hire only. Personnel charges are additional, unless noted. All equipment and packages offered are subject to availability.

Charges for season equipment rental periods greater than 1 week, and / or turnkey solutions will be by quotation.

Furniture and equipment ¹	Unit of measure	Rate (\$)
Carpet Runner Centennial Hall – front steps to eastern corridor	Per booking	300
Carpet Runner Centennial Hall – centre aisle	Per booking	500
Bar stool	Per booking	35
Tub chair	Per booking	45
Flip chart including pads and pens	Per booking	25
Lectern – Perspex	Each per week	125
Lectern – Procson	Each per week	75
Piano – Fazioli	Per booking	990
Piano – Kawai GX6	Per booking	770
Piano tuning – each	Per callout	300
DJ desk – black with skirt	Per week	75
Externally sourced staging equipment / services	Cost + 20% service fee	Cost + 20% service fee

¹ Available at Sydney Town Hall only

Stage and stage equipment ¹	Unit of measure	Rate (\$)
Riser – decks	Each per week	75
Riser – handrail section - 1.2m	Each per week	35
Riser – kick rail / chair stop - 2.4m	Each per week	10
Riser – treads	Each per week	125
Riser – choir A step extension	Each per week	500
Riser – choir B step extension	Each per week	500
Riser – choir G step extension	Each per week	300
Riser – stage lip extension 18.0mW x 0.9mD	Each per week	600
Riser – stage lip extension 18.0mW x 1.2mD	Each per week	750
Riser – stage lip extension 18.0mW x 1.8mD	Each per week	1,125
Riser – stage lip extension 18.0mW x 2.4mD	Each per week	1,125
Riser – additional production desk	Each per week	60

¹ Available at Sydney Town Hall only

Soft goods and draping

All charges are per item, unless stated otherwise.

Prices are for equipment hire only. Personnel charges are additional, unless noted. All equipment and packages offered are subject to availability.

Charges for season equipment rental periods greater than 1 week, and / or turnkey solutions will be by quotation.

Soft goods and draping	Unit of measure	Rate (\$)
Curtain track – 6m	Each per week	75
Drape – black wool 6.0mW x 4.5mH	Each per week	110
Drape – black wool 4.75w x 10.0mH	Each per week	150
Drape – black wool pipe and drape	Each per week	45
Drape – black molten 2.4mW x 6.0mH	Each per week	45
Drape – black wool gallery masking	Each per week	180
Drape – black wool LTH screen masking	Each per week	200
Drape – Scrim or Cyc 6mH	Each per week	400
Drape – Scrim or Cyc 9mH	Each per week	600
Pipe and drape – base plate and push up pole	Each per week	25
Pipe and drape – cross bar	Each per week	10
Pipe and drape – drape	Each per week	40
Pipe and drape – operator surround	Each per week	100
Externally sourced soft goods / draping equipment / services	-	Cost + 20% service fee

Personnel and other additional charges (all venues)

Personnel

Personnel rates are applicable to all venues and external locations under the management of the Venue Management business unit.

The following conditions apply to all personnel charges.

- 1. A minimum 4-hour call applies to all personnel charges.
- 2. All rates are per person per hour.
- 3. A public holiday loading/surcharge will apply to **ALL PERSONNEL**. This is charged at 175% of the standard Monday to Saturday hourly rate.

Operations and front of house staff	Time period	Rate/hour (\$)
Cleaner	Monday to Saturday	60
Cleaner	Sunday	90
Operations supervisor	Monday to Saturday	95
Operations supervisor	Sunday	135
Operations crew	Monday to Saturday	70
Operations crew	Sunday	85
Usher	Monday to Saturday	50
Usher	Sunday	65
Cloakroom attendant	Monday to Saturday	50
Cloakroom attendant	Sunday	65

Security staff	Time periods	Rate/hour (\$)
Security guard / RSA Marshall	Monday to Saturday	67.50
Security guard / RSA Marshall	Sunday	98.50
Loading dock attendant	Monday to Saturday	67.50
Loading dock attendant	Sunday	98.50

Technical staff	Time periods	Rate/hour (\$)
Set-up crew	Monday to Saturday	85
Set-up crew	Sunday	105
Technical crew	Monday to Saturday	95
Technical crew	Sunday	115
Operator	Monday to Saturday	102
Operator	Sunday	125
Senior operator	Monday to Saturday	110
Senior operator	Sunday	135
Specialist operators	Monday to Sunday	POA
Technical / Production Manager	Monday to Saturday	140
Technical / Production Manager	Sunday	175

Miscellaneous

Event facilitation	Unit of measure	Rate (\$)
Sydney Town Hall fire isolation – minimum isolation time 4-hours (including 1 hour for haze to clear)	Per hour	260
Paddington Town Hall fire isolation – minimum isolation time 4-hours (including 1 hour for haze to clear)	Per hour	150
Loading dock traffic management fee – Sydney Town Hall only	Per occasion	POA
Centennial Hall clerestory window black out	Each per occasion	POA
Paddington Town Hall catering facilities deep clean (when kitchen/bar used)	Per occasion	550
Catering facilities – catering stand asides only	Per hour	265 ¹
Catering facilities deep clean – catering stand asides only	Per occasion	550

¹ Minimum 4 hours per day

Waste	Unit of measure	Rate (\$)
Refuse collection fee – at cost to Council	On quotation	Cost to Council
Waste removal – clothing sales and bulk rubbish	Each per occasion	POA

Commercial Venue Hire

Other	Unit of measure	Rate (\$)
Goods and services booked on behalf of Hirer (sub hire services)	-	Cost to Council + 20%
Filming and photography – all locations Ultra-Low	1-hour call	250
Filming and photography – all locations Low Impact	2-hour call	750
Filming and photography – all locations Medium Impact	4-hour call	1,500
Filming and photography – all locations high impact	6-hour call	3,000
Contract revision fee	Each	250
Heritage tap roll	Each	35

Surcharges / bonds

Category	Unit of measure	Rate (\$)
Venue hire security bond	Per booking	2,500


Public liability insurance

All parties hiring City facilities are required to provide proof of \$10 million public liability insurance before a venue booking can be confirmed.

Individuals and small community groups unable to provide insurance cover may apply to be covered under the City's Community Engagement Liability Policy, at the following rates.

Category	Unit of measure	Rate (\$)
Level 1 Venue hire fee < \$450 excluding GST	Per booking	30
Level 2 Venue hire fee \$450-\$1,800 excluding GST	Per booking	110
Level 3 Venue hire fee > \$1,800 excluding GST	Per booking	225





Fees and Charges 2023/24 Appendix 2

The City of Sydney acknowledges the Gadigal of the Eora Nation as the Traditional Custodians of our local area.



Contents

Civic Spaces,	Parks	and	Spor	ting
---------------	-------	-----	------	------

Fields	2
Introduction	2
Civic Spaces	3
Iconic parks	5
Neighbourhood parks	6
Pocket parks	8
Sporting Fields	21

Cover Image: Womerah Gardens, Darlinghurst – Photo by Renee Nowytarger, City of Sydney

Introduction

The City of Sydney's parks and open spaces are amongst the community's most highly valued assets, providing for the diverse recreational needs of our communities. Our park and open space network encompass approximately 212ha throughout the local government area, providing both active and passive places for the community's use and enjoyment.

There are over 400 parks and open spaces of various sizes, from pocket parks to extensive regional parklands, as well as civic spaces. They are broadly categorised, as follows:

Civic spaces are formal public spaces, usually in an urban setting. Civic spaces include squares, plazas and malls, or spaces associated with the forecourt of a building. These spaces are usually hard surfaced, but may accommodate passive recreation, depending on their size.

Iconic parks are parks that are of cultural and historical significance, or of a significant size or prominent location. These parks have high visitation rates from surrounding suburbs, the whole of the City of Sydney or broader than the City, including tourists.

Neighbourhood parks are larger parks within villages and suburbs that have high visitation rates and have greater levels of amenity and infrastructure. These parks usually incorporate areas of turf, trees and garden beds. Depending on their size, these parks can support a variety of functions, including unstructured recreation and organised sport. Neighbourhood parks may also include facilities such as sports fields, with playgrounds and toilets.

Pocket parks are smaller parks and reserves, of less than 2,000m2 in area, some of which may be built on street closures. These parks provide informal recreational areas, serving surrounding residents, and usually only accommodate a single function, such as usage as a playground. Some limited facilities may be provided.

Sports fields are areas of landscaped turf and synthetic surfaces purposed for club and professional sport, both games and training.

This document lists the individual parks, sports fields and open spaces within the City of Sydney local government area.

Civic Spaces

List of Civic spaces in the City of Sydney local government area

Civic Spaces are formal public spaces, usually in an urban setting. Civic spaces include squares, plazas and malls, or spaces associated with the forecourt of a building. These spaces are usually hard surfaced, but may accommodate passive recreation, depending on their size. Civic spaces in the City of Sydney are listed below:

Civic space name	Address	Suburb
Jubilee Fountain Plaza	Glebe Point Road, corner of Parramatta Road	Camperdown
Chard Stairs streetscape	Forbes Street, between St Peters Lane and William Street	Darlinghurst
International Square	William Street / Kings Cross Tunnel	Darlinghurst
Oxford Square	Oxford Square, Burton Street and Riley Street	Darlinghurst
Taylor Square	corner of Oxford Street and Bourke Street	Darlinghurst
Wilson Street open space	between Ivy Street and Ivy Lane	Darlington
Erskineville Square	Erskineville Road, between Charles Street and Burren Street	Erskineville
Dixon Street streetscape 1	Dixon Street, between Little Hay Street and Goulburn Street	Haymarket
Dixon Street streetscape 2	Dixon Street, between Little Hay Street and Goulburn Street	Haymarket
Railway Square	1 Eddy Avenue, east of intersection between Pitt Street, George Street, Quay Street and Lee Street	Haymarket
Agar Steps	between Kent Street and Observatory Hill, adjacent to 96-108 Kent Street	Millers Point
Georgina Street civic space	Georgina Street at Fitzroy Lane	Newtown
Josephson Street streetscape	corner of Flinders Street	Paddington
Llankelly Place civic space	Llankelly Place, between Darlinghurst Road and Springfield Mall	Potts Point
Orwell Street civic space	17A Orwell Street	Potts Point
Springfield Gardens	Springfield Avenue	Potts Point

Civic space name	Address	Suburb
Ward Avenue civic space	corner of Ward Avenue and Roslyn Street	Potts Point
Miller Street civic space	Miller Street Plaza, 55A Miller Street	Pyrmont
Pyrmont Street civic space	corner of Pyrmont Bridge Road	Pyrmont
Scott Street Plaza	52A Harris Street	Pyrmont
High Holborn Street streetscape	corner of Cleveland Street	Surry Hills
Cathedral Square	College Street	Sydney
Chifley Square	Hunter Street, between Elizabeth Street and Phillip Street	Sydney
Customs House Square	31A Alfred Street, between Young Street and Loftus Street	Sydney
Gateway Building Reserve	Alfred Street, between Loftus Street and Pitt Street	Sydney
Herald Square	Alfred Street, between Pitt Street and George Street	Sydney
Regimental Square	Wynyard Street, corner of George Street	Sydney
Richard Johnson Square	Bligh Street, corner of Hunter Street	Sydney
Scout Place	Alfred Street, between Phillip Street and Young Street	Sydney
Sydney Square	George Street, between Town Hall and St Andrews Cathedral	Sydney
Sydney Place civic space	between Dowling Street and McElhone Street	Woolloomooloo
Tom Uren Place	90-94 Bourke Street	Woolloomooloo

Iconic parks

List of iconic parks in the City of Sydney local government area

Iconic parks have cultural and historical significance, or of a significant size or prominent location. These parks have high visitation rates from surrounding suburbs, the whole of the City of Sydney or broader than the City, including tourists. Iconic parks in the City of Sydney are listed below:

Iconic park name	Address	Suburb
Sydney Park	Sydney Park Road	Alexandria
Bicentennial Park No. 2	Federal Road	Annandale
Federal Park No. 1	363 Nelson Street	Annandale
Federal Park No. 2	363 Nelson Street	Annandale
Victoria Park	1001 City Road	Camperdown
Arthur McElhone Reserve	1A Billyard Avenue	Elizabeth Bay
Harold Park	91A Ross Street	Forest Lodge
Bicentennial Park No. 1	Federal Road	Glebe
Dr H J Foley Rest Park	140 Glebe Point Road	Glebe
Jubilee Park	2 Federal Road	Glebe
Wentworth Park	9 Wentworth Park Road	Glebe
Belmore Park	(west of Railway), 191 Hay Street	Haymarket
Observatory Hill Park	1001 Upper Fort Street	Millers Point
Pirrama Park	20-24 Pirrama Road	Pyrmont
Redfern Park	51 Redfern Street	Redfern
Rushcutters Bay Park	6 Waratah Street	Rushcutters Bay
Prince Alfred Park	1003 Chalmers Street	Surry Hills
Hyde Park North	110 Elizabeth Street	Sydney
Hyde Park South	120 Elizabeth Street	Sydney
Macquarie Place Park	36 Bridge Street	Sydney
Wynyard Park	1001 York Street	Sydney
Cook & Phillip Park	1B Cathedral Street	Woolloomooloo
The Drying Green	103 Portman Street	Zetland

Neighbourhood parks

List of neighbourhood parks in the City of Sydney local government area

Neighbourhood parks are larger parks within villages and suburbs that have high visitation rates and have greater levels of amenity and infrastructure. These parks usually incorporate areas of turf, trees and garden beds. Depending on their size, these parks can support a variety of functions, including unstructured recreation and organised sport. Neighbourhood parks may also include facilities such as sports fields, with playgrounds and toilets. Neighbourhood parks in the City of Sydney are listed below:

Neighbourhood park name	Address	Suburb
Alexandria Park	10 Buckland Street	Alexandria
Perry Park	1B Maddox Street, corner of Bourke Road	Alexandria
Beaconsfield Park	54 Queen Street	Beaconsfield
Chippendale Green	48 O'Connor Street	Chippendale
Peace Park	70-80 Myrtle Street, between Pine Street and Buckland Street	Chippendale
Green Park	301 Victoria Street, corner of Burton Street and Darlinghurst Road	Darlinghurst
Charles Kernan Reserve	296-304 Abercrombie Street	Darlington
Beare Park	13 Esplanade Road	Elizabeth Bay
Fitzroy Gardens	64-68 Macleay Street	Elizabeth Bay
Harry Noble Reserve	1A Elliott Avenue, corner of Swanson Street	Erskineville
Wood Street Playground	22 Wood Street	Forest Lodge
Blackwattle Bay Park	55 Leichhardt Street	Glebe
Glebe Foreshore Walk East	between Cook Street and Ferry Road	Glebe
Glebe Foreshore Walk Stage 5	1 Taylor St Glebe, between Ferry Road and Bridge Road	Glebe
Glebe Foreshore Walk West	Foreshore walk, between Glebe Point Road and Leichhardt Street	Glebe
Pope Paul VI Reserve	505A Glebe Point Road, corner of Federal Road	Glebe
Hollis Park	168-184 Wilson Street	Newtown

Neighbourhood park name	Address	Suburb
Embarkation Park	82 Cowper Wharf Road, entrance to park off Victoria Street	Potts Point
Giba Park	2A Point Street	Pyrmont
James Watkinson Reserve	1A Mill Street	Pyrmont
Garraway Park	101C Dalmeny Avenue	Rosebery
Kimberley Grove Reserve	81 Dalmeny Avenue, corner of Kimberley Grove	Rosebery
Turruwul Park	115 Rothschild Avenue	Rosebery
Eddie Ward Park	45 Marlborough Street, corner of Devonshire Street	Surry Hills
Harmony Park	147 Goulburn Street, corner of Brisbane Street	Surry Hills
Shannon Reserve	450 Crown Street	Surry Hills
Lang Park	1 Lang Street, corner of York Street	Sydney
Crown Park	22A Crystal Street	Waterloo
Crystal Park	7A Crystal Street	Waterloo
The Rope Walk	10 Archibald Avenue	Waterloo
Waterloo Park	1B Elizabeth Street	Waterloo
Waterloo Park / Mount Carmel	2B Elizabeth Street	Waterloo
Wulaba Park	30 Amelia Street	Waterloo
906 Bourke Street	906 Bourke Street	Zetland
Gunyama Park	17 Zetland Avenue	Zetland
Joynton Park	21 Gadigal Avenue	Zetland
Mary O'Brien Reserve	13A Joynton Avenue	Zetland
Matron Ruby Grant Park	3 Joynton Avenue	Zetland
Nuffield Park	3 Hutchinson Walk	Zetland
Tote Park	7 Grandstand Parade	Zetland

Pocket parks

List of pocket parks in the City of Sydney local government area

Pocket parks are smaller parks and reserves, of less than 2,000m² in area, some of which may be built on street closures. These parks provide informal recreational areas, serving surrounding residents, and usually only accommodate a single function, such as usage as a playground. Some limited facilities may be provided. Pocket parks in the City of Sydney are listed below:

Pocket park name	Address	Suburb
Belmont Street Reserve	between Maddox Street and Harley Street	Alexandria
Belmont Street Streetscape	outside 336 Belmont Street	Alexandria
Bowden Playground	103A Lawrence Street, corner of Harley Street	Alexandria
Daniel Dawson Playground	2-18 Wyndham Street	Alexandria
Dibbs Street Reserve	15-25 Dibbs Street	Alexandria
Green Square	intersection of Bourke Road, O'Riordan Street and Wyndham Street	Alexandria
Jack Shuttleworth Reserve	51 Mitchell Road, corner of Renwick Street	Alexandria
Lawrence Street Closure	outside 274 Lawrence Street	Alexandria
Les White Reserve	170-172 Mitchell Road	Alexandria
Mitchell Road Reserve	40-42 Mitchell Street, corner of Buckland Lane	Alexandria
Renwick Street Playground	42-46 Renwick Street, near corner of Jennings Street	Alexandria
Sheas Creek Shared Path	42A-44 Maddox Street	Alexandria
Munn Reserve	Munn Street, corner of Argyle Place and High Street	Barangaroo
Janet Beirne Reserve	235 Victoria Street	Beaconsfield
McConville Reserve	22A O'Riordan Street	Beaconsfield
City Road Reserve	City Road, corner of Cleveland Street	Camperdown
Larkin Street Park	2-10 Larkin Street	Camperdown
Lyons Rd Reserve	106 Parramatta Road, corner of Lyons Road	Camperdown

Pocket park name	Address	Suburb
The Western Block	19-25 Lyons Road	Camperdown
Whelan Reserve	4010 Centennial Square	Centennial Park
Balfour Street Park	between Wellington Street and O'Connor Street	Chippendale
Daniels Street Reserve	12 Daniels Street	Chippendale
Paints Lane Garden Reserve	corner of Paints Lane and Moorgate Lane	Chippendale
Regent Street Corner Streetscape	Regent Street, corner of Cleveland Street	Chippendale
Smithers Street Pocket Park	Smithers Street, corner of Levey Street	Chippendale
Strickland Park	59-61 Balfour Street	Chippendale
Albert Sloss Reserve	225-245 Palmer Street	Darlinghurst
Arthur Reserve	4 Oswald Lane, corner of Craigend Street	Darlinghurst
Barcom Avenue Park	240-274 Barcom Avenue	Darlinghurst
Chisholm Street Reserve	2-6 Hannam Street, corner of Chisholm Street	Darlinghurst
Frances Newton Reserve	222 Palmer Street	Darlinghurst
Gilligan's Island	1096 Bourke Street (Taylor Square)	Darlinghurst
Kings Lane Reserve	Kings Lane, between Thompson Street and Bourke Street	Darlinghurst
Lacrozia Playground	218-228 Barcom Avenue	Darlinghurst
Nimrod Street Rest Area	14 Nimrod Street, corner of Caldwell Street	Darlinghurst
O'Brien Lane Reserve	237-241 Bourke Street	Darlinghurst
Ronald Shores Reserve	corner of Ward Avenue and Kings Cross Road	Darlinghurst
Rosebank Park	3B Farrell Avenue	Darlinghurst
Surrey Street Playground	69A Surrey Street	Darlinghurst
Three Saints Square	corner Barcom Avenue and Oxford Street	Darlinghurst
Womerah Gardens	25a Womerah Avenue	Darlinghurst
Yurong Street Reserve	corner of Stanley Street	Darlinghurst

Pocket park name	Address	Suburb
Shepherd Street Reserve	corner of Boundary Street	Darlington
Vine Street Playground	1 Thomas Street	Darlington
Vine Street Reserve	39 Vine Street	Darlington
Parbury Lane Park	Lower Fort Street	Dawes Point
Pottinger Park East	3-5 Pottinger Street	Dawes Point
Pottinger Park West	The Paddock, 36-38 Pottinger Street	Dawes Point
Trinity Avenue Playground	24 Trinity Avenue	Dawes Point
John Armstrong Reserve	23A Greenknowe Avenue	Elizabeth Bay
Lawrence Hargrave Reserve	9 Elizabeth Bay Road	Elizabeth Bay
Macleay Reserve	1080 Elizabeth Bay Road	Elizabeth Bay
Rotary Park	1 Ithaca Road	Elizabeth Bay
Ada Villa Terrace	59 Erskineville Road	Erskineville
Albert Street Reserve	1 Albert Street, corner of Baldwin Street	Erskineville
Amy Street Reserve	3-5 Amy Street	Erskineville
Bamal Way	between Coulson Street and Sydney Park Road	Erskineville
Binning Street Reserve	corner of Swanson Street	Erskineville
Burren Street Playground	86-90 Burren Street	Erskineville
Coulson Street Reserve	Coulson Street, corner of Flora Street (opposite Devine Street)	Erskineville
Devine Street Reserve	51 Devine Street, corner of Flora Street and Bray Street	Erskineville
Ellen Lawman Rest Area	116-126 Erskineville Road, between John Street and Charles Street	Erskineville
Erskineville Park and Oval surrounds	147A Mitchell Road, corner of Mitchell Road and Copeland Street	Erskineville
Ethel Street Playground	1B Ethel Street, corner of Clara Street	Erskineville
Flora and Knight Reserve	41-47 Knight Street, corner of Flora Street	Erskineville
George Street Reserve	194 George Street	Erskineville

Pocket park name	Address	Suburb
Green Ban Park	1-5 Ada Villas Terrace, corner of Albert Street and Erskineville Road	Erskineville
Green Bans Park	40-48 Erskineville Road	Erskineville
John Street Rest Area	John Street, corner of Albert Street	Erskineville
Kirsova No. 1 Playground	67 McDonald Street	Erskineville
Kirsova No. 2 Playground	136-140 George Street	Erskineville
Maureen Oliver Reserve	2-4 John Street, corner of Erskineville Road	Erskineville
Pinkstone Playground	16 Septimus Street, corner of Baldwin Street	Erskineville
Bridge Street Rest Area	Bridge Street, corner of Swanson Street	Erskineville
Rochford Street Closure	between Munni Street and Victoria Street	Erskineville
Rochford Street Playground	109-113 Rochford Street	Erskineville
Solander Park	38 Park Street	Erskineville
Swanson Street Reserve	corner of Swanson Street and Railway Parade	Erskineville
Sydney Street Reserve	Sydney Street, at Swanson Street	Erskineville
Albert Street Pocket Park	corner of Albert Street and Burren Street	Eveleigh
Alexander Street Reserve	41 Henderson Road Eveleigh	Eveleigh
South Sydney Rotary Park No. 1	53 Henderson Road	Eveleigh
South Sydney Rotary Park No. 2	53 Henderson Road	Eveleigh
South Sydney Rotary Park No. 3	53 Henderson Road	Eveleigh
Alfred Road Reserve	71 Alfred Road	Forest Lodge
Arcadia Park	93-137 Ross Street	Forest Lodge
Arundel Street Reserve	181 Arundel Street	Forest Lodge
AV Henry Reserve	The Crescent	Forest Lodge
Canal (Water Board) Reserve	9A Minogue Crescent, between Wigram Road and AV Henry Reserve	Forest Lodge
Creek Street Reserve	22 Wood Street, between Wigram Road and Hereford Street	Forest Lodge

Pocket park name	Address	Suburb
Cullen Close Closure	between Ross Street and The Crescent	Forest Lodge
Grattan Close Park	corner of Minogue Crescent	Forest Lodge
JV McMahon Reserve	11 Minogue Crescent	Forest Lodge
Lewis Hoad Reserve	16A Minogue Crescent, between Wigram Rd and the PCYC	Forest Lodge
May Pitt Playground	205-209 St Johns Road	Forest Lodge
Minogue Crescent Reserve	8A Minogue Crescent, between the PCYC and 6-10 Minogue Crescent	Forest Lodge
Orphan School Creek, Caldwell Park (Orphan School Creek)	22 Wood Street	Forest Lodge
PCYC	16 Minogue Crescent	Forest Lodge
Ross Street Playground	22 Minogue Crescent, corner of Charles Street	Forest Lodge
Ross Street Reserve	118C Hereford Street	Forest Lodge
Seamer Street Reserve	74 Catherine Street, corner of Seamer Street	Forest Lodge
Toxteth Park	93-137 Ross Street	Forest Lodge
Wigram Road Reserve	150A Wigram Road	Forest Lodge
Wood Street Lands	4-6 Wood Street	Forest Lodge
Alice Lee Reserve	25 Burton Street	Glebe
Arthur (Paddy) Gray Reserve	55A Hereford Street	Glebe
Blackwattle Playground	47 Leichhardt Street	Glebe
Bridge Road Pocket Park	corner of Colbourne Avenue	Glebe
Cardigan Street Park	17 Cardigan Street, between Darghan Street, Darling Lane, and Darling Street	Glebe
Darghan Street Steps	Darghan Street, corner of Railway Street	Glebe
Ernest Pederson Reserve	24A Ferry Road	Glebe
Glebe Library	186-194 Glebe Point Road, corner of Wigram Road	Glebe
Glebe Street Playground	106 Mitchell Street, corner of Glebe Street	Glebe

Pocket park name	Address	Suburb
Glebe Town Hall Grounds	160 St Johns Road	Glebe
Hegarty Street Steps	Hegarty Street, between John Street and John Lane	Glebe
Jean Cawley Reserve	4 Rosebank Street	Glebe
John Street Reserve	3 John Street, corner of St James Avenue	Glebe
Kirsova Playground No. 3	1C Wigram Lane	Glebe
Lyndhurst Street Reserve	between Bridge Road and Broughton Street	Glebe
Lyndhurst Street Steps	Lyndhurst Street, between Bellevue Street and Bellevue Lane	Glebe
Millard Reserve	38 Wentworth Park Road, corner of St Johns Road	Glebe
Minogue Reserve	2-6 Franklyn Street	Glebe
Mitchell Street Park	between Westmoreland Street and Mount Vernon Lane	Glebe
MJ (Paddy) Doherty Reserve	22 Mitchell Street, corner of Wentworth Street	Glebe
Palmerston Avenue Steps	Palmerston Avenue, between Lombard Street and Bayview Street	Glebe
Quarry Street Streetscape and Steps	Quarry Street and Quarry Lane, between Taylor Street and Avon Street	Glebe
Robyn Kemmis Reserve	20-40 Franklyn Street	Glebe
Sarah Pennington Reserve	Bayview Street	Glebe
St Helens Community Centre	184 Glebe Point Road	Glebe
St James Park	3 Woolley Street	Glebe
Stewart Street Glebe Reserve	Leichhardt Street, corner of Stewart Street	Glebe
Thomas Portley Reserve	64-66 Bellevue Street	Glebe
Tram Stop Reserve	corner of Victoria Road and Maxwell Road	Glebe
West End Community Park	5A Elger Street Glebe	Glebe

Pocket park name	Address	Suburb
William Carlton Gardens	24A Ferry Road	Glebe
York Street Reserve	York Street	Glebe
Argyle Place Park	304 Argyle Place	Millers Point
Clyne Reserve	2 Merriman Street	Millers Point
High Street Gardens	1-1A High Street	Millers Point
Nita McCrae Park	17 Argyle Street	Millers Point
Watson Road Reserve	3 Watson Road	Millers Point
Brown Street Reserve	128 Carillion Avenue	Newtown
Burren Street Reserve	108 Burren Street, corner of Copeland Street	Newtown
Ernest Wright Playground	24 Hordern Street	Newtown
Forbes Street Reserve No. 3	corner of Forbes Street and Darlington Road	Newtown
Goddard Reserve and Goddard Playground	39-43 O'Connell Street	Newtown
Gowrie Street Reserve	119 Gowrie Street	Newtown
Jack Haynes Rest Area	138 Wilson Street, corner of Brocks Lane	Newtown
Lillian Fowler Reserve	27 Angel Street	Newtown
Michael Kelly Rest Area	1A Brocks Lane	Newtown
MJ Hayes Playground	3 Egan Street	Newtown
Mollie Swift Reserve	14 Erskineville Road	Newtown
Mrs Isabella Hill Rest Area	2-18 Harold Street	Newtown
O'Connell Street Park	25-27 O'Connell Street	Newtown
Union Street Playground	135-137 Union Street	Newtown
Wilson Street Reserve No. 1	52-58 Wilson Street	Newtown
Wilson Street Reserve No. 2	238 Wilson Street	Newtown
WJ Thurbon Reserve	5030 Brown Lane	Newtown
Albion Avenue Streetscape	corner of South Dowling Street	Paddington

Pocket park name	Address	Suburb
Barracks Reserve	75A-75B Oxford Street	Paddington
Ethel Turner Park	4 Oatley Road	Paddington
Little Dowling Street Reserve	3 Little Dowling Street	Paddington
Paddington Reservoir Gardens	251-255 Oxford Street	Paddington
Regent Street Reserve	2A Regent Street, corner of Oxford Street	Paddington
Rose Terrace	262A South Dowling Street	Paddington
Stewart Place Reserve	83B Stewart Street	Paddington
Stewart Street Pocket Park	between Regent Street and Bent Street	Paddington
Stewart Street Reserve	between Regent Lane and Bent Street	Paddington
Strong Memorial Reserve	Oxford Street, corner of Elizabeth Street	Paddington
Orwell Street Reserve	17 Orwell Street	Potts Point
St Neot Reserve	24 St Neot Avenue, corner of Macleay Street	Potts Point
Ada Place Streetscape	Ada Place, between Allen Street and Fig Street	Pyrmont
Elizabeth Healy Reserve	53 Pyrmont Bridge Road	Pyrmont
Gipps Street Streetscape	Gipps Street, corner of Harris Street	Pyrmont
Herbert Street Clifftop Walk	25A Herbert Street	Pyrmont
John Street Square	25A Harvey Street	Pyrmont
Jones and John Street Reserve	33A John Street, opposite Jones Street	Pyrmont
Jones Street Pocket Park	130 Jones Street	Pyrmont
Maybanke Park	87-97 Harris Street	Pyrmont
St Bartholomew's Park	52A Harris Street,	Pyrmont
McCredie Reserve	52A Harris Street, adjacent to Bowman Street	Pyrmont
Paradise Reserve	5 Bulwara Road	Pyrmont
Pyrmont Bridge Road Pocket Park	corner of Pyrmont Bridge Road and Harris Street	Pyrmont

Pocket park name	Address	Suburb
Saunders Street Open Space and Cliff Face	12 Quarry Master Drive	Pyrmont
Saunders Street Ramp Area	11B Jones Street	Pyrmont
Scott Street Plaza Bank Area	54 Harris Street	Pyrmont
Baptist Street Reserve	151A Baptist Street Pyrmont	Redfern
Chelsea Street Playground	39-43 Chelsea Street	Redfern
Douglas Street Peoples Park	36-38 Douglas Street	Redfern
Edmund Resch Reserve	791 South Dowling Street, between South Dowling Street and Bourke Street	Redfern
Elizabeth McCrea Playground	39-45 Kepos Street, corner of Zamia Street	Redfern
Gibbons Street Reserve	1B and 1C Gibbons Street	Redfern
Great Buckingham Street Reserve	Great Buckingham Street, near James Street	Redfern
Hansom Cab Place	1A Young Lane	Redfern
Hugo and Vine Reserve	2-40 Hugo Street	Redfern
Jack Floyd Reserve	corner of Regent Street and Redfern Street	Redfern
Jack O'Brien Reserve	87 Kepos Street	Redfern
James Street Community Garden	1 Young Lane	Redfern
James Street Reserve	between Marriott Street and Young Lane	Redfern
Kettle Street Reserve	corner Elizabeth Street	Redfern
Little Cleveland Street Reserve	36 Little Cleveland Street	Redfern
Little Eveleigh Street Reserve	148 Little Eveleigh Street	Redfern
Marriott Street Reserve	Marriott Street, between Boronia Street and Cooper Street	Redfern
Morehead Street Closure	between Redfern Street and Kettle Street	Redfern
Reconciliation Park	13-15 George Street, corner of James Street	Redfern
Redfern Community Centre	12-36 Caroline Street, corner of Hugo Street	Redfern

Pocket park name	Address	Suburb
Stirling Street Park	4 Stirling Street, corner of William Street	Redfern
Telopea Street Closure	corner of Bourke Street	Redfern
Thurlow Street Closure	corner of South Dowling Street	Redfern
Turner Street Reserve	17 Turner Street	Redfern
Yellomundee Park	1B Caroline Street	Redfern
Young Street Closure	corner of Cooper Street	Redfern
Allsorts Park	9A Rosebery Avenue	Rosebery
Bannerman Crescent Reserve	53A Bannerman Crescent	Rosebery
Crete Reserve	1A Rosebery Avenue	Rosebery
El Alamein Reserve	corner of Harcourt Parade and Dalmeny Avenue	Rosebery
Honeykiss Park	3A Rosebery Avenue, Rosebery	Rosebery
Southern Cross Drive Reserve	6050 Southern Cross Drive	Rosebery
Sweetacres Park	26 Rothschild Avenue	Rosebery
Tarakan Reserve	corner of Primrose Avenue and Harcourt Parade	Rosebery
Waratah Street Reserve	6 Waratah Street	Rushcutters Bay
Waratah Street Reserve Playground	6 Waratah Street	Rushcutters Bay
Adelaide Street Reserve	48-50 Adelaide Street	Surry Hills
Arthur Street Closure	corner of South Dowling Street	Surry Hills
Arthur Street Garden	between Collins Lane and Alexander Street	Surry Hills
Arthur Street Reserve	80-84 Arthur Street, corner of Phelps Lane	Surry Hills
Bedford Street Closure	between Buckingham Street and Chalmers Lane	Surry Hills
Cooper Street Reserve	119 -123 Cooper Street	Surry Hills
Edgely Street Reserve	Edgely Street (beside Nickson Street), corner of Devonshire Street	Surry Hills
Fanny Place Playground	446 Bourke Street	Surry Hills

Pocket park name	Address	Suburb
Foveaux Street Reserve	148A Foveaux Street	Surry Hills
Fred Miller Reserve	456-458 Bourke Street	Surry Hills
Frog Hollow Reserve	303-307 Riley Street	Surry Hills
James Hilder Reserve	121-131 Campbell Street	Surry Hills
Parkham Street Reserve	corner of Parkham Street and South Dowling Street	Surry Hills
Reservoir Street Reserve	108 Reservoir Street, corner of Smith Street	Surry Hills
Riley Street Closure	corner of Cleveland Street	Surry Hills
Tudor Street Reserve	at Crown Street	Surry Hills
Wimbo Reserve	560-576 Bourke Street	Surry Hills
Jessie Street Gardens	1-29 Loftus Street	Sydney
Western Distributor Gardens	172 Kent Street	Sydney
King George V Memorial Park	7 Cumberland Street	The Rocks
Ada Place Park	17-21 Ada Place	Ultimo
Fig Lane Park	320-334 Jones Street, corner of Fig Street	Ultimo
Jones Street Terraces	370-374 Jones Street	Ultimo
Macarthur Street Rest Area	Macarthur Street, corner of Bulwara Road	Ultimo
Mary Ann Street Park	54-66 Mary Ann Street, corner of Bulwara Road	Ultimo
McKee Street Reserve	17-33 McKee Street	Ultimo
Mountain Street Reserve	Mountain Street, at Macarthur Street	Ultimo
Quarry Green	Bulwara Rd, intersection with Quarry Street	Ultimo
Wattle and Broadway Rest Area	123 Broadway	Ultimo
Corning Park	10 Broome Street	Waterloo
Douglas Street Playground	70-74 Douglas Street	Waterloo
Dyuralya Square	7-19 Amelia Street	Waterloo

Pocket park name	Address	Suburb
Gadigal Avenue Park	2A Gadigal Avenue, between Lachlan Street and Potter Street	Waterloo
James Cahill Kindergarten Reserve	corner Raglan Street and Elizabeth Street Waterloo	Waterloo
James Henry Deacon Reserve	126 Morehead Street	Waterloo
Kensington Street Reserve	2A Kensington Street between Kellick Street and McEvoy Street	Waterloo
McEvoy Street Pocket Park	McEvoy Street, between Botany Road and Cope Street	Waterloo
Short Street Pocket Park	between Hawksley Street and Bourke Street	Waterloo
The Bakery	2 Cains Place	Waterloo
Tobruk Reserve	3B Elizabeth Street	Waterloo
Vescey Reserve	5 Surrey Lane	Waterloo
Watchful Harry Square	847A South Dowling Street	Waterloo
Bourke Street Park	109-115 Bourke Street, corner of Junction Street	Woolloomooloo
Crown Street Reserve	Crown Street, corner of Robinson Street	Woolloomooloo
Daffodil Park	63 McElhone Street	Woolloomooloo
Forbes Street Reserve 2	Forbes Street, between Cathedral Street and Nicholson Street	Woolloomooloo
Viaduct Area No. 1	Sir John Young Crescent, to Palmer Street	Woolloomooloo
Viaduct Area No. 2	103-107 Bourke Street	Woolloomooloo
Viaduct Area No. 4 Wash Away	136-148 Forbes Street	Woolloomooloo
Walla Mulla Reserve	161-171 Cathedral Street	Woolloomooloo
Woolloomooloo Playground	5030 Dowling Street	Woolloomooloo
Biyanbing Park	8B Victoria Park Parade	Zetland
Buming Park	6A Victoria Park Parade	Zetland
Elizabeth Street Reserve	970 Elizabeth Street, corner of Joynton Avenue	Zetland

Pocket park name	Address	Suburb
Green Square Library and Plaza Park	355 Botany Road	Zetland
Joynton Avenue No. 1	102A Joynton Avenue, between Morris Grove and Gadigal Avenue	Zetland
Joynton Avenue No. 2	104A-106A Joynton Avenue, between Gadigal Avenue and Morris Grove	Zetland
North South Setback No. 1	25A Gadigal Avenue	Zetland
Public Reserve	14A Defries Avenue	Zetland
The Green	3 Merton Street	Zetland
Tilford Street Reserve	1 Tilford Street	Zetland
Woolwash Park	108 Joynton Avenue	Zetland

Sporting Fields

List of level A sporting fields in the City of Sydney local government area

Sports fields are areas of landscaped turf and synthetic surfaces purposed for club and professional sport, both games and training.

Level A sporting fields are provided by Council to facilitate the playing of professional grade sport, and have facilities maintained at that level. A sporting fields in the City of Sydney are listed below:

Sport field name	Address	Suburb
Alan Davidson	Sydney Park Road	Alexandria
Erskineville Oval	corner of Mitchell Road and Copeland Street	Erskineville
Jubilee Oval	2 Northcote Road	Glebe
Redfern Oval	51 Redfern Street	Redfern
Reg Bartley Oval	6 Waratah Street	Rushcutters Bay

List of level B sporting fields in the City of Sydney local government area

Level B sporting fields are provided by the City to facilitate the playing of community sport, and have facilities maintained at an appropriate level. These fields may also be utilised by professional grade sport. B sporting fields in the City of Sydney are listed below:

Sport field name	Address	Suburb
Alexandria Park Oval	10 Buckland Street	Alexandria
Federal Park Sportsfield	363 Nelson Street	Annandale
Wentworth Park Field No. 1	9 Wentworth Park Road	Glebe
Wentworth Park Field No. 2	9 Wentworth Park Road	Glebe
Wentworth Park Field No. 3	9 Wentworth Park Road	Glebe
Wentworth Park Field No. 4	9 Wentworth Park Road	Glebe
Turruwul Park Sportsfield	115 Rothschild Avenue	Rosebery
Waterloo Oval Sportsfield	1B Elizabeth Street	Waterloo

List of synthetic sporting fields in the City of Sydney local government area


The City provides a number of synthetic sporting fields. These all-weather fields help increase the capacity of our sports fields to meet the growing needs of our communities. Synthetic sporting fields in the City of Sydney are listed below:

Sport field name	Address	Suburb
Getiela Synthetic Sportsfield	Park Road	Alexandria
Gunyama Park Synthetic Field	17 Zetland Avenue	Zetland



Figure 1. Gunyama Park, Zetland synthetic playing field – Photo by Chris Southwood/City of Sydney





Draft City Leisure Services

Fees and Charges 2023/24 Appendix 3

The City of Sydney acknowledges the Gadigal of the Eora Nation as the Traditional Custodians of our local area.



Contents

Southwood, City of Sydney

City of Sydney Aquatic and Leisure Centres	2
Overview	2
Customers	3
Access	4
Memberships	6
360 Go (Multi Visit Passes 20 Visits)	6
360 Family Package	6
360 Swim Only Membership	6
360 Pro Health and Fitness Memberships	7
360 Active Health and Fitness Memberships	7
Programs	7
Hydrotherapy (Aquatic Therapy) Classes	8
Swimming and Water Safety – Learn to Swim	8
Exercise Physiology Services	9
Facilities	10
City of Sydney Community Tennis Courts	12
Customers	12
City Access Card Holders	13
Perry Park Recreation Centre	14
Customers	14
Access	14
City Access Card Holders	14
Programs	15
Services	15
City of Sydney Synthetic Sporting Fields	17
Gunyama Park Aquatic and Recreation Centre, Zetland	17
Getiela (Alexandria Park)	17
Customers	18
Programs	18
Services	18
Cover Image: Gunyama Park Aquatic and Recreation Centre, Zetland – Photo by Chris	;

City of Sydney Aquatic and Leisure Centres

Overview

The City of Sydney manages six (6) aquatic and leisure centres across its local government area, providing for the diverse health and fitness needs of our communities, and contributing to their quality of life.

The City of Sydney's six (6) aquatic and leisure centres are:

Centres	Type of Facility	Suburb
Andrew (Boy) Charlton Pool	Outdoor	Sydney
Cook + Phillip Park Aquatic and Fitness Centre	Indoor	Sydney
Ian Thorpe Aquatic Centre	Indoor	Ultimo
Prince Alfred Park Pool	Outdoor	Surry Hills
Victoria Park Pool	Outdoor	Camperdown
Gunyama Park Aquatic and Recreation Centre	Indoor and outdoor	Zetland

Customers

Adult: any person sixteen (16) years and over, who does not qualify for any of the concession categories as outlined below.

Child: three (3) – sixteen (16) years; applies to swimming only.

Children under 3 years: free entry.

Companion Card NSW holders: free entry.

Concession: children under 16, full time students, holders of Commonwealth health care cards, pensioner concession cards, seniors health cards, ImmiCards, ex-carer allowance (child) health care cards, foster child health care cards, low-income health care cards, NSW half-fare entitlement card for job seekers, Department of Veterans Affairs concession cards, or people with proof of an approved Commonwealth concession card.

Concession excludes seniors card holders; verification of concession status may be required.

Spectator all ages:

A person who is accompanying / supervising a child who is participating in a structured program such as learn to swim, squads, school carnival and parties etc. This category also includes the siblings of that child, who may be required to accompany the spectating adult but they themselves are not participating in the program and/or have no intention of using the facilities (i.e.: entering the water).

The City of Sydney and its operators implement supervision requirements which are consistent with the <u>Royal Life Saving Society of Australia Guidelines for Safe Pool Operations</u> and the '<u>Keep</u> Watch at Public Pools' Safety Program.

- Supervising adult: an adult sixteen (16) years and over accompanying a child under ten (10) years of age, the supervising adult must pay the adult entry fee. This category excludes supervising adults of children attending the Learn to Swim program.
- A child five (5) years and under must be supervised by an adult sixteen (16) years and over, who is always expected to accompany the child in the water and be within arm's reach. Therefore, the adult entry fee applies. Children under three (3) years enter for free. Children three (3) and over are charged the child entry fee.
- A child under ten (10) years and over five (5) years must be accompanied by an adult sixteen (16) years and over. Therefore, the adult and child entry fees apply.

.

Access

Glossary:

Sauna and steam room: is only available at Ian Thorpe Aquatic Centre, and is defined separately from swimming pools or aquatic facilities.

Sports hall: is only available at Cook + Phillip Park Pool and is defined separately from fitness facilities.

Aquatic programming: includes Aquarobics, Squads, Learn to Swim, Swimfit and other pay per use water-based programs, as defined by the City and its operators.

Fitness programming: refers to group fitness classes and other pay per use dry / land-based programs, as defined by the City and its operators

Casual entry

Casual pool entry: entry includes use of the swimming pools for recreational and lap swimming only, change facilities and showers. This entry excludes the use of fitness facilities, sports hall, sauna and steam room, aquatic and fitness programming.

Casual family entry: entry includes casual pool entry as described above, for a maximum of two (2) adults and two (2) children.

Casual additional family member: access for an additional family member (beyond two (2) adults and two (2) children) when purchasing a casual family entry. The additional family member entry fee is charged per person at the full entry fee for the relevant category. For example, a family unit including an additional family member sixteen (16) years and over will be charged the adult casual entry fee, in addition to the casual family entry fee.

Casual Gym and Swim Entry: entry includes use of the fitness facilities and swimming pools for recreational and lap swimming only, and use of change facilities and showers. This entry excludes the use of the sports hall, sauna and steam room and aquatic and fitness programming.

Fitness and Aqua Class Entry: entry includes access to one (1) group fitness class and use of the fitness facilities or one (1) aquarobics class and use of the swimming pool for recreational and lap swimming only, and use of change facilities and showers. This excludes the use of the sports hall, sauna and steam room and additional aquatic and fitness programming (excluding the class itself).

Additional Facilities (Charged)

Swim / Steam / Sauna entry: entry includes use of the sauna and steam room (available at Ian Thorpe Aquatic Centre only), swimming pools for recreational and Iap swimming only, and use of change facilities and showers. This entry excludes the use of the fitness facilities, sports hall, aquatic and fitness programming.

Casual sports hall entry: includes use of the sports hall (available at Cook + Phillip Park Aquatic and Fitness Centre only), and use of change facilities and showers. This entry excludes the use of the swimming pools, fitness facilities, sauna and steam room, aquatic and fitness programming.

City Leisure Services

Access card holders

Resident City Access Card holders: Resident City Access Card holders are residents of the City of Sydney local government area and receive subsidised entry to the City's aquatic and leisure centres. Access is provided during peak and off-peak times, i.e.: throughout all operational hours.

Non-resident City Access Card holders: Non-Resident City Access Card holders are not residents of the City of Sydney local government area. These patrons receive subsidised entry to the City's aguatic and leisure centres during off-peak times only.

Off-peak Times: include weekdays between 8am and 3pm, and after 7pm, and weekends after 1pm.

Please contact the City of Sydney for details on eligibility and how to apply on 02 9265 9333 or via council@cityofsydney.nsw.gov.au.

Information regarding City Access Cards is available on the City's website: https://www.cityofsydney.nsw.gov.au/facility-bookings-outdoor-events/apply-for-access-card

Entry for City Access Card Holders applies as follows:

Swim Only Entry: entry includes the use of the swimming pools for recreational and lap swimming and of the sauna and steam room (available at Ian Thorpe Aquatic Centre only), and use of change facilities and showers. This entry excludes use of the fitness facilities, sports hall, aquatic and fitness programming.

Gym and Swim Entry: entry includes use of the fitness facilities and swimming pools for recreational and lap swimming only, sauna and steam room, and use of change facilities and showers. This entry excludes use of the sports hall, fitness and aquatic programming.

Fitness and Aqua Class Entry: entry includes access to one (1) group fitness class and use of the fitness facilities or one (1) aquarobics class and use of the swimming pools for recreational and lap swimming, and use of change facilities and showers. This excludes the use of the sports hall, and additional fitness and aquatic programming (excluding the class itself).

Multi Visit Swim Pass (10 visit): entry includes the use of the swimming pools for recreational and lap swimming only, and use of change facilities and showers. This entry excludes use of the fitness facilities, sports hall, aquatic and fitness programming. There is no expiry date on this pass, unlike other passes.

Swimming Lesson: entry includes one (1) swimming lesson and use of the swimming pools for recreational and lap swimming, and use of change facilities and showers. This entry excludes use of the fitness facilities, sports hall, fitness programming, additional aquatic programming (excluding the lesson itself).

City of Sydney Aquatic Club: entry to active and registered club members on monthly race night only. Entry includes the use of the swimming pools for participation in club races, change facilities and showers. This entry excludes the use of the fitness facilities, sauna and steam room, sports hall, aquatic and fitness programming and swimming pools for the purpose of recreational and lap swimming (excluding club activities).

Memberships

There are no refunds of membership fees for change of mind or circumstances, excluding the standard cooling off period. Memberships or their remaining value are not transferable.

A non-negotiable period of 14 days' notice is required for cancellations and suspensions.

Where a closure of a centre, or part of its facilities affects the pass owner's ability to use the facilities for a period of more than 14 days, the expiration date for any valid pass will be extended by the duration of the closure.

The three standalone outdoor pools are:

- Andrew (Boy) Charlton Pool
- Prince Alfred Park Pool
- Victoria Park Pool

Fitness Passport

This membership model is not accepted at City of Sydney's six aquatic and leisure centres.

360 Go (Multi Visit Swim Passes - 20 Visits)

This type of membership includes access to the swimming pools for recreational and lap swimming only, and access to change facilities and showers. It excludes the use of fitness facilities, sauna and steam room, sports hall, aquatic and fitness programming.

Indoor and outdoor options are available:

Indoor: swim-only multi-visit pass, with access to all six (6) centres, including Gunyama Park Aquatic and Recreation Centre.

Outdoor: swim-only multi-visit pass, with access to the 3 standalone outdoor pools, excludes Gunyama Park Aquatic and Recreation Centre.

This pass expires three (3) years from the date of purchase. The pass is non-refundable, however, it is transferable

360 Learn To Swim Family Membership

This membership includes two (2) adult participants with access to the fitness facilities and swimming pools for recreational and lap swimming only. This membership also includes 2 children with access to 48 weeks of group swimming lessons each year, as part of the Water Safety Program - Learn to Swim. It excludes squads, clinics, holiday programs and all other pay per use aquatic-based programming.

Aquatics programming is only applicable for the children in each family unit, and is limited to one swimming lesson per week, for each child. The membership provides unlimited recreational and lap swimming outside of lesson times for the family unit.

Classes are charged by direct debit or up-front payment options only.

Suspensions, refunds or credits do not apply to Learn to Swim enrolments as part of a family membership.

Please contact one of the City's aquatic and leisure centres for more information.

360 Swim Only Membership

Pro: membership includes unlimited access to the six (6) City of Sydney pools for recreational and lap swimming only, and access to change facilities and showers. Membership includes use of the steam and sauna room at lan Thorpe Aguatic Centre.

Active: membership includes unlimited access to the three (3) City of Sydney standalone outdoor aquatic and leisure centres for recreational and lap swimming only, and access to change facilities and showers.

This membership excludes Gunyama Park Aquatic and Recreation Centre.

360 Active Membership

This membership includes unlimited access to all three (3) City of Sydney standalone outdoor aquatic and leisure centres, as well as access to change facilities, showers, and fitness facilities (available at Victoria Park Pool only), during general operating times.

This membership excludes Gunyama Park Aquatic and Recreation Centre.

This membership Includes access to all dry and aquatic programs and services, except for learn to swim, squads, personal training, creche and allied health services such as massage and physiotherapy, and other pay per use programs as defined by the City and its operator, which attract additional costs.

Membership options include:

Standard Membership, Flexi Term: Includes no lock in contract term.

12 Plus + Membership: Includes a 12-month contract term that is charged at a discounted rate of the Standard Flexi Term Membership

Please contact one of the City's three (3) standalone outdoor aquatic and leisure centres for more information.

360 Pro Membership

This membership includes unlimited access to all six (6) City of Sydney aquatic and leisure centres, as well as access to change facilities and showers, and the health and fitness facilities during general operating times.

This membership includes access to all dry and aquatic programs and services except for Learn to Swim, squads, personal training, creche and allied health services such as massage and physiotherapy. It also excludes access to other pay per use programs as defined by the City and its operator, which attract additional costs.

This membership does include access to lockers, at no additional charge.

Membership options include:

Standard Membership, Flexi Term: includes no lock in contract term.

12 Plus + Membership: includes a 12-month contract term that is charged at a discounted rate of the Standard Flexi Term Membership.

Fitness Programs

Teen Gym: the program includes one (1) structured gym floor class under supervision for a set period, and use of change facilities and showers. The program excludes use of the fitness facilities, sauna and steam room, sports hall, aquatic programming and additional fitness programming (apart from the class itself).

Personal Training: the program includes pay as you go 30 or 60 minute sessions, as a single purchase program or multi-pack options. Individual ongoing weekly Personal Training Plans can also be developed and charged via direct debit.

Aquarobics Classes

Aquarobics classes: entry includes one (1) aquarobics class and use of the swimming pools, change facilities and showers.

Aquarobics concessions: available under all valid concessions. Entry includes one (1) aquarobics class and use of the swimming pools, change facilities and showers.

Aquarobics multi (10 visit): entry includes ten (10) aquarobics classes and use of the swimming pools, change facilities and showers.

Aquarobics classes exclude the use of the fitness facilities, sauna and steam room, sports hall, additional aquatic programming (apart from the aquarobics classes themselves) and fitness programming.

There are no refunds for change of mind or circumstances, and any remaining value is non-refundable, but is transferable.

Where a closure of a centre, or part of its facilities, affects the pass owner's ability to use the facilities for a period of more than 14 days, the expiration date for any valid pass will be extended by the duration of the closure.

Hydrotherapy (Aquatic Therapy) Classes

The type of entry includes access to one (1) aquarobics class and use of the swimming pools for recreational and lap swimming only, change facilities and showers. It excludes the use of the fitness facilities, fitness programming, sports hall, sauna and steam room and additional aquatic programming (apart from the lesson itself).

Hydrotherapy (Aquatic Therapy) classes are available at indoor aquatic and leisure centres only.

Swimming and Water Safety - Learn to Swim

This program applies to adults and children booked into the 48-week Swimming and Water Safety Program - Learn to Swim Classes. Adults do not have access to the Learn to Swim Program as part of the 360 Family Membership.

The program includes one (1) group swimming lesson per week and unlimited swimming outside of lesson times for the enrolled child or adult and includes free entry for two supervising adults when accompanying a child.

This program excludes squads, clinics, holiday programs and other pay per use aquatic-based programs as defined by the City and its operators.

Classes are charged by direct debit or up-front payment options only.

Private lessons are also available and are charged by direct debit or up-front payment options only.

Private lessons:

individual: 1 x 30-minute class

double private: 2 children in 1 x 30-minute class

Exercise Physiology Services

Exercise Physiology provides patrons with information and advice about exercise to help them manage and prevent injuries and chronic conditions.

Exercise Physiology services can include the use of the swimming pools and fitness facilities whilst under the guidance of the exercise physiologist. For personal access to these facilities at other times a membership or entry fee is required.

Department of Veterans Affairs

Gold or White Card covers Exercise Physiology treatment that is clinically necessary

- For all conditions, if the patient holds a Veteran Gold Card
- For specific, accepted conditions only, if the patient hold a Veteran White Card

Appointment options include one-on-one Individual session of initial and subsequent consultations for sessions of 30 minutes or group session for two or more participants up to a maximum of twelve.

For more information, refer to:

https://www.dva.gov.au/health-and-treatment/veteran-healthcare-cards for terms and conditions

Workcover

A service provided to an injured worker on a one-to-one basis for a maximum one-hour (1) duration session. The participant must be referred by medical practitioner.

City Leisure Services

National Disability Insurance Scheme (NDIS)

NDIS - Exercise physiologist: a one-hour (1) duration individualised session with NDIS clients to develop programs to improve their physical wellbeing.

NDIS - Personal training: a one-hour (1) duration supervised session to implement programs developed by a doctor or exercise physiologist. Participants can be self-managed, or plan managed.

Exercise Physiologist - Private Session via Care Plans

An initial one-hour (1) duration exercise physiology session with follow up sessions of a duration determined by the client's needs/goals are often provided to a person who has a chronic condition and complex care needs. These sessions are usually provided under the Chronic Disease Management (CDM) Plans and Team Care Arrangements, also referred to as "care plans". These plans were previously known as Enhanced Primary Care (EPC) plans, a term which is now obsolete.

Exercise Physiologist - Private Session via Private Health Insurance

Private sessions are also available to clients who are seeking an exercise physiologist of their own accord for treatment of existing injuries, and not through a care plan. Patrons are advised and can be subsidised through private health insurance providers. Patrons in this situation are encouraged to contact their health cover provider for more information relating to their access to exercise physiology as part of their cover.

Chronic Disease GP Management Plans and Team Care Arrangements Program

This program replaces the Enhanced Primary Care (EPC) Program. The Chronic Disease Management (CDM) Plans and Team Care Arrangements allow for access to Medicare-subsidised services provided by allied health professionals, as referred by a general practitioner for the treatment of chronic or terminal conditions. A referral is required.

Patrons of this program can receive up to 5 individual one-hour sessions under the supervision of an exercise physiologist each calendar year. Patients with type 2 diabetes can also access additional group services for exercise physiology.

For more information regarding Chronic Disease Management (CDM) Plans and Team Care Arrangements see <u>Chronic Disease Management Patient Information</u>.

Facilities

Creche

Child minding provided within the centre to children of the parent / guardian using the aquatic and leisure centre. This facility is available at Gunyama Park Aquatic and Recreation Centre only, for children 8 weeks to 5 years old. The parent or guardian must remain onsite at the centre whilst the children are in care.

This service is not to be confused with childcare or early education and the associated educational and developmental outcomes that would be expected from this level of specialised care.

Meeting rooms

- Andrew (Boy) Charlton Pool Charlton Room capacity 88, chairs and table, AV
- Cook + Philip Park Pool Group Fitness Training Room capacity 80, chairs and table, AV
- Ian Thorpe Aquatic Centre small meeting room, capacity 6, chairs and table, no AV
- Gunyama Park Aquatic and Recreation Centre studio 1, capacity 20, chairs and tables, AV
- Gunyama Park Aquatic and Recreation Centre studio 2 and 3, capacity 60, chairs and tables,
 AV
- Gunyama Park Aquatic and Recreation Centre meeting room 1, capacity 8, chairs and table, AV
- Gunyama Park Aquatic and Recreation Centre meeting room 2, capacity 6 chairs and table,
 AV

City of Sydney Community Tennis Courts

The City of Sydney manages a number of community tennis facilities across the City of Sydney local government area, providing for the recreation needs of our communities, and contributing to their quality of life.

These six (6) community tennis facilities provide access to 17 full-size tennis courts and to four (4) permanent mini courts at Rosebery, which are suitable for pickleball or junior tennis.

Facility Name	Suburb
Alexandria Park Tennis Courts	Alexandria
Beaconsfield Park Tennis Courts	Beaconsfield
Prince Alfred Park Tennis Courts	Surry Hills
Rushcutters Bay Park Tennis Courts	Rushcutters Bay
St James Park Tennis Courts	Glebe
Turruwul Park Tennis Courts	Rosebery

Hours of Operation

Day: 7am - 5pm Monday to Friday

Evening: 5pm - 10 pm Monday to Friday

Weekend: 7am - 10 pm Saturday and Sunday

Customers

Adult: any person sixteen (16) years and over who does not qualify for any of the concession categories, as outlined below.

Concession: children under 16, full time students, holders of Commonwealth health care cards, pensioner concession cards, seniors health cards, ImmiCards, ex-carer allowance (child) health care cards, foster child health care cards, low-income health care cards, NSW half-fare entitlement card for job seekers, Department of Veterans Affairs concession cards, or people with proof of an approved Commonwealth concession card.

This category excludes seniors card holders. Verification of concession status may be required.

Tennis Access Card Holders

Tennis Access Card holders must be residents of the City of Sydney local government area. Card holders receive subsidised access to the City of Sydney's tennis centres.

Information regarding Access Cards is available on the City's website: https://www.cityofsydney.nsw.gov.au/facility-bookings-outdoor-events/apply-for-access-card

Or you can contact the City of Sydney for details on eligibility, and how to apply:

Phone: (02) 9265 9333

Email: council@cityofsydney.nsw.gov.au

- Tennis Access Card bookings are limited to 2 people per court, per Tennis Access Card
- One of the participants must be a holder of a Tennis Access Card.
- The Tennis Access Card will be checked prior to gaining access to the courts.



Figure 1. St James Park Tennis Courts, Glebe - Photo by Katherine Griffiths / City of Sydney

Perry Park Recreation Centre

The Perry Park Recreation Centre in Alexandria consists of 4 indoor multipurpose courts for sports such as netball, volleyball, futsal, badminton, basketball and multi-sports.

Customers

Concession: children under 16, full-time students, holders of Commonwealth health care cards, pensioner concession cards, seniors health cards, ImmiCards, ex-carer allowance (child) health care cards, foster child health care cards, low income health care cards, NSW half-fare entitlement card for job seekers, Department of Veterans Affairs concession cards, or people with proof of an approved Commonwealth concession card.

The concession card holder must be present for the booking. There is a maximum of 1 booking per concession card holder. The concession card will be checked to gain entry to the court.

Schools: available for school sport and City operated schools' programs tailored to school requirements. The booking includes equipment, the use of change facilities and showers and staff provision for City operated programs.

Access

Casual entry: indoor courts available for casual basketball use for a minimum of 30 minutes, during non-booked court times. Entry includes the use of change facilities and showers.

Casual court hire: available for one off or irregular booking of indoor courts for individual or group use, full and half court hire per hour for futsal, netball, volleyball, badminton, basketball and multisports. Hire includes the use of change facilities and showers.

Regular booking: any sporting group or organisation that hires court spaces on a weekly basis (minimum ten (10) consecutive weeks).

City Access Card Holders

City Access Card (student): full-time students aged 18 and under. Proof of enrolment may be required.

This applies to casual entry only.

Programs

City run program: sports programs run by the City targeted at adults, children and concession groups. Access includes use of change facilities and showers.

Sports competitions: City operated sports competitions for senior and junior teams – futsal, netball, volleyball and multisport. Access includes use of change facilities and showers.

Senior: adults eighteen (18) years and over.

Junior: children under eighteen (18) years of age.

Services

Event hire: the centre is available for sporting functions / events with more than 100 attendees per court and/or displaces City run programs and bookings. The hire includes the use of change facilities and showers. Bookings are for a minimum of 2 indoor courts, for a minimum of 5 hours. Additional fees apply for cleaning, advertising, staff provision, equipment hire, spectator seating relocation, showcourt seating set-up / pack-down, bump in / bump out and cancellations. Please contact the centre for more information.

Spectator seating relocation: set-up / pack-down of two-tiered spectator seating for events or international futsal court configuration, with an applicable fee. Up to 106 people per court can be seated. The booking must allow for set-up / pack-down in booked hours.

Please contact the centre for more information.

Showcourt seating: set-up / pack-down of showcourt seating, with an applicable fee. Up to 336 people can be seated. The booking must allow for set-up / pack-down in booked hours.

Please contact the centre for more information.

Equipment hire: for casual use, includes balls, badminton racquets, shuttlecocks and netball bibs for a minimum of 30 minutes.

Kiosk / merchandise sales: sale of packaged food and sport drinks or sports equipment (e.g.: shin guards, sports tape) at the centre kiosk.

City Leisure Services



Figure 2. Indoor play at Perry Park Recreation Centre, Alexandria – Photo by Katherine Griffiths / City of Sydney

City of Sydney Synthetic Sporting Fields

The City provides a number of synthetic sporting fields. These all-weather fields help increase the capacity of our sports fields to meet the growing needs of our communities.

Gunyama Park Aquatic and Recreation Centre, Zetland

Fields: may be hired in full field configuration or half field configuration. Half field bookings will be charged at 50% of full field rates.

Peak and off peak time:

- Off peak hire time up to 4pm, Monday to Friday
- Peak hire time from 4pm on weekdays and all day on weekends

Sports lighting: This facility is payable by each booking, both half field and full field.

Field access: for periods where there are no field bookings, the field will be available for informal use. However, fields cannot be used for personal training with equipment.

Getiela (Alexandria Park)

This field is shared with Alexandria Park Community School. The City has use of the field outside of school hours, weekends, public holidays, and school holidays.

City access hours:

- Monday to Friday (school terms) from 6pm to 10pm
- Weekends & Public Holidays from 8am to 8pm
- Monday to Friday (school holidays) from 8am to 10pm

Fields: may be hired in full field configuration or half field configuration. Half field bookings will be charged at 50% of full field rates.

Sports lighting: this facility is payable by each booking, both half field and full field.

Field access: for periods where there are no field bookings, the field will be available for informal use. However, fields cannot be used for personal training with equipment.

Bookings must be made through Perry Park Recreation Centre.

Customers

Commercial hire: Businesses, corporations, or any otherwise private groups that charge entry or participation fees for use or access to the field, that also compete with local businesses.

Please contact Perry Park Recreation Centre for more information.

Non-commercial hire: Registered not-for-profit or charity groups. The hirer must provide a Certificate of Endorsement as an Income Tax Exempt charitable entity from the Australian Tax Office, or a copy of the entity's constitution (including a not for profit clause).

Schools within the Local Government Area (LGA): Government public schools that are situated within the City of Sydney local government area. Private schools are not included.

School outside the Local Government Area (LGA): Government public schools that are situated outside the City of Sydney local government area.

Access

School holiday hire: any non-commercial organisation that hires field spaces during the school holidays (before 6pm on weekdays).

Please contact Perry Park Recreation Centre for more information.

Seasonal booking: any non-commercial organisation that hires field spaces over the duration of either summer or winter sporting season (minimum 10 consecutive weeks or fortnights).

Programs

City run program: sports programs run by the City targeted at adults, children and concession groups.

School holiday programming: City operated holiday camps and school holiday programs. Includes staff and equipment.

Sports competitions: City operated sports competitions for senior and junior teams – football, rugby, and multisport.

Senior: adults eighteen (18) years and over.

Junior: children under eighteen (18) years of age.

Services

Events: the field is available for sporting functions / events hire that may displace City run programs and bookings. The booking may include the use of change facilities and showers (booked through Alexandria Park Community School).

Each booking is for a minimum of five (5) hours per booking.

Additional fees apply for cleaning, advertising, staff provision, equipment hire, bump in / bump out and cancellations.

Please contact Perry Park Recreation Centre for more information.

